

Underwater calls of the Ross seal (Ommatophoca rossii)

Introduction

The Southern Ocean is largely unaffected by anthropogenic noise. It, therefore, provides the ideal location for long-term underwater recordings. These are obtained from PALAOA (PerenniAL Acoustic Observatory in the Antarctic Ocean) located at Atka Bay, eastern Weddell Sea. Passive acoustic observations are a powerful tool to investigate inconspicuous species e.g. the Ross seal (Ommatophoca rossii).

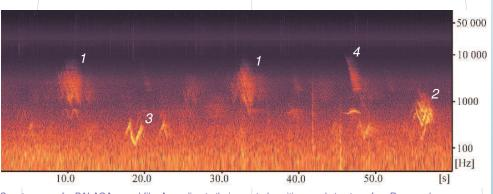


The Ross seal exhibits a typical head-up posture when approached

Although Ross seal sightings are scarce around Atka Bay, their distinct siren-like calls^{5,7} temporarily dominate the underwater soundscape.

Results

- 4 different call types observed:
- 3 distinct siren-like calls (High, Mid, Low) & the Whoosh
- Easily distinguishable by min & max frequency
- Acoustic presence of Ross seals at Atka Bay between December and February
- Distinct diurnal calling pattern with peak calling rates around midnight



Spectrogram of a PALAOA sound-file: According to their spectral positions and structure, four Ross seal call types were identified: High siren call, Mid siren call, Low siren call, & the Whoosh components

Discussion

For the first time, Ross seal underwater vocalizations are characterized in detail.

The results of this study provide the basis for further investigations on geographic variation within Ross seal vocalizations.

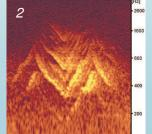
The acoustic presence of Ross seals in Atka Bay between December and February matches recent findings on the migratory behavior of the animals derived from satellite tags3. An increase in calling rate in mid January is probably caused by the arrival of seals⁴, that were pelagic before. The striking drop at the end of January might correspond with the migration of most Ross seals northwards3.

The nocturnal peaks in calling rates have also been found in other Antarctic seal species^{4,6}.

High siren call

Alternating up- (/) & downsweeps (\) Approx. same distribution for start with / & \ Mostly subtypes /\\ (36%), \\\\ (34%), & \\\\ (14%)3.02 oct s⁻¹ (±0.59) Sweep rates: UP.. DOWN....2.12 oct s⁻¹ (±0.41)

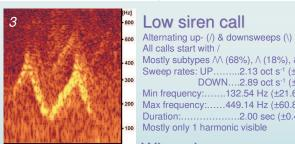
Min frequency:.....592.18 Hz (±145.47) Max frequency:.....7129.38 Hz (±1803.55)3.37 sec (±0.68) 4-10 strong harmonics at relatively constant rate 40% of calls with attached Bowl component




Mid siren call

Alternating up- (/) & downsweeps (\) Almost all calls start with / Mostly subtypes //\ (82%), ///\ (8%), & // (6%) s: UP......2.40 oct s⁻¹ (±0.42) DOWN....2.29 oct s⁻¹ (±1.06) Sweep rates: UP. Min frequency:......168.42 Hz (±35.45) Max frequency:.....2010.38 Hz (±596.62)

.....3.29 sec (±0.42) Duration:... 4-9 strong harmonics at relatively constant rate 98% with distinct edges at upsweeps



Mostly subtypes //\ (68%), /\ (18%), & // (12%) Sweep rates: UP.. s: UP......2.13 oct s⁻¹ (±0.33) DOWN....2.89 oct s⁻¹ (±0.43) Min frequency:.....132.54 Hz (±21.69) Max frequency:.....449.14 Hz (±60.85)




Whoosh

1) Whoosh broadband component (WBC) Diffuse downsweep at relatively constant rate Max frequency:.....10 996.54 Hz (±1305.36) Min frequency:.....1439.26 Hz (±104.70) Duration:.....2.51 sec (±0.30)


2) Whoosh tonal component (WTC) Single tonal sound ascending & descending at the end

Max frequency:....591.50 Hz (±47.31) GAP between WBC & WTC:...883.18 Hz (±91.81)

Call discrimination



frequency range (in Hz) of all four Ross seal call types show their relative spectral position among each other, which led to their initial differentiation



Cluster analysis of min frequency (x-axis) max frequency (y-axis) precisely separates the four call types (here shown in different

Location of PALAOA on the Ekström Ice Shelf, eastern Weddell Sea, Antarctica

PALAOA Eckström Ice Shelf Atka Bay 15 km **Neumayer Base**

The autonomous recording station consists of an array of four hydrophones (300m apart) deployed

Materials & Methods

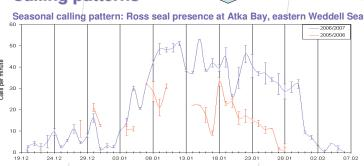
PerenniAL Acoustic Observatory in the Antarctic Ocean (PALAOA):

- located at 70.5°S, 8.2°E on the Ekström Ice Shelf at the eastern Weddell Sea
- in operation since December 2005
- · designed for perennial, autonomous operation
- broad-band (15 Hz 96 kHz), and high resolution (up to 24 bit) recordings
- · real-time data access via satellite
- multiple hydrophones deployed through ice shelf

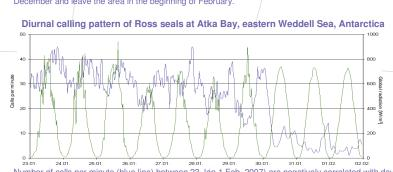
Call measurements:

- visual and aural analysis using Adobe
- 50 samples of each call type characterized
- ~14.000 calls counted for diurnal call rate
- ~3.000 calls counted for seasonal call rate

Calling patterns



Number of calls per minute (y-axis) over the whole period (x-axis) when Ross seals vocalize in the vicinity of PALAOA recordings (red line in 2005/6, blue in 2006/7). The seals arrive in mid ing of Februar



Number of calls per minute (blue line) between 23 Jan-1 Feb, 2007) are negatively correlated with daylight (global radiation in W/m², green line). Diurnal calling peaks occur around midnight (r = -0.18, p < 0.005)

The presentation of this poster at the 17th Biennial Conference on the Biology of Marine Mammals in Cape Town, 2007, would not have been possible without the supportive help of Elke Burkardt (AWI), and the Society for Marine Mammalogy rewarding

PALAOA owes its construction the AWI departments logistics, glaciology, and the shipping company F. Laeisz, Rostock Special thanks to Tracey Rogers for providing expertise and encouraging impulses towards our work on Ross seals.

Anna-Maria Seibert Alfred Wegener Institute for Polar and Marine Research

Anni Seibert@hotmail.com Holger.Klinck@awi.de

www.awi.de/acoustics

through the ice shelf (~170m depth). The ice edge is at a distance of 1-3km

- References
 (3) Bitx A.S., Nordøy E.S. (2007) Ross seal (*Ommatophoca rossii*) annual distribution, diving behaviour, breeding and moulting, off Queen Maud Land, Antarctica. Polar Biology 30(11): 1449-1458.
 (4) Green K., Burton H.R. (1988) Annual and diurnal variations in the underwaler vocalizations of Weddell seals. Polar Biology 8: 161-164.
 (5) Ray G.C. (1981) Ross seal *Ommatophoca rossi* Gray, 1844. *in* Handbook of Marine Mammals, Vol. 2, edited by S.H. Ridgway and R.J. Harrison (Academic, London), pp. 237-260.
 (6) Thomas J.A.). DeMaster D.P. (1982) An acoustic technique for determining diffurnal activities in legionary's and crabeater (*Lobodon carcinophagus*) seal. Canadian Journal of Zoology 60: 2028-2031.
 (7) Watkins W.A., Ray G. C. (1985) In-air and underwater sounds of the Ross seal, *Ommatophoca rossi*. The Journal of the Acoustical Society of America 77(4): 1598-1600.

(2) Ludwig-Maximilians-Universität München, Dept. Biologie II, Großhadernerstr. 2, 82152 Martinsried, Germany

(1) Alfred Wegener Institute for Polar and Marine Research.

Am Handelshafen 12, 27570 Bremerhaven, Germany