Functional Ecology 2004 **18**, 641–647

Growth efficiency and temperature in scallops: a comparative analysis of species adapted to different temperatures

O. HEILMAYER,*† T. BREY and H. O. PÖRTNER

Alfred Wegener Institute for Polar and Marine Research, PO Box 120161, 27515 Bremerhaven, Germany

Summary

1. Data were collected on metabolic activity and growth in pectinid bivalves from published studies. The resulting database comprised three types of data sets: (i) synoptic data (13 populations, 7 species), where both individual growth performance and metabolism are known, (ii) 'metabolism only' data (82 populations, 13 species), and (iii) 'growth only' data (198 populations, 26 species).

2. In pectinid bivalves belonging to different species and living under different environmental conditions metabolic activity (standard metabolic rate, SMRAvg, $Q_{10} = 2.97$) is more closely related to temperature than individual growth (overall growth performance, OGP index P, $Q_{10} = 1.12$).

3. The synthesis of the two corresponding Arrhenius equations shows that the relationship between the SMRAvg-to-OGP ratio and temperature follows the Arrhenius model, too, with $Q_{10} = 2.26$.

4. SMRAvg-to-OGP is an inverse proxy for growth efficiency, hence growth efficiency decreases with rising temperature across a wide range of pectinid populations and species. Thus, there is strong empirical evidence that elevated temperature constrains growth efficiency in scallops and that adaptation does not fully compensate for this effect.

Key-words: Metabolic rates, overall growth performance, Pectinidae, temperature adaptation

Functional Ecology (2004) 18, 641-647

Introduction

Temperature is one of the most significant abiotic factors in marine ecosystems. It affects almost all facets of organismal physiology, from the basic structures of macromolecules to the turnover rates of complex physiological systems. Hence, adaptation to environmental temperature has been recognized for a long time as one of the major challenges in evolutionary adaptation and is thought to be dependent, to a large extent, on the organism's ability to undergo metabolic reorganization on both short-term and evolutionary time-scales (Clarke 1998; Hochachka & Somero 2002; Pörtner 2002a,b). Metabolic rate is a measure of the energy consumed by all vital functions of an individual, including maintenance, growth and production of gametes. The impact of temperature on metabolic

†Author to whom correspondence should be addressed. E-mail: oheilm@gmx.de

*Present address: Florida Atlantic University, Department of Biological Sciences, 777 Glades Road, SC 214, Boca Raton, Florida –33431, USA. energy turnover of ectothermic organisms, their shortterm capability to respond to changing temperature and their long-term evolutionary adaptation to certain temperature regimes have been fairly well documented, although the underlying molecular and biochemical mechanisms remain to be fully elaborated (Clarke & Johnston 1999; Peck & Conway 2000; Pörtner 2002a,c; Heilmayer & Brey 2003). One key question is whether trade-offs are involved in such evolutionary compensation of temperature effects. For example, can we see changes in parameters such as growth efficiency across the natural range of temperature regimes from the polar cold to the tropical warmth?

Experimental, single-species studies of temperature adaptation indicate that growth efficiency (i.e. the quotient of production over assimilation; for review see Bayne & Newell 1983; Griffiths & Griffiths 1987) is negatively correlated with temperature. That is, elevated temperature constrains growth efficiency, and the short-term ability to adjust the individual energy budget to changing temperature is rather limited (e.g. Wieser *et al.* 1988; Present & Conover 1992; Clarke 2003). To identify evolutionary compensation we carried

© 2004 British Ecological Society 642 O. Heilmayer, T. Brey & H. O. Pörtner out a comparison of growth efficiency in taxonomically closely related species and populations across a wide temperature range at various latitudes.

There are, however, too few studies on growth efficiency across the ecological temperature spectrum (polar to tropical) to allow for a coherent analysis. Reliable data (i.e. growth, assimilation, respiration) require a costly and time-consuming input/output analysis for every single species or population. The few published studies focus either on intraspecific comparisons (e.g. Wieser *et al.* 1988; Present & Conover 1992; Beiras, Camacho & Albentosa 1994; Forsythe *et al.* 2002) or on age-related changes in single populations (e.g. Vahl 1981; MacDonald & Thompson 1986; Niu, Nakao & Goshima 1998; Urrutia *et al.* 1999), and do not allow for a general comparison on the species level across a wider temperature spectrum.

We tried to circumvent the missing data problem by constructing a versatile proxy for growth efficiency that can be computed from easy-to-measure parameters. Any comparative macro-scale study is a trade-off between the statistical power of large numbers of data and the introduction of taxon-related statistical noise. We tried to find a compromise by focusing our study on one single family, the Pectinidae, i.e. organisms with very similar body size, body shape, lifestyle and lifehistory features. Nonetheless, our proxy for growth efficiency may be examined from a reductionist's point of view. It does not aim to quantify growth efficiency precisely, but to establish an upper limit to the efficiency of conversion processes. We hope that our approach will encourage a fruitful discussion of evolutionary adaptations of growth efficiencies in the marine realm.

Materials and methods

LITERATURE DATA

The bivalve family Pectinidae consists of approximately 400 known living species. They cover a wide geographical and temperature range - from northern Norway (0-8 °C, e.g. Chlamys islandica) to the tropics (22-28 °C, e.g. Euvola ziczac) and further south to the Southern Ocean (-1.9 to +2 °C; Adamussium colbecki) (Brand 1991). In our data set many species are represented by several populations living separately at different temperatures. The genetic differentiation between populations is still under discussion and apparently contradictory (e.g. Beaumont 1982, 1991; Wilding, Beaumont & Latchford 1997; Wilding, Latchford & Beaumont 1998). Hence, under the assumption that gene flow between populations of a species is low, populations can be treated as separate entities (Garland, Harvey & Ives 1992; Foster & Cameron 1996), i.e. no statistical correction for combining different taxonomic levels is necessary. We obtained three types of data sets: (i) synoptic data (13 populations, 7 species), where both lifetime growth performance and metabolism of one population are known, (ii) 'metab-

© 2004 British Ecological Society, *Functional Ecology*, **18**, 641–647 olism only' data (82 populations, 13 species), and (iii) 'growth only' data (198 populations, 26 species).

GROWTH PERFORMANCE

The three-parameter von Bertalanffy growth model (VBGF) is suitable to describe growth in pectinids as well as in other marine ectotherms.

$$M_t = M_{\infty} (1 - e^{-K(t-t_0)})^b$$
, eqn 1

where M_t is shell mass at time t, M_{∞} is the mean asymptotic mass, K is the Brody growth coefficient (which defines 'speed' of growth), t is the age, t_0 is the theoretical age at which mass equals zero, and b equals the exponent of the exponential size-mass relation. The index of 'overall growth performance' OGP (for review see Brey 2001) is used to compare growth between populations or species. OGP is defined as the maximum growth rate (i.e. the growth rate at the inflexion point of the VBGF) calculated by

$$OGP = \log(KM_{\infty}).$$
 eqn 2

METABOLIC RATE

Respiration rates were used to approximate metabolic activity. Only data sets that met the following requirements were included in our analysis: (i) measurement of unfed, unstressed, inactive animals only (= resting or standard metabolism, as defined by Bayne & Newell 1983; Pörtner & Grieshaber 1993), (ii) temperature is within the natural range experienced by the species, and (iii) experimental animal size covers a sufficient size range of the population to allow a precise estimate of the scaling parameters within that species.

To remove the effect of body mass, the average specific metabolic rate (SMR_{Avg}) of a standard-sized animal was computed according to Luxmoore (1984) by

$$SMR_{Avg} = aDM^{b-0.807}, \qquad eqn 3$$

where *a* and *b* are constants of the corresponding relation between respiration rate and body mass of each population, and 0.807 is the mean pectinid-specific mass exponent calculated from 82 studies of 13 different species (for more details Heilmayer 2003). For 'metabolism only' data sets (no information on growth), DM is the geometric mean dry mass, whereas for synoptic data sets, DM is the dry mass at the inflection point of the VBGF, i.e. the point that OGP refers to.

WATER TEMPERATURE

Water temperature was either taken from the corresponding publication or inferred from the 'World Ocean Database 2001' of the National Oceanographic Data Centre (http://www.nodc. noaa.gov/OC5/WOD01/pr_ wod01.html), if necessary.

STATISTICAL ANALYSIS

Growth efficiency in scallops

The Arrhenius model is likely to describe effects of temperature on whole-animal physiological processes best (Clarke & Johnston 1999); model parameters are estimated by linear regression of the linearized model. Metabolic rate (SMR_{Avg}):

$$\ln(\text{SMR}_{\text{Avg}}) = a_1 + b_1 \times 1/T \iff \text{SMR}_{\text{Avg}} = e^{a_1} e^{b_1 1/T}.$$

Overall growth performance (OGP):

$$\ln(\text{OGP}) = a_2 + b_2 \times 1/T \iff \text{OGP} = e^{a_2} e^{b_2 1/T}$$
. eqn 5

T is the absolute temperature, a_1 and a_2 are the constants, b_1 and b_2 the slopes of the corresponding equations, i.e. Arrhenius activation energies.

The ratio of SMR_{Avg}-to-OGP is interpreted as an inverse proxy for growth efficiency, by reflecting the fraction of metabolic energy channelled into somatic growth. SMR includes the cost of growth on top of baseline metabolic costs. Once baseline costs or costs per unit of growth are high this may occur at the expense of lower growth performance. Regarding the synoptic data (N = 13), population-specific SMR_{Ave}to-OGP ratios were computed directly (data from Heilmayer & Brey 2003) and the relationship of SMR_{Avg}-to-OGP ratio to temperature was modelled by the corresponding Arrhenius equation. Regarding SMR_{Avg} values obtained from 'metabolism only' (N = 82) data and OGP values obtained from 'growth only' data (N = 198) a 'synthetic' model was obtained by mathematically combining equations 4 and 5:

$$\frac{\text{SMR}_{\text{Avg}}}{\text{OGP}} = \frac{e^{a_1} e^{b_1 l/T}}{e^{a_2} e^{b_2 l/T}} = e^{a_1 - a_2} e^{(b_1 - b_2) l/T}.$$
 eqn 6

Results

In scallops, standard metabolic rate (SMR_{Avg}) is significantly related to temperature (Fig. 1):

 $\ln(\text{SMR}_{\text{Avg}}) = 30.119 - 8876.41 \times 1/T,$

 $(N = 82, 13 \text{ species}, r^2 = 0.724, P < 0.001)$. OGP is significantly related to temperature, too. The effect of temperature, however, is not as strong as in SMR_{Avg}, and the relationship is weaker (Fig. 2):

$$\ln(\text{OGP}) = 4.22 - 958.466 \times 1/T$$

 $(N = 198, 25 \text{ species}, r^2 = 0.132, P < 0.001)$. The models are linear across the whole temperature range as indicated by the random distribution of residuals. Regarding the synoptically measured data, the inverse growth efficiency proxy SMR_{Avg}-to-OGP is related to temperature by:

© 2004 British Ecological Society, Functional Ecology. 18,641-647

 $\ln(\text{SMR}_{Avg}/\text{OGP}) = 21.265 - 6630.794 \times 1/T,$

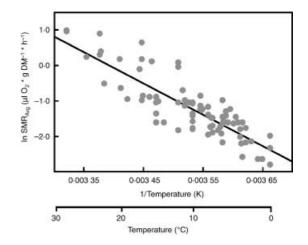


Fig. 1. Metabolic rates (μ l O₂ g⁻¹ h⁻¹) of scallop populations from different latitudes. Data presented are resting or standard rates for species at their normal ambient temperatures. Where seasonal data were available, more than one value is included. Species and references are given in Table A1 in the Appendix. Arrhenius plot, with fitted least-squares regression line: $\ln(\text{SMR}_{\text{Avg}}) = 30.119 - 8876.41 \times 1/T$ (82 measurements, 13 species, $r^2 = 0.725$) (modified after Heilmayer & Brey 2003).

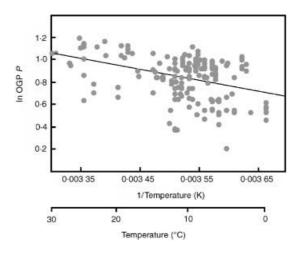


Fig. 2. Fitted Arrhenius model of the relationship between overall growth performance P and temperature for non-Antarctic and the Antarctic scallop: $\ln(OGP P) = 4.22 - 1000$ $958.466 \times 1/T$ (198 studies, 25 species, $r^2 = 0.132$) (Authorities and references are taken from Heilmayer 2003).

 $(N = 13, 7 \text{ species}, r^2 = 0.479, P < 0.001)$. The parameter values of the 'synthetic' model are:

 $\ln(\text{SMR}_{Avg}/\text{OGP}) = 25.899 - 7917.944 \times 1/T.$

Both models show essentially the same positive relationship between SMR_{Avg}-to-OGP and temperature, i.e. a negative relationship between growth efficiency and temperature (Fig. 3), indicating that animals achieve a higher growth performance relative to metabolic rate in the cold. Metabolic rates increase faster with temperature than growth performance, possibly as a consequence of enhanced maintenance cost or cost per unit growth or both. The temperature coefficients

643

644 O. Heilmayer, T. Brey & H. O. Pörtner

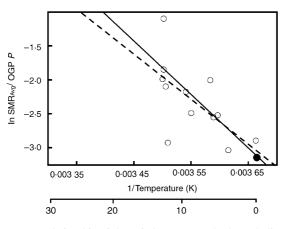


Fig. 3. Relationship of the ratio between standard metabolic rate (SMR_{Avg}) and overall growth performance (OGP) computed from the two appropriate Arrhenius equations according to equation 5. Regression line: $\ln(SMR_{Avg}/OGP) = -25\cdot899 + 7917\cdot944 \times 1/T$. Dashed line indicates the same relation in a synoptic data set where both parameters are known: $\ln(SMR_{Avg}/OGP) = 21\cdot265 - 6630\cdot794 \times 1/T$ (N = 13, 7 species, $r^2 = 0.479$, P < 0.001). \bullet , Adamussium colbecki.

 (Q_{10}) computed from the corresponding Arrhenius models exemplify this difference: within the 0–25 °C temperature range the Q_{10} of scallop metabolic rate is 2.97 (Fig. 1) whereas overall growth performance changes more slowly with temperature ($Q_{10} = 1.12$) (Fig. 2). Arrhenius activation energies are 73.8 kJ mol⁻¹ K⁻¹ for SMR_{Avg} and 7.9 kJ mol⁻¹ K⁻¹ for OGP. The Q_{10} of the SMR_{Avg}-to-OGP-ratio derived from the above regression is 2.26 for the synoptic model and 2.65 for the synthetic model.

Discussion

IS THERE ANY EVIDENCE FOR THERMAL ADAPTATION?

Long-term changes in performance are caused either by acclimation or by adaptation. As the capacity for the thermal acclimation of performance is limited, an evolutionary adjustment is more likely (Bennett & Huey 1990). As indicated by the negative relationship with temperature, growth efficiency is far from being compensated for temperature effects. Our study even indicates a higher thermal sensitivity between species (Q_{10} : 2.65) than observed within individual species (range of Q_{10} : 1.11–1.66, median 1.35; Wieser *et al.* 1988; Present & Conover 1992; Beiras *et al.* 1994; Iguchi & Ikeda 1995; Forsythe *et al.* 2002; Niu *et al.* 2003).

The strong effect of temperature on growth efficiency indicates that growth efficiency is subject to physiological and/or thermodynamic constraints that are strongly coupled to temperature and that apparently cannot be overcome at reasonable costs. Theoretically there would be three ways to overcome these constraints: (i) an increase in assimilation efficiency, (ii) an increase in consumption and (iii) uncoupling of metabolism from temperature. An increase in assimilation efficiency is unlikely, as the underlying physiological and enzymatic processes have been optimized during evolutionary history. Consumption is subject to strong ecological constraints by inter- and intraspecific competition for food. Moreover, optimum foraging theory demonstrates that each animal 'design' has an optimum consumption rate in relation to energy turnover (Wieser & Medgysey 1990; Jobling 1993). Metabolism can be uncoupled from ambient temperature only by complex and energetically expensive strategies such as behavioural avoidance or homeothermy (for review see Willmer, Johnston & Willmer 2002; Pörtner 2004). Both are unlikely to play a large role at all in hypometabolic aquatic ectotherms such as pectinids.

However, the study of species from thermally stable environments (i.e. deep sea, polar waters) is particularly useful for an understanding of the mechanisms of temperature compensation and their evolutionary significance in ectothermic animals. In particular, Antarctic species developed specific adaptations to their thermally stable environment over millions of years (Clarke 1998; Pörtner 2002a). Here more than anywhere else the explanation of a direct rate-limitation by temperature is intuitively appealing. Recent evidence demonstrates that the first line of thermal sensitivity becomes apparent at the highest functional level possible. Aerobic scope (i.e. the functional coordination of oxygen supply mechanisms to cover oxygen demand) limits energy availability and therefore probably growth, too (Guderley 1998; Pörtner 2001, 2002a,b). As shown in various studies (for review see Pörtner 2001; Pörtner et al. 2001; Hochachka & Somero 2002; Pörtner 2002a,b), shortage of organismic aerobic capacity in the cold is compensated for at the cellular level by mitochondrial proliferation and associated molecular and membrane adjustments: (i) low mitochondrial aerobic capacities and H⁺ leakage rates (Johnston et al. 1998; Pörtner, Hardewig & Peck 1999; Hardewig et al. 1999); (ii) changes in the kinetic characteristics of mitochondria and enzymes reflect differences in metabolic regulation and are inevitably involved in adaptation and acclimation to ambient temperature (Torres & Somero 1988; Crockett & Sidell 1990; Somero 1995; Kawall et al. 2002; Sukhotin & Pörtner 2001); (iii) elevated Arrhenius activation energies of mitochondrial proton leakage and of enzymes (i.e. high kinetic barriers to metabolic flux; Pörtner et al. 1999; Hardewig et al. 1999); and (iv) down-regulation of the rate and flexibility of acid-base regulation (Pörtner 2002b). The pattern observed among the pectinids indicates that these metabolic adjustments effect a reduction of baseline metabolic costs in the cold, correspondingly a larger fraction of available energy is allocated to growth and growth efficiency increases.

According to the macro-scale pattern discussed here it appears relevant to consider that temperaturedependent trade-offs may differ between short-term

© 2004 British Ecological Society, *Functional Ecology*, **18**, 641–647 645 Growth efficiency in scallops and long-term adjustments, i.e. cold-acclimated and cold-adapted animals (for review see Pörtner 2001; Pörtner et al. 2001). Recently Pörtner et al. (2001) provided evidence for an inverse relationship between growth performance and standard metabolic rate in one fish species (Gadus morhua), i.e. temperaturespecific growth was lower at higher SMR in Arctic than in temperate populations. Such a difference between stenotherms and eurytherms is not evident from the data available for pectinids, possibly because of insufficient data from cold, unstable climates. Nonetheless, trade-offs between growth performance and metabolic rate apparent in macro-scale comparisons suggest that low SMRs reflect reduced cost of maintenance and support allocation of a larger fraction of metabolic energy to growth (Bayne & Newell 1983; Hawkins et al. 1998; Pörtner 2002c). Thus they support enhanced levels of growth performance and efficiency at lower temperatures.

We must conclude that maximizing individual growth efficiency is not a primary selection criterion in evolution (see also Calow 1983; Present & Conover 1992). Obviously, the actual individual growth efficiency results from complex temperature-dependent tradeoffs within the overall energy budget of the organism. Hence evolutionary development may rather proceed towards an 'optimum' growth efficiency specific for the temperature regime at which the organism lives. The strong empirical relationship between growth efficiency and temperature found in scallops is in line with this idea.

Acknowledgements

This study was supported by the Italian research programme 'Progetto Nazionale Ricerche in Antartide' (PNRA) and the Alfred Wegener Institute for Polar and Marine Research. We also thank two anonymous reviewers for constructive comments that greatly improved the manuscript.

References

- Barber, B.J. & Blake, N.J. (1985) Substrate catabolism related to reproduction in the bay scallop *Argopecten irradians concentricus*, as determined by O/N and R.Q. physiological indices. *Marine Biology* 81, 13–18.
- Bayne, B.L. & Newell, R.C. (1983) *Physiological Energetics of Marine Molluscs. The Mollusca*, Vol. 4. *Physiology, Part 1* (eds A.S.W. Saleuddin & K.M. Wilbur), pp. 407–515. Academic Press, New York.
- Beaumont, A.R. (1982) Geographic variation in allele frequencies at three loci in *Chlamys opercularis* form Norway and the Brittany coast. *Journal of the Marine Biology Association of the U.K.* 62, 243–261.
- Beaumont, A.R. (1991) Allozyme data and scallop stock identification. *Journal du Conseil: Conseil International pour l'Exploration de la Mer* **47**, 333–338.

© 2004 British Ecological Society, *Functional Ecology*, **18**, 641–647

Beiras, R., Camacho, A.P. & Albentosa, M. (1994) Influence of temperature on the physiology of growth in *Ruditapes decussatus* (L.) larvae. *Journal of Shellfish Research* 13, 77–83.

- Bennett, A.F. & Huey, R.B. (1990) Studying the evolution of physiological performance. Oxford Surveys in Evolutionary Biology, Vol. 6 (eds D.J. Futuyma & J. Antonovics), pp. 251– 284. Oxford University Press, Oxford.
- Bernard, F.R. & Noakes, D.J. (1990) Pumping rates, water pressure, and oxygen use in eight species of marine bivalve molluscs from British Columbia. *Canadian Journal of Fisheries and Aquatic Science* 47, 1302–1306.
- Brand, A.R. (1991) Scallop ecology: distributions and behaviour. Scallops: Biology, Ecology and Aquaculture (ed. S.E. Shumway), pp. 517–584. Elsevier, Amsterdam, Oxford, New York, Tokyo.
- Brey, T. (2001) Population Dynamics in Benthic Invertebrates. A Virtual Handbook, Version 01.2. http://www.awibremerhaven.de/ Benthic/Ecosystem/FoodWeb/Handbook/main.html. Alfred Wegener Institute for Polar and Marine Research, Germany.
- Bricelj, V.M., Epp, J. & Malouf, R.E. (1987) Comparative physiology of young and old cohorts of bay scallop *Argopecten irradians irradians* (Lamarck): mortality, growth, and oxygen consumption. *Journal of Experimental Marine Biology and Ecology* **112**, 73–91.
- Calow, P. (1983) Life-cycle Patterns and Evolution. Physiological Energetics of Marine Molluscs. The Mollusca, Vol. 6 Ecology (eds W.D. Russell-Hunter & K.M. Wilbur), pp. 649– 678. Academic Press, New York.
- Clarke, A. (1998) Temperature and energetics: an introduction to cold ocean physiology. *Cold Ocean Physiology* (eds H.O. Pörtner & R. Playle), pp. 3–30. University Press, Cambridge.
- Clarke, A. & Johnston, N.M. (1999) Scaling of metabolic rate with body mass and temperature in teleost fish. *Journal* of Animal Ecology 68, 893–905.
- Clarke, A. (2003) Costs and consequences of evolutionary temperature adaptation. *Trends in Ecology and Evolution* 18, 573–581.
- Crockett, E.L. & Sidell, B.D. (1990) Some pathways of energy metabolism are cold adapted in Antarctic fishes. *Physiological Zoology* 63, 472–488.
- Forsythe, J., Lee, P., Walsh, L. & Clark, T. (2002) The effects of crowding on growth of the European cuttlefish, *Sepia* officinalis Linnaeus, 1758 reared at two temperatures. *Journal of Experimental Marine Biology and Ecology* 269, 173–185.
- Foster, S.A. & Cameron, S.A. (1996) Geographic variation in behaviour: a phylogenetic framework for comparative studies. *Phylogenies and the Comparative Method in Animal Behavior* (ed. E.P. Martins), pp. 138–165. Oxford University Press, Oxford.
- Fuji, A. & Hashizume, M. (1974) Energy budget for a Japanese common scallop, *Patinopecten yessoensis* (Jay), in Mutsu Bay. *Bulletin of the Faculty of Fisheries, Hokkaido* University 25, 7–19.
- Garland, T. Jr, Harvey, R.B. & Ives, A.R. (1992) Procedures for the analysis of comparative data using phylogenetically independent contrasts. *Systematic Biology* **41**, 18–32.
- Grant, J. & Cranford, P.J. (1991) Carbon and nitrogen scope for growth as a function of diet in the sea scallop *Placopecten magellanicus*. *Journal of the Marine Biology Association of the UK* **71**, 437–450.
- Griffiths, C.L. & Griffiths, R.J. (1987) Bivalvia. Animal Energetics (eds J.H. Pandian & F.J. Vernberg), pp. 1–88. Academic Press, New York.
- Guderley, H.E. (1998) Temperature and growth rates as modulators of the metabolic capacities of fish muscle. *Cold Ocean Physiology* (eds H.O. Pörtner & R. Playle), pp. 58– 87. Cambridge University Press, Cambridge.
- Hardewig, I., Van Dijk, P.L.M., Moyes, C.D. & Pörtner, H.O. (1999) Temperature-dependent expression of cytochrome-C oxidase in Antarctic and temperate fish. *American Journal* of *Physiology* 277, R508–R516.

O. Heilmayer, T. Brey & H. O. Pörtner

- Hawkins, A.J.S., Bayne, B.L., Bougrier, S., Heral, M., Iglesias, J.I.P., Navarro, E., Smith, R.F.M. & Urrutia, M.B. (1998) Some general relationships in comparing the feeding physiology of suspension-feeding bivalve molluscs. *Journal of Experimental Marine Biology and Ecology* **219**, 87–103.
- Heilmayer, O. (2003) Environment, adaptation and evolution: scallop ecology across the latitudinal gradient, PhD Thesis, Universität Bremen, Bremen, Germany. http://elib.suub.uni-bremen.de/publications/dissertations/ E-Diss679_heilm.pdf.
- Heilmayer, O., Bremec, C., Brey, T., Lasta, M. & Valero, J. (2001) Why are there no Patagonic scallops (*Zygochlamys patagonica*) of the Rio Plata estuary? *13th International Pectinid Workshop, Coquimbo, Chile* 18–24, 103.
- Heilmayer, O. & Brey, T. (2003) Saving by freezing? Metabolic rates of *Adamussium colbecki* in a latitudinal cline. *Marine Biology* 143, 477–484.
- Heilmayer, O., Brey, T., Chiantore, M., Cattaneo-Vietti, R. & Arntz, W.E. (2003) Age and productivity of the Antarctic scallop (*Adamussium colbecki*) in the Ross Sea. *Journal of Experimental Marine Biology and Ecology* 288, 239–256.
- Heilmayer, O., Brey, T., Storch, D., Mackensen, A. & Arntz, W.E. (2004) Population dynamics and metabolism of *Aequipecten opercularis* (L.) from the western English Channel (Roscoff, France). *Journal of Sea Research* 52, 33– 44.
- Hochachka, P.W. & Somero, G.N. (2002) Biochemical Adaptation: Mechanism and Process in Physiological Evolution. Oxford University Press, Oxford.
- Iguchi, N. & Ikeda, T. (1995) Growth, metabolism and growth efficiency of a euphausiid crustacean *Euphausia pacifica* the southern Japan Sea, as influenced by temperature. *Journal of Plankton Research* 17, 1757–1769.
- Jobling, M. (1993) Bioenergetics: feed intake and energy partitioning. *Fish Ecophysiology* (eds J.C. Rankin & F.B. Jensen), pp. 1–40. Chapman & Hall, London.
- Johnston, I.A., Calvo, J., Guderley, H.E., Fernandez, D. & Palmer, L. (1998) Latitudinal variation in the abundance and oxidative capacities of muscle mitochondria in perciform fishes. *Journal of Experimental Biology* **201**, 1–12.
- Kawall, H.G., Torres, J.J., Sidell, B.D. & Somero, G.N. (2002) Metabolic cold adaptation in Antarctic fishes: evidence from enzymatic activities of brain. *Marine Biology* 140, 279–286.
- Kirby-Smith, W.W. (1972) Growth of the bay scallop: the influence of experimental water currents. *Journal of Experimental Marine Biology and Ecology* 8, 7–18.
- Lu, Y.T., Blake, N.J. & Torres, J.J. (1999) Oxygen consumption and ammonia excretion of larvae and juveniles of the bay scallop, *Argopecten irradians concentricus* (Say). *Journal of Shellfish Research* 18, 419–423.
- Luxmoore, R.A. (1984) A comparison of the respiration rate of some Antarctic isopods with species from lower latitude. *British Antarctic Survey Bulletin* **62**, 53–65.
- MacDonald, B.A. & Thompson, R.J. (1986) Influence of temperature and food availability on the ecological energetics of the giant scallop *Placopecten magellanicus*.
 III. Physiological ecology, the gametogenetic cycle and scope for growth. *Marine Biology* **93**, 37–48.
- Mackay, J. & Shumway, S.E. (1980) Factors affecting oxygen consumption in the scallop *Chlamys deliculata* (Hutton). *Ophelia* 19, 19–26.
- McLusky, D.S. (1973) The effect of temperature on the oxygen consumption and filtration rate *Chlamys (Aequipecten) opercularis* (L.) (Bivalvia). *Ophelia* **10**, 141–154.

© 2004 British Ecological Society, *Functional Ecology*, **18**, 641–647 Niu, C.J., Nakao, S. & Goshima, S. (1998) Energetics of the limpet *Lottia kogamogai* (Gastropoda: Acmaeidae) in an intertidal rocky shore in southern Hokkaido, Japan. *Journal of Experimental Marine Biology and Ecology* 224, 167–181.

- Niu, C.J., Lee, D., Goshima, S. & Nakao, S. (2003) Effects of temperature on food consumption, growth and oxygen consumption of freshwater prawn *Macrobrachium rosenbergii* (de Man 1879) postlarvae. *Aquaculture Research* 34, 501–506.
- Peck, L.S. & Conway, L.Z. (2000) The myth of metabolic cold adaptation: oxygen consumption in stenothermal Antarctic bivalves. *Evolutionary Biology of the Bivalvia* (eds E.M. Harper, J.D. Taylor & J.A. Crame), pp. 441–450. Geological Society London Special Publications, London.
- Pilditch, C.A. & Grant, J. (1999) Effect of temperature fluctuations and food supply on the growth and metabolism of juvenile sea scallops (*Placopecten magellanicus*). *Marine Biology* 134, 235–248.
- Pörtner, H.O. & Grieshaber, M.K. (1993) Critical PO₂(s) in oxyconforming and oxyregulating animals: gas exchange, metabolic rate and the mode of energy production. *The Vertebrate Gas Transport Cascade: Adaptations to Environment and Mode of Life* (ed. J.E.P.W. Bicudo), pp. 330–357. CRC Press Inc., Boca Raton FL.
- Pörtner, H.O., Hardewig, I. & Peck, L.S. (1999) Mitochondrial function and critical temperature in the Antarctic bivalve, *Laternula elliptica*. *Comparative Biochemistry and Physiology A* 124, 179–189.
- Pörtner, H.O. (2001) Climate change and temperaturedependent biogeography: oxygen limitation of thermal tolerance in animals. *Naturwissenschaften* 8, 137–146.
- Pörtner, H.O., Berdal, B., Blust, R., Brix, O., Colosimo, A., De Wachter, B., Giuliani, A., Johansen, T., Fischer, T., Knust, R., Naevdal, G., Nedenes, A., Nyhammer, G., Sartoris, F.J., Serendero, I., Sirabella, P., Thorkildsen, S. & Zakhartsev, M. (2001) Climate induced temperature effects on growth performance, fecundity and recruitment in marine fish: developing a hypothesis for cause and effect relationships in Atlantic cod (*Gadus morhua*) and common eelpout (*Zoarces viviparus*). Continental Shelf Research 21, 1975–1997.
- Pörtner, H.O. (2002a) Climate variations and the physiological basis of temperature dependent biogeography: systemic to molecular hierarchy of thermal tolerance in animals. *Comparative Biochemistry and Physiology A* 132, 739–761.
- Pörtner, H.O. (2002b) Environmental and functional limits to muscular exercise and body size in marine invertebrate athletes. *Comparative Biochemistry and Physiology A* 133, 303–321.
- Pörtner, H.O. (2002c) Physiological basis of temperature dependent biogeography: tradeoffs in muscle design and performance in polar ectotherms. *Journal of Experimental Biology* 205, 2217–2230.
- Pörtner, H.O. (2004) Climate variability and the energetic pathways of evolution: the origin of endothermy in mammals and birds. *Physiological and Biochemical Zoology* in press:.
- Present, T.M.C. & Conover, D.O. (1992) Physiological basis of latitudinal growth differences in *Menidia menidia*: variation in consumption or efficiency? *Functional Ecology* 6, 23–31.
- Schmid, M.K. (1996) Zur verbreitung und respiration ökologisch wichtiger bodentiere in den gewässern um Svalbard (Arktis). *Reports for Polar and Marine Research* 202, 1–92.
- Shafee, M.S. (1982) Seasonal variation in oxygen consumption rates of the black scallop *Chlamys varia* (L.) from Lanvéoc (Bay of Brest). *Oceanologica Acta* 5, 189–197.
- Shumway, S.E. (1990) Scallops: Biology, Ecology and Aquaculture. Elsevier, Amsterdam, Oxford, New York.
- Shumway, S.E., Barter, J. & Stahlnecker, J. (1988) Seasonal changes in oxygen consumption of the giant scallop, *Placopecten magellanicus* (GMELIN). *Journal of Shellfish Research* 7, 77–82.
- Silva Loera, H.A. (1986) Efecto del tamano corporal, tensión de oxígen y temperatura sobre la tasa de consumo de oxígeno

en la escalopa Argopecten circularis *Sowerby (Mollusca: Lamellibranchia)*. MSc Thesis, Instituto Tecnologico y de Estudios Superiores de Monterrey, Mexico (cited in Shumway 1991).

- Somero, G.N. (1995) Proteins and temperature. Annual Review of Physiology 57, 43–68.
- Sukhotin, A.A. & Pörtner, H.O. (2001) Age-dependence of metabolism in mussels *Mytilus edulis* (L.) from the White Sea. *Journal of Experimental Marine Biology and Ecology* 257, 53–72.
- Torres, J.J. & Somero, G.N. (1988) Metabolism, enzymic activities and cold adaptation in Antarctic mesopelagic fishes. *Marine Biology* 98, 169–180.
- Urrutia, M.B., Ibarrola, I., Iglesias, J.I.P. & Navarro, E. (1999) Energetics of growth and reproduction in a high-tidal population of the clam *Ruditapes decussatus* from Urdaibai Estuary (Basque Country, N. Spain). *Journal of Sea Research* **41**, 35–48.
- Vahl, O. (1972) Particle retention and relation between water transport and oxygen uptake in *Chlamys opercularis* (L.) (Bivalvia). *Ophelia* 10, 67–74.
- Vahl, O. (1978) Seasonal changes in oxygen consumption of the Iceland scallop (*Chlamys islandica* (O. F. Müller) from 70° N. *Ophelia* 17, 143–154.
- Vahl, O. (1981) Energy transformation by the Iceland scallop, *Chlamys islandica* (O. F. Müller), from 70° N. I. The agespecific energy budget and net growth efficiency. *Journal* of Experimental Marine Biology and Ecology 53, 281– 296.
- Vahl, O. & Sundet, J.H. (1985) Is sperm really so cheap? Marine Biology of Polar Regions and Effects of Stress on Marine Organisms (eds J.S. Gray & M.E. Christiansen), pp. 281–285. John Wileys and Sons, New York.

- Wieser, W., Forstner, H., Schiemer, F. & Mark, W. (1988) Growth rates and growth efficiencies in larvae and juveniles of *Rutilus rutilus* and of the cybrinid species: effects of temperature and food in the laboratory and in the field. *Canadian Journal of Fisheries and Aquatic Science* 45, 943– 949.
- Wieser, W. & Medgysey, N. (1990) Aerobic maximum for growth in the larvae and juveniles of cyprinid fish, *Rutilus rutilus* (L.): implications for energy budgeting in small poikilotherms. *Functional Ecology* 4, 233–242.
- Wilding, C.S., Beaumont, A.R. & Latchford, J.W. (1997) Mitochondrial DNA variation in the scallop *Pecten maximus* (L.) assessed by a PCR-RFLP method. *Heredity* 79, 178–189.
- Wilding, C.S., Latchford, J.W. & Beaumont, A.R. (1998) An investigation of possible stock structure in *Pecten maximus* (L.) using multivariate morphometrics, allozyme electrophoresis and mitochondrial DNA polymerase chain reactionrestriction fragment length polymorphism. *Journal of Shellfish Research* 17, 131–139.
- Willmer, P., Johnston, I. & Willmer, P.J. (2002) *Environmental Physiology of Animals*. Blackwell Science, Oxford.
- Yang, H., Zhang, T., Wang, P., He, Y. & Zhang, F. (1998a) Effects of temperature on oxygen consumption and ammonia-N excretion of the Southern Bay scallop *Argopecten irradians*. *Acta Oceanologica Sinica* 20, 91–96.
- Yang, H., Zhang, T., Wang, P., He, Y. & Zhang, F. (1998b) Effects of temperature on oxygen consumption and ammonia-N excretion of *Chlamys farreri*. *Chinese Journal* of Oceanology and Limnology 16, 167–172.

Received 24 October 2003; revised 22 March 2004; accepted 1 June 2004

Appendix

Table A1.

Adamussium colbecki	Heilmayer & Brey (2003)
Aequipecten opercularis	Vahl (1972); McLusky (1973); Heilmayer et al. (2004)
Argopecten circularis	Silva Loera (1986)
Argopecten irradians concentricus	Kirby-Smith (1972); Barber & Blake (1985); Yang et al. (1998a);
	Lu, Blake & Torres (1999)
Argopecten irradians irradians	Bricelj, Epp & Malouf (1987)
Chlamys deliculata	Mackay & Shumway (1980)
Chlamys hastate	Bernard & Noakes (1990)
Chlamys farreri	Yang <i>et al.</i> (1998b)
Chlamys islandica	Vahl (1978); Vahl & Sundet (1985); Schmid (1996)
Mimachlamys varia	Shafee (1982)
Mizuhopecten yessoensis	Fuji & Hashizumu (1974)
Placopecten magellanicus	MacDonald & Thompson (1986); Shumway, Barter & Stahlnecker (1988);
1 0	Grant & Cranford (1991); Pilditch & Grant (1999)
Zygochlamys patagonica	Heilmayer et al. (2001)

Table A2.

Aequipecten opercularis	Vahl (1972); McLusky (1973); Heilmayer et al. (2004)
Chlamys islandica	Vahl (1978); Vahl & Sundet (1985)
Mimachlamys varia	Shafee (1982)
Mizuhopecten yessoensis	Fuji & Hashizumu (1974)
Placopecten magellanicus	MacDonald & Thompson (1986); Shumway, Barter & Stahlnecker (1988)
Zygochlamys patagonica	Heilmayer et al. (2001)
Adamussium colbecki	Heilmayer et al. (2003)

© 2004 British Ecological Society, *Functional Ecology*, **18**, 641–647