CO₂ reconstructions and processes during the last 65 Myr

Summer School: Climate Change on Tectonic Time-Scales: Marrying Data and Earth System Models University of Bremen

Peter Köhler

Alfred Wegener Institute for Polar and Marine Research, Bremerhaven peter.koehler@awi.de

22 June 2010

Peter Köhler (AWI Bremerhaven)

CO₂ during last 65 Myr

22/06/2010, Uni HB 1 / 103

Basics on the Carbon Cycle

CO₂ reconstructions

- δ¹¹B
- B/Ca
- Alkenones, $\delta^{13}C_{org}$
- Stomata
- Validation of different approaches
- Greenhouse Effect

3 Pro

Processes

- The Faint young sun Paradox
- CO₂ outgassing
- Weathering
- The Phanerozoic last 545 Myr

Basics on the Carbon Cycle

CO₂ reconstructions

• $\delta^{11}B$

• B/Ca

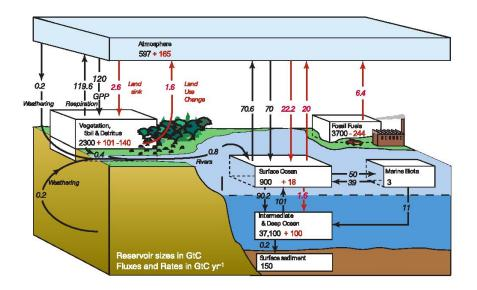
- Alkenones, $\delta^{13}C_{org}$
- Stomata
- Validation of different approaches
- Greenhouse Effect

3) Processes

- The Faint young sun Paradox
- CO₂ outgassing
- Weathering
- The Phanerozoic last 545 Myr

Basics on the Carbon Cycle

C Pools and C fluxes



Peter Köhler (AWI Bremerhaven)

IPCC 2007

CO₂ in Seawater

 CO_2 in seawater reacts with water and dissociates immediately after: $CO_2(aq) + H_2O \rightleftharpoons H_2CO_3 \rightleftharpoons HCO_3^- + H^+ \rightleftharpoons CO_3^{2-} + 2H^+$

Only the part of CO₂, which get dissolved after Henry's Law can exchange with the atmosphere.




Figure 1.1.1: Schematic illustration of the carbonate system in the ocean. CO_2 is exchanged between atmosphere and ocean via equilibration of $CO_2(g)$ and dissolved CO_2 . Dissolved CO_2 is part of the carbonate system in seawater that includes bicarbonate, HCO_3^- , and carbonate ion, CO_3^{2-} .

Zeebe & Wolf-Gladrow 2001

Chemical System in Equilibrium

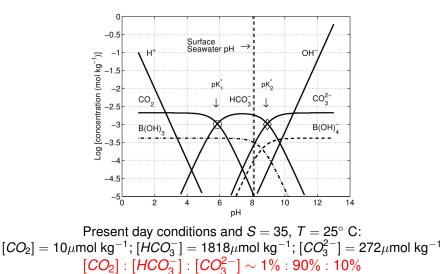
 $\mathrm{CO}_2(\mathrm{aq}) + \mathrm{H}_2\mathrm{O} \rightleftharpoons \mathrm{H}_2\mathrm{CO}_3 \rightleftharpoons \mathrm{HCO}_3^- + \mathrm{H}^+ \rightleftharpoons \mathrm{CO}_3^{2-} + 2\mathrm{H}^+$ [H₂CO₃] is negligible and the equation reduced to

$$\mathrm{CO}_2 + \mathrm{H}_2\mathrm{O} \stackrel{K_1}{\rightleftharpoons} \mathrm{HCO}_3^- + \mathrm{H}^+ \stackrel{K_2}{\rightleftharpoons} \mathrm{CO}_3^{2-} + 2\mathrm{H}^+$$

 $\begin{array}{l} \mbox{Dissolved Inorganic Carbon} & - \mbox{DIC} \\ \mbox{DIC} \equiv \Sigma \mbox{CO}_2 = [\mbox{CO}_2] + [\mbox{HCO}_3^-] + [\mbox{CO}_3^{2-}] \end{array}$

DIC, $\sum CO_2$ also sometimes called PCO₂ Equilibrium constants: $K_1^*, K_2^* = f$ (temperature *T*, salinity *S*, pressure *P*).

Bjerrum Plot



Zeebe & Wolf-Gladrow 2001

Total Alkalinity

Total Alkalinity (TA or ALK) is the excess of proton (H⁺ ion) acceptors over proton donators (with respect to a zero level of protons).

Or even simpler: Proton acceptor: negative charged ion Proton donator: H⁺ or ion/molecule that can spend one H⁺ ion

 $\begin{array}{l} \mbox{Roughly:} \\ \mbox{TA} \sim 1 \times [HCO_3^-] + 2 \times [CO_3^{2-}] \\ \mbox{also called carbonate alkalinity} \end{array}$

Or in detail: $TA = 1 \times [HCO_3^-] + 2 \times [CO_3^{2-}] + [B(OH)_4^-] + [OH^-] - [H^+] + \text{minors}$

Carbonate System

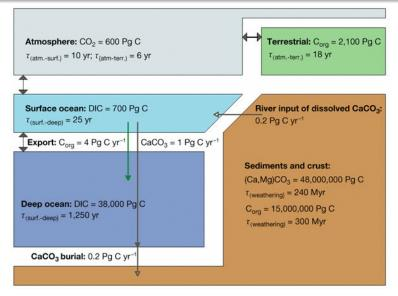
Total Alkalinity and DIC are conservative quantities, meaning, their concentrations are unaffected by changes in *p*H, pressure, temperature, or salinity

 CO_2 , HCO_3^- , or CO_3^{2-} are not conservative!

With two variables (out of DIC, TA, CO_2 , HCO_3^- , CO_3^{2-} , *p*H) together with T, S, P the carbonate system is fully described, the other four quantities can be calculated out of them.

Basics on the Carbon Cycle

C Pools and C fluxes



Sigman and Boyle 2000 N

Peter Köhler (AWI Bremerhaven)

Basics on the Carbon Cycle

CO₂ reconstructions

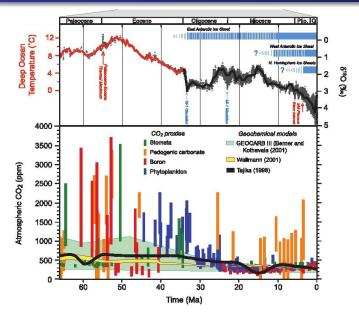
- $\delta^{11}B$
- B/Ca
- Alkenones, $\delta^{13}C_{org}$
- Stomata
- Validation of different approaches
- Greenhouse Effect

3 Processes

- The Faint young sun Paradox
- CO₂ outgassing
- Weathering
- The Phanerozoic last 545 Myr

CO₂ reconstructions

CO₂ Reconstructions, 65,000,000 yr (IPCC 2007)



Basics on the Carbon Cycle

CO₂ reconstructions • δ^{11} B

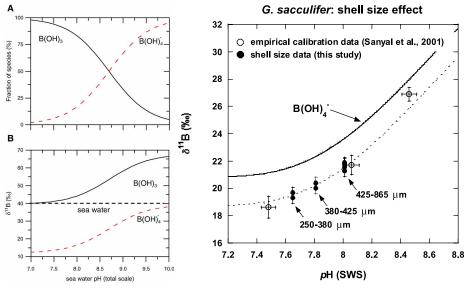
- B/Ca
- Alkenones, $\delta^{13}C_{org}$
- Stomata
- Validation of different approaches
- Greenhouse Effect

3 Processes

- The Faint young sun Paradox
- CO₂ outgassing
- Weathering
- The Phanerozoic last 545 Myr

CO₂ reconstructions

δ^{11} B, *p*H— δ^{11} B, *p*H—B



 $\delta^{11}B$

Yu et al., 2010 EPSL; Hönisch 2004, P

Peter Köhler (AWI Bremerhaven)

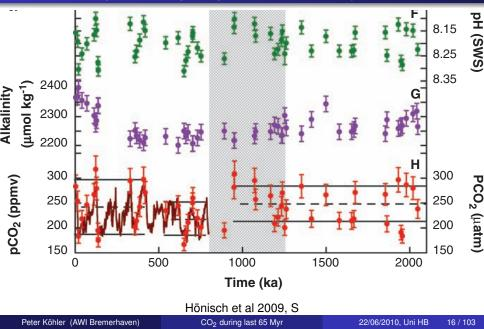
$\delta^{11}B$, boron isotopes

General approach:

- Calculate surface water pH out of δ^{11} B.
- Determine independently another parameter of the carbonate system (CO₂, HCO₃⁻, CO₃²⁻, pH, DIC, alkalinity), mostly alkalinity is estimated.
- Surface water *p*CO₂ can be calcuated out of pH and 2nd parameter.
- Under the assumption that surface water pCO₂ and atmospheric pCO₂ stays (and stayed so in the past) in equilibrium this surface water pCO₂ is a proxy for atmospheric pCO₂.
- Advantage: Based on well understood marine chemistry
- **Disadvantage:** 2nd parameter needed, atm-surf-equilibrium might have changed over time, seems to work only for mono-specific selections

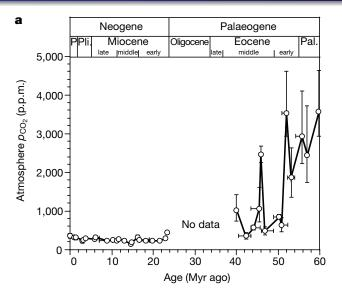
CO₂ reconstructions δ^{11} B

δ^{11} B example I, single species, last 2 Myr



 CO_2 reconstructions $\delta^{11}B_1$

δ^{11} B example II, multi-species, last 60 Myr



Pearson and Palmer 2000 N

Basics on the Carbon Cycle

CO₂ reconstructions

• $\delta^{11}B$

• B/Ca

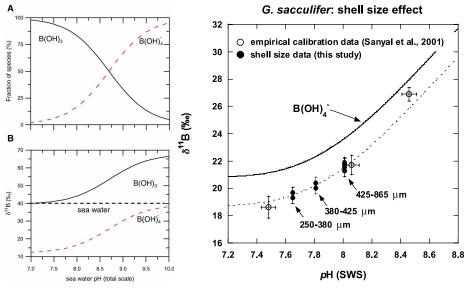
- Alkenones, $\delta^{13}C_{org}$
- Stomata
- Validation of different approaches
- Greenhouse Effect

3) Processes

- The Faint young sun Paradox
- CO₂ outgassing
- Weathering
- The Phanerozoic last 545 Myr

CO₂ reconstructions

δ^{11} B, *p*H— δ^{11} B, *p*H—B



B/Ca

Yu et al., 2010 EPSL; Hönisch 2004, P

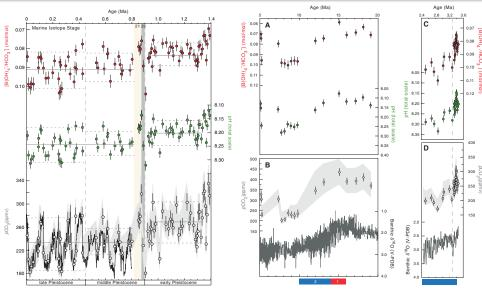
Peter Köhler (AWI Bremerhaven)

General approach:

- Planktic foraminiferal B/Ca ratios = f (seawater borate/bicarbonate ratios [B(OH)4-/HCO3-]) = f(pH).
- similar to the $\delta^{11}B$ approach.
- Advantage: Based on well understood marine chemistry
- **Disadvantage:** 2nd parameter needed, atm-surf-equilibrium might have changed over time.

CO₂ reconstructions B/Ca

B/Ca example I, last 20 Myr



Tripati et al 2009, S

Basics on the Carbon Cycle

CO₂ reconstructions

- $\delta^{11}B$
- B/Ca
- Alkenones, $\delta^{13}C_{org}$
- Stomata
- Validation of different approaches
- Greenhouse Effect

3 Processes

- The Faint young sun Paradox
- CO₂ outgassing
- Weathering
- The Phanerozoic last 545 Myr

Alkenones, or $\delta^{13}C_{org}$

General approach:

Paleoatmospheric CO₂ concentrations can be estimated from the stable carbon isotopic compositions of sedimentary organic molecules known as alkenones. Alkenones are long-chained (C37-C39) unsaturated ethyl and methyl ketones produced by a few species of Haptophyte algae in the modern ocean. Alkenone-based pCO_2 estimates derive from records of the carbon isotopic fractionation that occurred during marine photosynthetic carbon fixation (ϵ_p). Chemostat experiments conducted under nitrate-limited conditions indicate that alkenone-based ϵ_p values ($\epsilon_{p37:2}$) vary as a function of the concentration of aqueous CO₂ (CO_{2 aa}) and specific growth rate. These experiments also provide evidence that cell geometry accounts for differences in ϵ_p among marine microalgae cultured under similar conditions.

Alkenones, $\delta^{13}C_{org}$

• **Disadvantage:** Based on analogue, not on chemistry, atm-surf-equilibrium might have changed over time

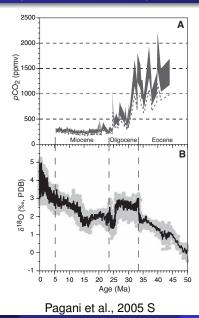
CO₂ reconstructions

Peter Köhler (AWI Bremerhaven)

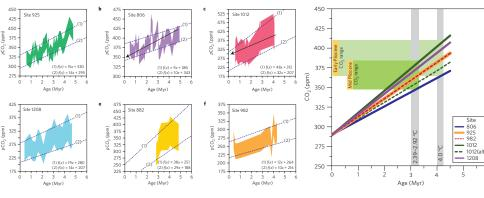
CO₂ reconstructions

Alkenones, $\delta^{13}C_{org}$

Alkenones, example I, last 60 Myr

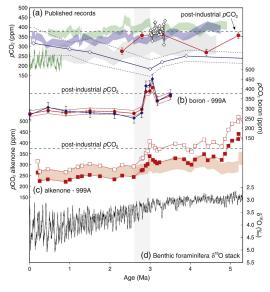


CO₂ reconstructions Alkenones, δ¹³C ore Alkenones, example II, last 6 Myr



Pagani et al., 2010 NG

Alkenones mixed with δ^{11} B, example III, last 5 Myr



Seki et al., 2010 EPSL

Peter Köhler (AWI Bremerhaven)

Basics on the Carbon Cycle

CO₂ reconstructions

- $\delta^{11}B$
- B/Ca
- Alkenones, $\delta^{13}C_{org}$

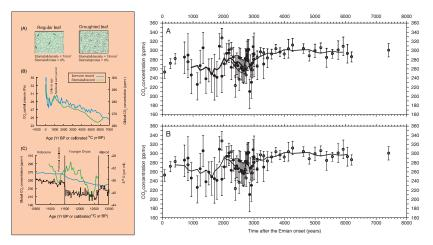
Stomata

- Validation of different approaches
- Greenhouse Effect

3) Processes

- The Faint young sun Paradox
- CO₂ outgassing
- Weathering
- The Phanerozoic last 545 Myr

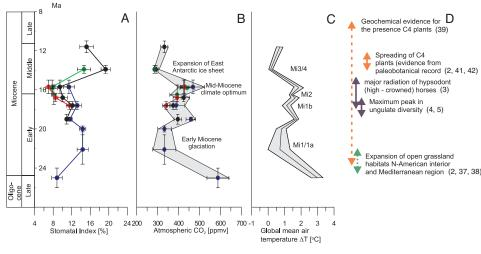
Stomata



Rundgren 2003 GGG, Rundgren 2005 GPC

Stomata

Stomata



Kuerschner 2008 PNAS

Basics on the Carbon Cycle

CO₂ reconstructions

- $\delta^{11}B$
- B/Ca
- Alkenones, $\delta^{13}C_{org}$
- Stomata

Validation of different approaches

Greenhouse Effect

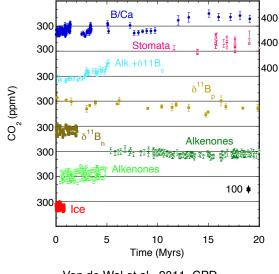
3 Processes

- The Faint young sun Paradox
- CO₂ outgassing
- Weathering
- The Phanerozoic last 545 Myr

CO₂ reconstructions

Validation of different approaches

Compilation of CO₂ proxies over last 20 Myr

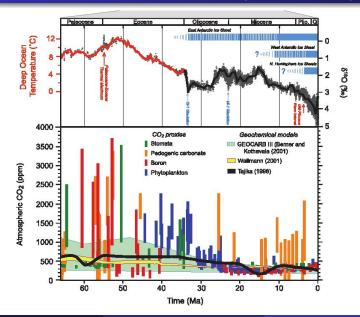


Van de Wal et al., 2011, CPD

CO₂ reconstructions

Validation of different approaches

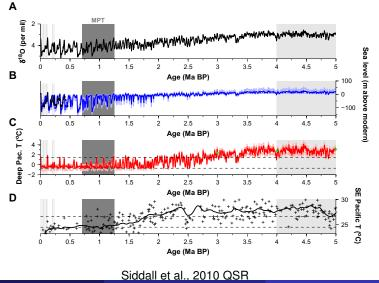
Benthic δ^{18} O: A sea level and deep ocean temperature



CO₂ reconstructions Validation of different approaches

Deconvolve sea level and deep ocean ΔT out of $\delta^{18}O$

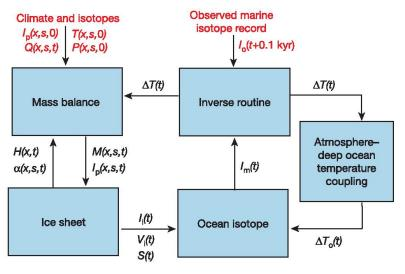
Fraction of sea level and deep ocean ΔT in $\delta^{18}O$ changes over time!



Peter Köhler (AWI Bremerhaven)

CO₂ reconstructions Validation of different approaches

Deconvolve sea level and deep ocean ΔT out of $\delta^{18}O$

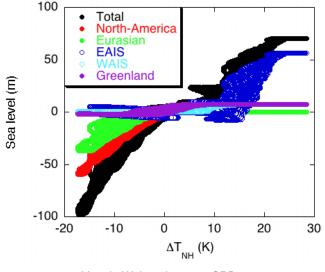


Bintanja et al., 2005 N

CO₂ reconstructions Va

Validation of different approaches

Modelling ice sheets over last 20 Myr out of δ^{18} O

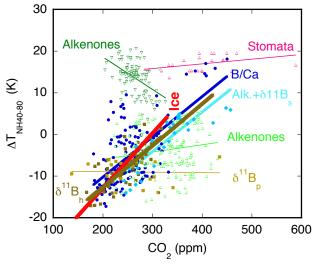


Van de Wal et al., 2011, CPD

CO₂ reconstructions Va

Validation of different approaches

Compare modelled atmospheric ΔT with proxy CO₂

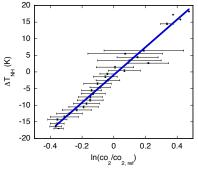


Van de Wal et al., 2011, CPD

CO₂ reconstructions

Validation of different approaches

Develop relationship atmospheric ΔT —CO₂



$$\Delta T_{NH40-80} = C \cdot \ln \frac{\text{CO}_2}{\text{CO}_{2,\text{ref}}}$$
 with $C = \frac{\alpha \beta \gamma S}{1-f}$

 α : ratio $\Delta T_{NH40-80}/\Delta T_{global}$

 β : radiative forcing of CO₂

 γ : enhancement factor for non-CO₂ GHG

S: (Charney) climate sensitivity (fast feedbacks: Planck, water vapour, lapse rate, clouds, sea ice albedo)

f: feedbacks of slow processes (land ice, dust, vegetation)

Van de Wal et al., 2011, CPD

Outline

Basics on the Carbon Cycle

CO₂ reconstructions

- $\delta^{11}B$
- B/Ca
- Alkenones, $\delta^{13}C_{org}$
- Stomata
- Validation of different approaches
- Greenhouse Effect

Processes

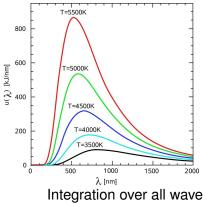
- The Faint young sun Paradox
- CO₂ outgassing
- Weathering
- The Phanerozoic last 545 Myr

Summary

Planck's Law

Planck's Law:
$$I(\nu,T) = \frac{2h\nu^3}{c^2} \frac{1}{e^{\frac{h\nu}{kT}} - 1}$$

Radiation of every black body as function of temperature and wavelength.



 Birth of Quantum Mechanics: Light (photons) have discrete energies

- Plancks Constant $h \sim 6.6 \cdot 10^{-34}$ Js
- $E = h \cdot \nu$. ν : frequency
- Planck's Law brought together 2 approximations (Wien; Rayleigh-Jeans)
- Wien's displacement law: λ_{max} · T = 2.9 · 10⁻³ m K.
- Sun (T = 5500 K): $\lambda_{max} = 527 \text{nm}$ (VIS)

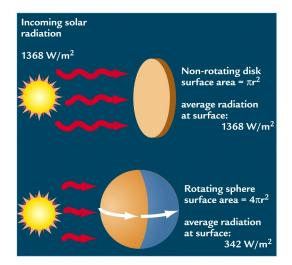
• Earth (
$$T = 255$$
 K): $\lambda_{max} = 11 \mu m$ (IR)

Integration over all wavelength: Energy emission = f(T) \Rightarrow Stefan-Bolzmann-Law: $R = \sigma T^4$

Peter Köhler (AWI Bremerhaven)

CO₂ reconstructions

Radiation at Earth



Ruddiman 2001

Peter Köhler (AWI Bremerhaven)

CO₂ during last 65 Myr

22/06/2010, Uni HB 40 / 103

Black Body Radiation

Stefan-Bolzmann-Law: $R = \sigma T^4$ Stefan-Bolzmann-Constant: $\sigma = 5.6710^{-8} W/(m^2 \cdot K^4)$ Solarconstant: $S = 1367 W/m^2$; average radiation: $S_M = 342 W/m^2$. Albedo: $\alpha = 0.3$

Steady state:
Incoming = Outgoing

$$S(1 - \alpha)\pi r^2 = R4\pi r^2$$

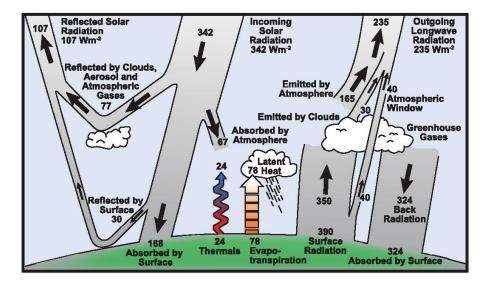
or
 $S_M(1 - \alpha)4\pi r^2 = R4\pi r^2$
 $T_{e,0} = \left(\frac{S(1-\alpha)}{4\sigma}\right)^{(1/4)}$
 $T_{e,0} = 255K(-18^{\circ}C)$

Measured:

Land: $9.84^{\circ}C(1.077 \times 10^{14}m^2)$ [Leemans and Cramer(1991)] 1931–1960 Ocean: $18.1^{\circ}C(3.578 \times 10^{14}m^2)$ [Levitus and Boyer(1994)] Global Mean: 16° C Difference ($\Delta T = 34$ K) has to be explained by radiative forcing CO₂ reconstructions

Greenhouse Effect

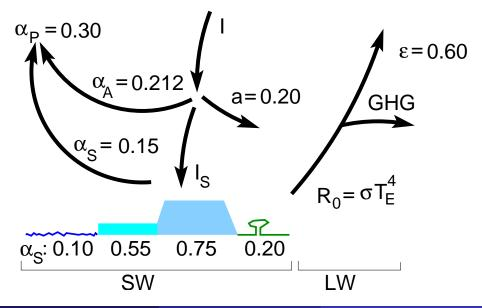
Energy Budget of Atmosphere (IPCC 2007)



CO₂ reconstructions Gre

Greenhouse Effect

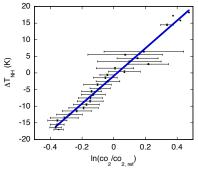
Simplified Energy Budget (Köhler et al., 2010, QSR)



CO₂ reconstructions Greenh

Greenhouse Effect

Develop relationship atmospheric ΔT —CO₂



$$\Delta T_{NH40-80} = C \cdot \ln \frac{\text{CO}_2}{\text{CO}_{2,\text{ref}}}$$
 with $C = \frac{\alpha \beta \gamma S}{1-f}$

 α : ratio $\Delta T_{NH40-80}/\Delta T_{global}$

 β : radiative forcing of CO₂

 γ : enhancement factor for non-CO₂ GHG

S: (Charney) climate sensitivity (fast feedbacks: Planck, water vapour, lapse rate, clouds, sea ice albedo)

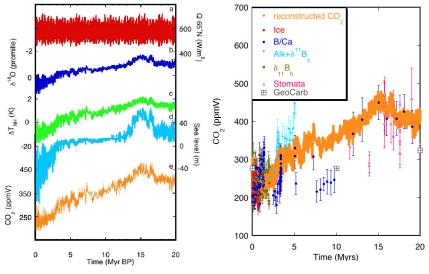
f: feedbacks of slow processes (land ice, dust, vegetation)

Van de Wal et al., 2011, CPD

CO₂ reconstructions Gree

Greenhouse Effect

Model-based CO₂ reconstructed from benthic δ^{18} O



Van de Wal et al., 2011, CPD

Validation Summary

- Calculate sea level, ΔT within one modelling framework leads to self-consistent results.
- Evaluate proxy-based CO₂ with modelling ΔT shows inconsistencies in some of the proxies (stomata, alkenones, multi-species δ¹¹B)
- Regression of ΔT and best proxy-CO₂ can be understood based on theoretical background of radiative forcings
- Reconstructed CO₂ declines from 450 ppmv (20 Myr BP) to 280 ppmv at pre-industrial times.

Van de Wal et al., 2011, CPD

Outline

- Basics on the Carbon Cycle
 - CO₂ reconstructions
 - $\delta^{11}B$

B/Ca

- Alkenones, $\delta^{13}C_{org}$
- Stomata
- Validation of different approaches
- Greenhouse Effect

3

Processes

- The Faint young sun Paradox
- CO₂ outgassing
- Weathering
- The Phanerozoic last 545 Myr

Summary

Outline

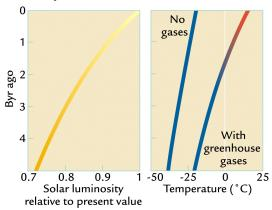
- Basics on the Carbon Cycle
 - CO₂ reconstructions
 - $\delta^{11}B$
 - B/Ca
 - Alkenones, $\delta^{13}C_{org}$
 - Stomata
 - Validation of different approaches
 - Greenhouse Effect
- 3

Processes

- The Faint young sun Paradox
- CO₂ outgassing
- Weathering
- The Phanerozoic last 545 Myr
- Summary

The Faint young sun Paradox I

Solar luminosity increased over earth's history: Early sun was about 30% weaker than today.

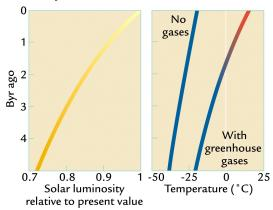


At present-day atmospheric composition, temperature should have been below freezing point of water for most of earth's history

Peter Köhler (AWI Bremerhaven)

The Faint young sun Paradox I

Solar luminosity increased over earth's history: Early sun was about 30% weaker than today.



At present-day atmospheric composition, temperature should have been below freezing point of water for most of earth's history

Peter Köhler (AWI Bremerhaven)

The Faint young sun Paradox II

But:

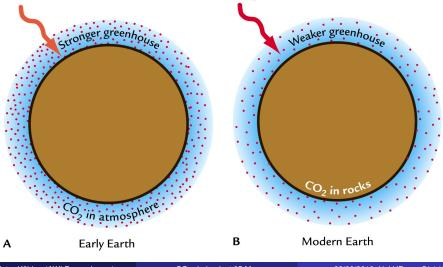
- Geologic evidence for liquid ocean over at least 3.5 billion years: Sediment rocks, microfossils showing presence of life
- Something must have prevented earth from freezing
- But if there is a heating process, it must be less active today
- Earth seems to posess a thermostat

Stronger solar radiation

Greenhouse Effect

The main candidate: A stronger greenhouse effect in early earth

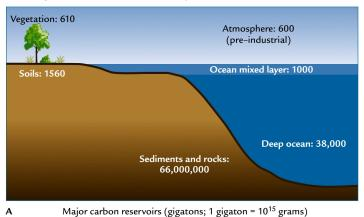
Weaker solar radiation



Peter Köhler (AWI Bremerhaven)

Carbon Pools

This requires more CO_2 in the early atmosphere. Where did it come from? The largest reservoir nowadays is in rocks

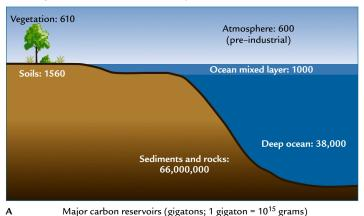


How can CO₂ exchange between atmosphere and rocks?

Peter Köhler (AWI Bremerhaven)

Carbon Pools

This requires more CO_2 in the early atmosphere. Where did it come from? The largest reservoir nowadays is in rocks



How can CO₂ exchange between atmosphere and rocks?

Peter Köhler (AWI Bremerhaven)

Outline

Basics on the Carbon Cycle

CO₂ reconstructions

• $\delta^{11}B$

• B/Ca

- Alkenones, $\delta^{13}C_{org}$
- Stomata
- Validation of different approaches
- Greenhouse Effect

3

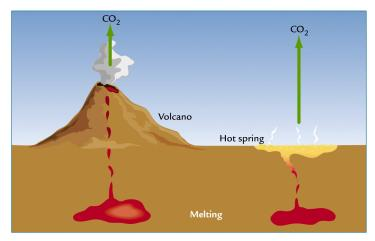
Processes

- The Faint young sun Paradox
- CO₂ outgassing
- Weathering
- The Phanerozoic last 545 Myr

Summary

Rock to Atmosphere Flux: Volcanic Emissions

Volcanoes presently emit ca. 0.15 Pg C a^{-1} , mostly in the form of CO₂ (also some emission of CH₄). This activity might have been stronger.



Rock to Atmosphere Flux: Volcanic Emissions

Residence time of C in A/O/B with respect to volcanic outgassing: $\tau = \frac{41700PgC}{0.15PgC} \approx 278000 yr.$

> Vegetation: 610 Atmosphere: 600 (pre-industrial) Ocean mixed layer: 1000 Soils: 1560 Deep ocean: 38,000 Sediments and rocks: 66.000.000

A Major carbon reservoirs (gigatons; 1 gigaton = 10¹⁵ grams)

Processes CO₂ o

CO₂ outgassing

Rock to Atmosphere Flux: Volcanic Emissions

But:

- Volcanic emissions may be drivers of a changed CO₂ content, but they don't react to changes in climate.
- A thermostat requires some form of feedback.
- Some other process required!

Outline

- Basics on the Carbon Cycle
 - CO₂ reconstructions
 - $\delta^{11}B$

B/Ca

- Alkenones, $\delta^{13}C_{org}$
- Stomata
- Validation of different approaches
- Greenhouse Effect

3

Processes

- The Faint young sun Paradox
- CO₂ outgassing
- Weathering
- The Phanerozoic last 545 Myr

Summary

Atmosphere to Rock Flux: Weathering

The process opposing the long-term build-up of CO₂ through volcanic outgassing is continental weathering.

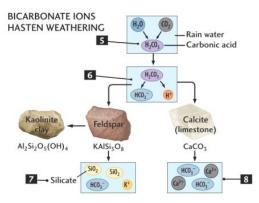
Continental weathering is the chemical transformation of exposed rocks with rainwater and dissolved reactive gases CO_2 and O_2 .



Atmosphere to Rock Flux: Weathering

weathering reactions with carbonic acid in rainwater

Bicarbonate reactions



Processes Weathering

Limestone



Peter Köhler (AWI Bremerhaven)

Limestone (CaCO₃) is easily broken down in the dissolution reaction

Processes

$$H_2O + CO_2 \Rightarrow H_2CO_3$$
(1)
rain + atmosphere \Rightarrow carbonic acid
 $CaCO_3 + H_2CO_3 \Rightarrow Ca^{2+} + 2HCO_3^-$ (2)

Weathering

limestone + carbonic acid \Rightarrow continental weathering

Silicate Minerals

Typical silicate minerals: Olivine, feldspar and quartz



Typical silicate weathering reaction: Na-feldspar is converted to secondary mineral kaolinite

$$H_2O + CO_2 \Rightarrow H_2CO_3 \tag{3}$$

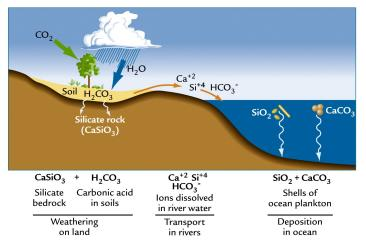
rain + atmosphere \Rightarrow carbonic acid

 $2NaAlSi_{3}O_{8} + 2H_{2}CO_{3} + 9H_{2}O$ $\Rightarrow 2Na^{2+} + 2HCO_{3}^{-} + 4H2SiO_{4} + Al_{2}Si_{2}O_{5}(OH)_{4}$

All C in silicate weathering comes from the atmosphere!

After Weathering

What happens with the dissolved minerals? They are precipitated inorganically or organically.



Carbonate Precipitation

carbonate Precipitation: done by several groups, e.g. coccolithophorids

Weathering

Processes



Organic production of $CaCO_3$ in the ocean: Net reaction formula:

$$Ca^{2+} + 2HCO_3^{-} \Leftrightarrow CaCO_3 + CO_2 + H_2O$$
(4)

Weathering

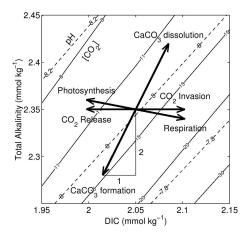
- 1 mol CaCO₃ reduced DIC by 1 mol
- 1 mol CaCO₃ reduced alkalinity by 2 mol

It is not that each mol CaCO₃ produces 1 mol CO₂ as might be suggested from this equation and the illustrations. Most of the CO₂ is immediately transformed into HCO_3^- .

Processes

However, the asynchronous changes in alkalinity and DIC change the carbonate system.

Carbonate Cycle

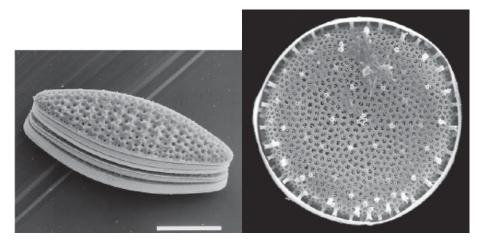


- CO₂ gas exchange: $\Delta(TA) = 0$ $\Rightarrow: CO_2$ uptake reduces pH + increases [CO₂]
- CaCO₃ cycle: $\Delta(ALK) = 2 \times \Delta(DIC)$ $\Rightarrow:$ CaCO₃ production reduces pH + increases [CO₂]
- Org C cycle: $\Delta(ALK) = -1.14 \times \Delta(DIC)$ $\Rightarrow: Org C \text{ production increases pH +}$ decreases [CO₂]

Zeebe & Wolf-Gladrow 2001

Silicate Precipitation

Silicate precipitation: today mostly done by diatoms



The net effect of weathering can be summarized into the basic equation:

igneous rocks + acid volatiles \Rightarrow sedimentary rocks + salty ocean

Silicate weathering and precipitation removes CO₂ from atmosphere!

Carbonate weathering and subsequent precipitation has no net effect on CO₂.

But both weathering processes introduce alkalinity into the ocean. So long-term effects of weathering might exists via chemical reaction of the oceanic sediment.

The net effect of weathering can be summarized into the basic equation:

igneous rocks + acid volatiles \Rightarrow sedimentary rocks + salty ocean

Silicate weathering and precipitation removes CO₂ from atmosphere!

Carbonate weathering and subsequent precipitation has no net effect on CO_2 .

But both weathering processes introduce alkalinity into the ocean. So long-term effects of weathering might exists via chemical reaction of the oceanic sediment.

The net effect of weathering can be summarized into the basic equation:

igneous rocks + acid volatiles \Rightarrow sedimentary rocks + salty ocean

Silicate weathering and precipitation removes CO₂ from atmosphere!

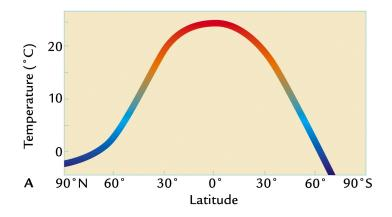
Carbonate weathering and subsequent precipitation has no net effect on CO_2 .

But both weathering processes introduce alkalinity into the ocean. So long-term effects of weathering might exists via chemical reaction of the oceanic sediment. Rate of chemical weathering depends on:

- surface to volume ratio of rock: mechanical weathering increases chemical weathering!
- temperature: reactions proceed faster in warmer climate
- precipitation: water is needed
- acidity of ground water: atmospheric CO₂ and organics have an influence

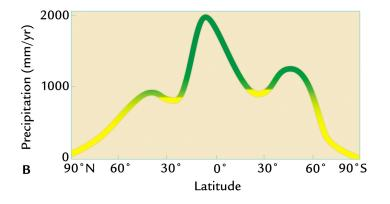
Weathering Feedback

Temperature: higher weathering in warmer regions



Weathering Feedback

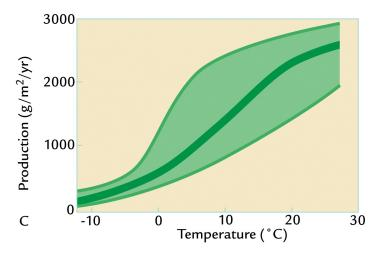
Precipitation: highest weathering in tropics



Weathering Feedback

Plant growth: increases with temperature

Latitude

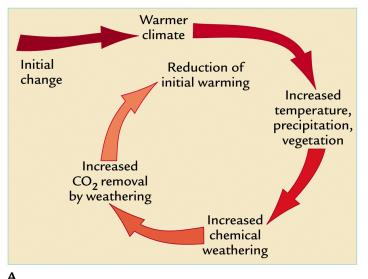


Processes

Weathering

Weathering Feedback

Warmer and wetter climate leads to increased weathering



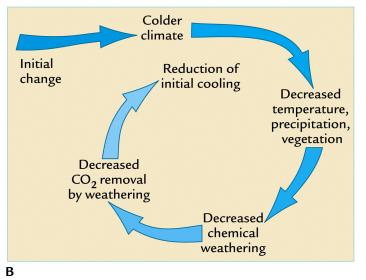
Peter Köhler (AWI Bremerhaven)

Processes

Weathering

Weathering Feedback

Sediment yield is a measure for intensity of weathering

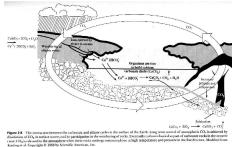


Weathering

Summary Weathering

Over long timescales, greenhouse strength is driven by the balance between

- source of CO₂ from volcanism
- sink of CO₂ from silicate weathering



Important to notice:

- Changes in climate driven e.g. by CO₂ changes from volcanism.
- Negative weathering feedback dampens climate changes.
- But that does not mean that climate does not change at all!

Peter Köhler (AWI Bremerhaven)

CO₂ during last 65 Myr

22/06/2010, Uni HB

76 / 103

Outline

- Basics on the Carbon Cycle
 - CO₂ reconstructions
 - $\delta^{11}B$

B/Ca

- Alkenones, $\delta^{13}C_{org}$
- Stomata
- Validation of different approaches
- Greenhouse Effect

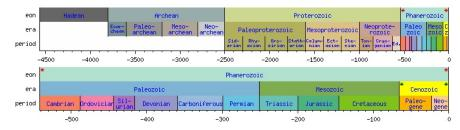
3

Processes

- The Faint young sun Paradox
- CO₂ outgassing
- Weathering
- The Phanerozoic last 545 Myr

Summary

The Phanerozoic I



For earth's early history only weak constraints exist on how stable climate really was:

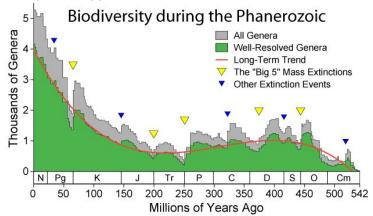
- an ocean was present: 0 °C< T < 100 °C</p>
- life could evolve: T <≈ 40 °C? (degradation of most proteins; however thermophiles exist)

Much more information on climate over the last 545 million years, the Phanerozoic

The Phanerozoic II

This is a time of rapid biological change: Evolution of land plants

Many new species appeared, but also some mass extinctions



The Phanerozoic III

Ice sheets present on land: 430 or 325-240 or 35 Myr BP till now.



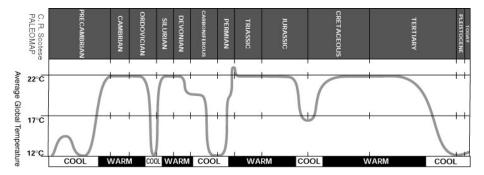
CO₂ during last 65 Myr

The Phanerozoic IV

Warm-loving species (broadleaf plants, crocodiles, etc) present at high latitudes: 430–325 or 240–35 Myr BP (interrupted by somewhat cooler time)



The Phanerozoic V



Phanerozoic CO₂

CO₂ model reconstructions generally agree with proxy data and show some relation to sequence of warm/cold climates

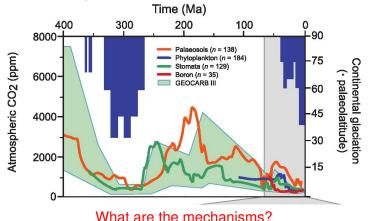
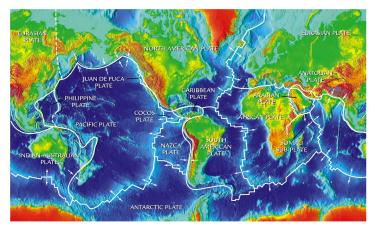
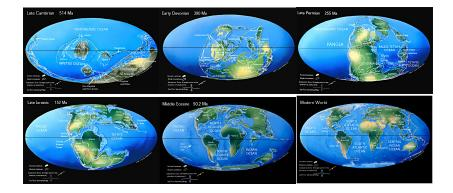


Plate Tectonics



Most explanations focus on role of plate tectonics

Plate Tectonics





How do plate tectonics relate to changes in climate/CO₂? Three basic hypotheses have been put forward:

- polar landmass hypothesis
- spreading-rate hypothesis
- uplift/weathering hypothesis

Polar Landmass Hypothesis

One of the oldest hypotheses: Glaciation occurs when there is a landmass at sufficiently high latitude, so that a continental ice sheet can evolve



Location of the south pole in relation to supercontinent Gondwana

Peter Köhler (AWI Bremerhaven)

CO₂ during last 65 Myr

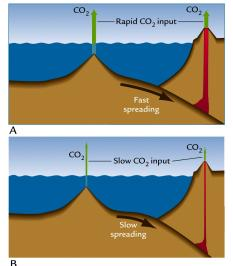
Polar Landmass Hypothesis

TABLE 5-1 Evaluation of the Polar Position Hypothesis of Glaciation

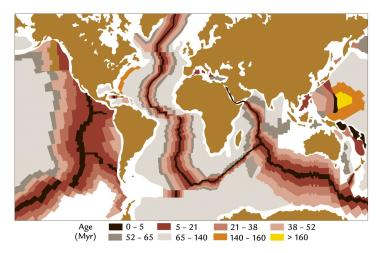
Time (Myr ago)	Ice sheets present?	Continents in polar position?	Hypothesis supported?
430	Yes	Yes	Yes
425-325	No	Yes	No
325-240	Yes	Yes	Yes
240-125	No	No	Yes
125-35	No	Yes	No
35-0	Yes	Yes	Yes

Hypothesis only for some times supported by data

More active plate tectonics leads to higher outgassing of CO₂, driving warmer climate



Peter Köhler (AWI Bremerhaven)



age of seafloor: decrease of spreading over last 100 mya

Weathering acts to dampen, but not to eliminate climate change

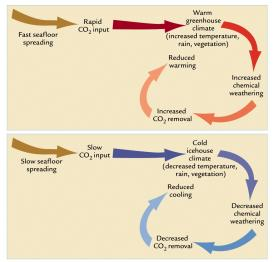


TABLE 5-2 Evaluation of the BLAG Spreading Rate (CO, Input) Hypothesis

Time	Ice sheets	Spreading	Hypothesis
(Myr ago)	present?	rates	supported?
100	No	Fast	Yes (high CO_2)
0	Yes	Slow	Yes (low CO_2)

Hypothesis supported by data

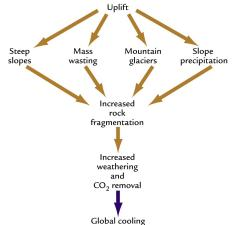
Uplift/Weathering Hypothesis

Collision of continental plates leads to formation of large mountain ranges



Uplift/Weathering Hypothesis

Higher mountains lead to stronger weathering, CO₂ removal and colder climate



Uplift/Weathering Hypothesis

TABLE 5-3 Evaluation of the Uplift Weathering (CO, Removal) Hupothesis

Time (Myr ago)	Ice sheets present?	Continents colliding?	Hypothesis supported?
325-240	Yes	Yes	Yes (low CO ₂)
240-35	No	No	Yes (high CO ₂)
35-0	Yes	Yes	Yes (low CO_2)

Hypothesis supported by data

Tectonics and CO₂

- Both spreading-rate hypothesis and uplift/weathering hypothesis roughly consistent with timing of warm/cold climates
- But both make contrasting inferences about weathering:
 - Spreading-rate hypothesis: weathering is dampening atmospheric CO₂ and climate change which is introduce by volcanic CO₂ outgassing
 - Uplift/weathering hypothesis: CO₂ and climate change introduced by weathering.
- Newest evidence on Weathering and Faint Young Sun Paradox

Stable Cenozoic Weathering???

Vol 465 13 May 2010 doi:10.1038/nature09044

nature

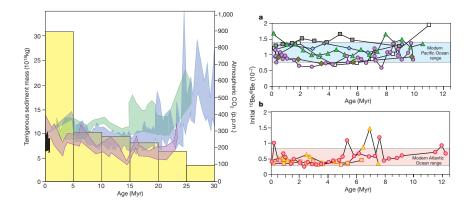
Long-term stability of global erosion rates and weathering during late-Cenozoic cooling

Jane K. Willenbring¹ & Friedhelm von Blanckenburg¹

Willenbring 2010 N

IFTTFRS

Stable Cenozoic Weathering???



Left: Increased sedimenation rate indicate increase in weathering Right: 10Be/9Be ratio as weathering proxy (only 10 Myr!!!) Willenbring 2010 N

No Faint Young Sun Paradox???

nature

Vol 464 | 1 April 2010 | doi:10.1038/nature08955




No climate paradox under the faint early Sun

Minik T. Rosing^{1,2,4}, Dennis K. Bird^{1,4}, Norman H. Sleep⁵ & Christian J. Bjerrum^{1,3}

Rosing 2010 N

No Faint Young Sun Paradox???



Existience of Fe(II-III) oxides (magenite) in banded iron formations is inconsitent with high CO_2 necessary under fain young sun paradox. Their solution: Lower albedo of early Earth sufficient for above freezing point.

Rosing 2010 N

Outline

- Basics on the Carbon Cycle
 - CO₂ reconstructions
 - $\delta^{11}B$

B/Ca

- Alkenones, $\delta^{13}C_{org}$
- Stomata
- Validation of different approaches
- Greenhouse Effect

3) Processes

- The Faint young sun Paradox
- CO₂ outgassing
- Weathering
- The Phanerozoic last 545 Myr

Summary

Summary

Summary

- Pre-ice core CO₂ is estimated from different proxies (δ^{11} B, B/Ca, stomata, δ^{13} C _{ORG}) which rather low resolution and large uncertainties.
- Validation with model-based $\Delta T = f(\delta^{18}O)$ and theory on radiative forcing highlights "good" and "weak" CO₂ proxies.
- Faint Young Sun Paradox can be explained if continental weathering acts as a thermostat, which dampens climate change.
- Silicate weathering extracts CO₂ from the atmosphere and puts it in the ocean sediments.
- Carbonate weathering does not extract CO₂ from the atmosphere.
- From 3 hypothesis (Spreading-rate, Uplift/weathering, Polar Landmass) two are consistent with timing of Earth's cooling.
- New data weakens weathering hypothesis and Faint Young Sun Paradox.

Summary

References I



Hönisch, B. and Hemming, N. G.: Ground-truthing the boron isotope-paleo-pH proxy in planktonic foraminifera shells: partial dissolution and shell size effects, Paleoceanography, 19, PA4010, doi: 10.1029/2004PA001 026, 2004.



Hönisch, B., Hemming, N. G., Archer, D., Siddall, M., and McManus, J. F.: Atmospheric Carbon Dioxide Concentration Across the Mid-Pleistocene Transition, Science, 324, 1551–1554, doi:10.1126/science.1171477, 2009.



Köhler, P., Bintanja, R., Fischer, H., Joos, F., Knutti, R., Lohmann, G., and Masson-Delmotte, V.: What caused Earth's temperature variations during the last 800,000 years? Data-based evidences on radiative forcing and constraints on climate sensitivity, Quaternary Science Reviews, 29, 129–145, doi:10.1016/j.quascirev.2009.09.026, 2010.



Kürschner, W. M., Kvaček, Z., and Dilcher, D. L.: The impact of Miocene atmospheric carbon dioxide fluctuations on climate and the evolution of terrestrial ecosystems, Proceedings of the National Academy of Sciences, 105, 449–453, doi:10.1073/pnas.0708588105, 2008.

Leemans, R. and Cramer, W. P.: The IIASA climate database for land areas on a grid with 0.5^o resolution, vol. RR-91-18 of *Research Reports*, International Institute for Applied Systmes Analysis, Laxenburg, Austria, 1991.



Levitus, S. and Boyer, T.: World Ocean Atlas Volume 4: Temperature, NOAA Atlas NESDIS 4, U.S. Department of Commerce, Washington, D.C., 1994.





Pagani, M., Liu, Z., LaRiviere, J., and Ravelo, A. C.: High Earth-system climate sensitivity determined from Pliocene carbon dioxide concentrations, Nature Geoscience, 3, 27–30, doi:10.1038/ngeo724, 2010.



Pearson, P. N. and Palmer, M. R.: Atmospheric carbon dioxide concentrations over the past 60 million years, Nature, 406, 695–699, 2000.



Rosing, M. T., Bird, D. K., Sleep, N. H., and Bjerrum, C. J.: No climate paradox under the faint early Sun, Nature, 464, 744–747, doi:10.1038/nature08955, 2010.

Peter Köhler (AWI Bremerhaven)

CO₂ during last 65 Myr



Summary

Ruddiman, W. F.: Earth's Climate, past and future, Freeman, 2001.



Rundgren, M. and Beerling, D.: Fossil leaves: effective bioindicators of ancient CO₂ levels?, Geochemistry, Geophysics, Geosystems, 4, 1058, doi: 10.1029/2002GC000 463, 2003.





1

Seki, O., Foster, G. L., Schmidt, D. N., Mackensen, A., Kawamura, K., and Pancost, R. D.: Alkenone and boron-based Pliocene pCO2 records, Earth and Planetary Science Letters, 292, 201 – 211, doi:10.1016/j.epsl.2010.01.037, 2010.



Tripati, A. K., Roberts, C. D., and Eagle, R. A.: Coupling of CO2 and Ice Sheet Stability Over Major Climate Transitions of the Last 20 Million Years, Science, 326, 1394–1397, doi:10.1126/science.1178296, 2009.



van de Wal, R., de Boer, B., Lourens, L., Köhler, P., and Bintanja, R.: Continuous and self-consistent CO₂ and climate records over the past 20 Myrs, Climate of the Past Discussions, 7, 437-461, doi:10.5194/cpd-7-437-2011, 2011.

Willenbring, J. K. and von Blanckenburg, F.: Long-term stability of global erosion rates and weathering during late-Cenozoic cooling, Nature, 465, 211–214, doi:10.1038/nature09044, 2010.



Yu, J., Foster, G. L., Elderfield, H., Broecker, W. S., and Clark, E.: An evaluation of benthic foraminiferal B/Ca and δ^{11} B for deep ocean carbonate ion and pH reconstructions, Earth and Planetary Science Letters, 293, 114 – 120, doi:10.1016/j.epsl.2010.02.029, 2010.