



# Amphipod family distributions around Iceland

Saskia Brix<sup>1</sup>, Anne-Nina Lörz<sup>2</sup>, Anna M. Jażdżewska<sup>3</sup>, Lauren Hughes<sup>4</sup>,
Anne Helene S. Tandberg<sup>19</sup>, Krzysztof Pabis<sup>3</sup>, Bente Stransky<sup>2</sup>,
Traudl Krapp-Schickel<sup>6</sup>, Jean Claude Sorbe<sup>7</sup>, Ed Hendrycks<sup>8</sup>, Wim Vader<sup>5</sup>,
Inmaculada Frutos<sup>2</sup>, Tammy Horton<sup>9</sup>, Krzysztof Jażdżewski<sup>3</sup>, Rachael Peart<sup>10</sup>,
Jan Beermann<sup>12,13</sup>, Charles Oliver Coleman<sup>14</sup>, Lene Buhl-Mortensen<sup>15</sup>,
Laure Corbari<sup>16</sup>, Charlotte Havermans<sup>11,12</sup>, Ramiro Tato<sup>17</sup>, Anali Jimenez Campean<sup>18</sup>

I Senckenberg am Meer, German Centre for Marine Biodiversity Research (DZMB), c/o Biocenter Grindel, CeNak, Zoological Museum Hamburg, Martin-Luther-King-Platz 3, 20146 Hamburg 2 University of Hamburg, Biocenter Grindel, CeNak, Zoological Museum Hamburg, Martin-Luther-King-Platz 3, 20146 Hamburg **3** Laboratory of Polar Biology and Oceanobiology, Department of Invertebrate Zoology and Hydrobiology, Faculty of Biology and Environmental Protection, University of Lodz, 12/16 Banacha st., 90-237 Lodz, Poland 4 Natural History Museum, London, Cromwell Road, South Kensington, United Kingdom 5 Tromsø Museum, University of Tromsø, 9037 Tromsø, Norway 6 Forschungsmuseum A. Koenig, Adenauerallee 160, 53113 Bonn 7 Station Biologique, 2 rue Jolyet, 33120 Arcachon, France 8 Canadian Museum of Nature, Ottawa, Canada 9 National Oceanography Centre, Southampton, United Kingdom 10 Coasts and Oceans, National Institute of Water and Atmospheric Research, 301 Evans Bay Pd, Greta Point, Wellington, 6021, New Zealand 11 Marine Zoology, Bremen Marine Ecology (BreMarE), University of Bremen, PO Box 330440, 28334 Bremen, Germany 12 Alfred Wegener Institute Helmholtz Centre for Polar and Marine Research, Am Handelshafen 12, 27570 Bremerhaven, Germany 13 Helmholtz Institute for Functional Marine Biodiversity, Oldenburg, Germany 14 Museum für Naturkunde, Leibniz-Institut für Evolutions- und Biodiversitätsforschung, Invalidenstraße 43, 10115 Berlin 15 Institute of Marine Research, PB 1870 Nordnes, N-5817 Bergen, Norway 16 Muséum national d'Histoire naturelle, Institut de Systématique, Évolution, Biodiversité ISYEB - UMR 7205 -CNRS, MNHN, UPMC, EPHE, 57 rue Cuvier, CP 26, F-75005, Paris, France 17 Estación de Bioloxía Mariña da Graña. Universidade de Santiago de Compostela, Rúa da Ribeira 1-4. A Graña. CP-15590. Ferrol. Galicia (España) 🖊 Laboratorio de Bentos Marino, Instituto del Mar del Peru, Esquina Gamarra y General Valle, S/N Chucuito, Callao, Peru 19 University Museum of Bergen, PO box 7800, NO 5020 Bergen, Norway

Corresponding author: Saskia Brix (sbrix@senckenberg.de)

Academic editor: J. Svavarsson | Received 31 July 2017 | Accepted 22 November 2017 | Published 23 January 2018

http://zoobank.org/D6762EE5-A42D-417F-9A72-504BE09FA788

Citation: Brix S, Lörz A-N, Jażdżewska AM, Hughes L, Tandberg AHS, Pabis K, Stransky B, Krapp-Schickel T, Sorbe JC, Hendrycks E, Vader W, Frutos I, Horton T, Jażdżewski K, Peart R, Beermann J, Coleman CO, Buhl-Mortensen L, Corbari L, Havermans C, Tato R, Jimenez Campean A (2018) Amphipod family distributions around Iceland. In: Brix S, Lörz A-N, Stransky B, Svavarsson J (Eds) Amphipoda from the IceAGE-project (Icelandic marine Animals: Genetics and Ecology). ZooKeys 731: 1–53. https://doi.org/10.3897/zookeys.731.19854

#### **Abstract**

Amphipod crustaceans were collected at all 55 stations sampled with an epibenthic sledge during two IceAGE expeditions (Icelandic marine Animals: Genetics and Ecology) in 2011 and 2013. In total, 34 amphipod families and three superfamilies were recorded in the samples. Distribution maps are presented for each taxon along with a summary of the regional taxonomy for the group. Statistical analyses based on presence/absence data revealed a pattern of family distributions that correlated with sampling depth. Clustering according to the geographic location of the stations (northernmost North Atlantic Sea and Arctic Ocean) can also be observed. IceAGE data for the Amphilochidae and Oedicerotidae were analysed on species level; in case of the Amphilochidae they were compared to the findings from a previous Icelandic benthic survey, BIOICE (Benthic Invertebrates of Icelandic waters), which also identified a high abundance of amphipod fauna.

#### **Keywords**

Amphipoda, benthos, deep sea, distribution, Greenland-Iceland-Faroe Ridge, subarctic, taxonomy

#### Introduction

The international IceAGE project (Icelandic marine Animals: Genetics and Ecology) focuses on the climatic sensitive region at the northernmost part of the North Atlantic and the Nordic Seas (Greenland, Iceland and Nordic Seas reaching to the North Sea). The study area is characterised by a steep temperature gradient (< -0.9 °C to 14 °C) as well as several shallow (<800 m) submarine ridges which define distinct deep marine basins and host cold-water coral reefs along their slopes (Buhl-Mortensen et al. 2015a, b). Previous studies of benthic invertebrates in the North Atlantic and Nordic Seas including the BIOICE (Benthic Invertebrates of Icelandic waters: 1991-2004) and IceAGE (since 2011: see Brix et al. 2014a) projects have shown that within the abundant peracarid crustacean fauna, more than 50% of the species are new to science (Błażewicz-Paszkowycz et al. 2014). These projects have identified both broadly and narrowly distributed species in the region (e.g., Weisshappel 2000, 2001, Dauvin et al. 2012), where geographically restricted species are distributed to either north or south of Iceland (Svavarsson 1997, Brix and Svavarsson 2010). With cryptic species and species complexes a reoccurring theme for peracarid crustaceans, and particularly for amphipods (Havermans et al. 2013), there can be a significant underestimation of regional biodiversity (Just and Wilson 2004). Previous studies have indicated that integrative taxonomic approaches better allow for robust and transparent species delineation (Sites and Marshall 2004, Dayrat 2005, Leaché et al. 2009, Padial et al. 2010). In order to best capture the diversity, distribution range and dynamic assemblage of the amphipod crustaceans, the first two IceAGE expeditions in 2011 (M85-3) and 2013 (POS456) expanded upon the traditional sampling and preservation methods from previous studies to incorporate molecular approaches.

Despite amphipods being the most common peracarid crustacean order within the IceAGE samples, prior to this study, amphipod crustaceans were underrepresented in project research outputs. The lack of scientific focus on this group was largely due to the large amounts of time and specialised expertise required to process the volume of material. At the beginning of the project, more than 66,000 amphipod specimens had been collected and were available for further identification (DZMB database, unpublished data).

Identifying amphipods is a complex task and owing to the "taxonomic impediment" the number of amphipod experts worldwide is in decline (Coleman 2015). Taxonomy is the fundamental science for understanding and assessment of biodiversity. All ecological and modelling analyses rely on accurate taxonomic information. Considering the known threats to biodiversity, new knowledge of existing species and the discovery of undescribed species from extant collections are urgently required. To overcome this impediment, the IceAGE team initiated several identification workshops. These workshops, run by senior experts, aimed to train early career researchers and to improve taxonomic knowledge of the amphipods around Iceland.

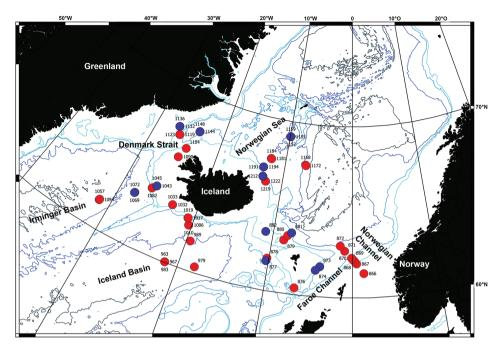
Here the results from two such workshops are presented. These results show the distribution patterns for amphipod families identified from IceAGE samples. For two abundant families, Amphilochidae and Oedicerotidae, species level identification is also presented.

### Materials and methods

The IceAGE project and the expeditions were initiated and coordinated by Senckenberg am Meer (http://www.iceage-project.org), part of the Senckenberg Forschungsinstitut und Naturmuseum that serves to link scientists to samples collected by German research vessels and to make this material available. All sorting was handled according to Riehl et al. (2014) using an undisturbed cooling chain protocol. Following the field-work process and rough sorting of material to coarse identification levels, material from the IceAGE expeditions were housed in the Senckenberg "Meteor archives" (http://www.material-archiv.de/en/home.html). The IceAGE sampling protocol minimises mechanical and physiological stress to specimens during the on-board rough sorting process. This protocol assists in preserving the integrity of the specimens for both morphological and molecular analyses (Riehl et al. 2014). In terms of expedition protocol, the sampling included six depth transects (1: Norwegian Channel, 2: Iceland-Faroe Ridge, 3: Iceland Basin, 4: Irminger Basin, 5: Denmark Strait, 6: Norwegian Sea) between 150 and 2850 m (Figure 1), where samples were collected using epibenthic sleds.

During both identification workshops, sample processing concentrated on amphipods collected with the epibenthic sledge (EBS). It should be noted that three types of gear were used during the IceAGE expeditions: RP sled (Rothlisberg and Pearcy 1977), Brenke sled (Brenke 2005) and C-EBS (Brandt et al 2013). Within these samples, identification was concentrated on those samples which were preserved in 96% ethanol to enable genetic work (see Jażdżewska et al. 2018). Only samples that would provide representatives of the most transects from the IceAGE station grid (Figure 1, red dots). As a result of this strategic sorting approach, a total of 21,658 specimens were identified to family level or lower.

For the families Amphilochidae and Oedicerotidae, all identified specimens have been registered in the permanent zoological collection at either Senckenberg (Frankfurt), the Naturkundemuseum Berlin or the Zoological Museum Hamburg (ZMH), Centrum für Naturkunde (CeNak). All specimens selected as molecular vouchers (Jażdżewska et al. 2018) will be registered in the ZMH. At the time of manuscript



**Figure 1.** Map of all IceAGE EBS stations where amphipods have been found. Red: stations with amphipods determined; Blue: stations where amphipods were not further determined (873, 874, 877, 881, 882, 1043, 1045, 1069, 1136, 1144, 1148, 1191, 1209, 1212, 1157).

preparation, the higher classification of the Amphipoda was in a state of reassessment (Lowry and Myers 2017). Our paper follows a conservative classification to allow preparation of the material in line with the World Amphipoda Database as of May 2017 (Horton et al. 2017).

Due to the "expert-bias" of participants at our two workshops and the incomplete sorting at family level, small families often received a more detailed treatment, while some larger taxa such as the Lysianassoidea or Phoxocephalidae were dealt with quite cursorily. Families that are known to be very abundant in Icelandic waters, including e.g., the Ampeliscidae (Dauvin et al. 2012) were underrepresented in our samples as we focused on ethanol-fixed samples collected by an epibenthic sledge, which does not adequately sample the Ampeliscidae. The approach to processing this extensive amphipod collection did not allow enumerating the species in every family. Despite these shortcomings, our results can provide a preliminary insight into the Amphipoda collected during the IceAGE expeditions.

Certain findings of singletons or rarer taxa are important for particular families, i.e., the Sicafodiidae (Campean and Coleman 2017) which is the first record of the family in the northern hemisphere. Here, singletons were excluded from the analyses to reduce "noise". Distribution maps are provided for the families (or superfamilies) recovered (excluding singletons) with a brief description indicating its significance in the region.

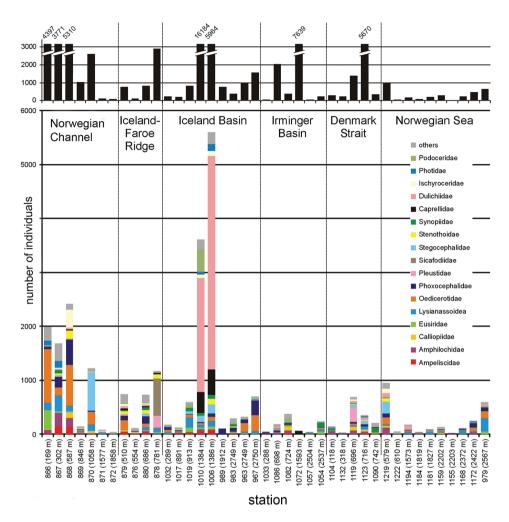
# Data analysis

Distribution maps were created for the amphipod families, one superfamily (Lysianassoidea) and one infraorder (Corophiida) occurring at more than two stations using the freeware QGIS, and were assembled using Photoshop CS6. Multivariate analyses were performed on samples where more than 40% of the individuals were identified to family level (76–100%: 14 samples, 51–75%: 5 samples, 41–50%: 14 samples). As a result of this processing methodology we readily acknowledge possible underestimations and restrictions within the dataset. Data were presence/absence transformed before the analysis. Hierarchical agglomerative clustering was based on Bray-Curtis similarity formula (Bray and Curtis 1957) using a group average method. SIMPROF test with 1% significance level was performed in order to confirm multivariate structure within the group (Clarke and Gorley 2015). Multivariate statistical analysis was performed using the Primer 7 package. Differences in the number of families per sample between the groups obtained in the Cluster Analysis were tested with use of Mann-Whitney U test in the STATISTICA 6 package.

Additional multivariate analyses (Bray-Curtis formula, group average grouping method, SIMPROF test with 1% significance level) were also carried out for the two families whose specimens were identified to species level (Amphilochidae – 32 samples and Oedicerotidae – 25 samples). Here, abundance data (number of individuals per station) were standardised and square root transformed prior to analysis (Clarke and Gorley 2015). Additionally, a set of 39 epibenthic sled (RP sled) samples collected during the BIOICE project was analysed (Amphilochidae to species level, see Suppl. material 2). Similarity analyses were performed following the same statistical methods outlined for the IceAGE Amphilochidae.

#### Results and discussion

Amphipod crustaceans were collected at all 55 stations analysed; however, identification to the family level was only possible for 40 of them (see Figure 1). The number of individuals per station ranged from a few specimens to more than 16,000 individuals (Figure 2). The Norwegian Sea stations were characterised by low amphipod abundances with higher numbers of individuals found at both the shallowest and the deepest stations. Conversely, in the Norwegian Channel, very high abundances were observed at upper bathyal stations, while the highest numbers of Amphipoda in the Iceland Basin were observed at mid-bathyal stations. In other studied areas, no clear pattern associated with depth was noticed. Amphipoda are known to be an abundant group at all depths. Generally, amphipod abundance is high in the shelf zone and at upper bathyal depths (500–1000 m), while they are generally replaced by the Isopoda at greater depths (Brandt 1997a, Brandt et al. 2005, 2015). In this study, a decrease in amphipod abundance at lower bathyal stations is also observed; however, at shallower stations, the number of individuals seems to depend more on local environmental conditions than on depth.



**Figure 2.** Family distribution at all IceAGE stations ordered by transect. Within each transect (1: Norwegian Channel, 2: Iceland-Faroe Ridge, 3: Iceland Basin, 4: Irmninger Basin, 5: Denmark Strait, 6: Norwegian Sea), stations are ordered by depth. The upper graph (black bars) indicates the absolute number of amphipod individuals per station. The lower graph indicates the amphipods sorted to families per station (legend by colours shown on the right side).

In numerical order, the most abundant taxa were the Dulichiidae, Oedicerotidae, Phoxocephalidae, and Lysianassoidea followed by the Amphilochidae (Figure 2). All together, these taxa accounted for more than 50% of the individuals studied. It is worth noting that the dominance of dulichiids resulted from their very high abundance at just two mid-bathyal stations in the Iceland Basin (stations 1006, 1010). The overall frequency of occurrence of this family was 60% and, at most other stations, it was represented by a low number of individuals. A large proportion of these same stations also included representatives of the families Caprellidae, Ischyroceridae, Photidae, and Podoceridae. All of these taxa are moderately mobile, and are known to be associated with sessile organisms,

often being suspension-feeders (e.g., Lincoln 1979, Caine 1989, Brandt 1993, 1997b). Brix et al. (in press) have reported that at the same stations, high numbers of the isopod family Arcturidae are recorded and these are also regarded as having a sedentary lifestyle, associated with other sessile invertebrates. A study of benthic habitats around Iceland revealed very homogenous sediments in the Iceland Basin, dominated by sandy muds occasionally accompanied by a small proportion of gravel (Meißner et al. 2014). However, the region is known to have very productive surface waters and high total organic carbon content in the sediments was observed, which may explain the high abundances of suspension feeding peracarids in our study. The other families that dominated the studied material were more evenly distributed and more frequent (frequency of occurrence often >80%). The numerical dominance of oedicerotids, phoxocephalids, and lysianassoids in the benthic realm is a common feature of both shallow and deep-sea ecosystems in all regions of the World (e.g. Buhl-Jensen 1986, Brandt 1993; Buhl-Mortensen 1996, Weisshappel and Svavarsson 1998, Golovan et al. 2013).

# Acanthonotozomatidae Stebbing, 1906

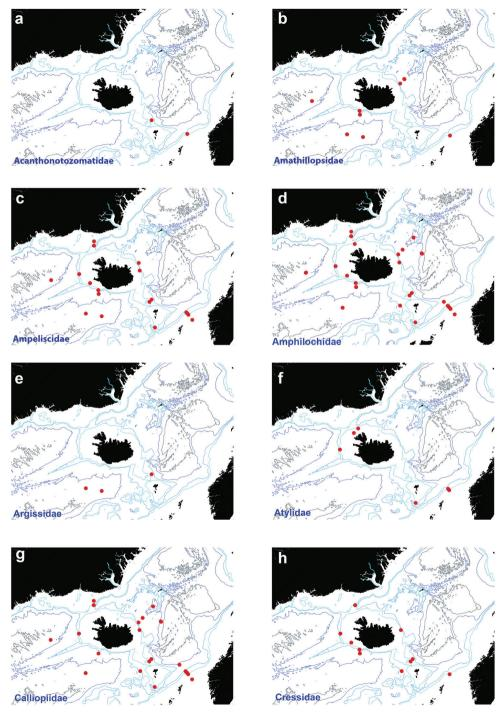
Figure 3a

In the present study, the family was recorded at two of the 40 stations from ca. 600 m north of Faroe Islands, with a total of ten specimens. In a revision of the Iphimediidae and related families, Coleman and Barnard (1991) limited the family Acanthonotozomatidae to the species of the genus Acanthonotozoma. Just (1978) published a taxonomic monograph on this genus including data on biogeography and biology. The World Amphipoda Database (Horton et al. 2017) today lists ten species of Acanthonotozomatidae, of which Acanthonotozoma cristatum (Ross, 1835) and Acanthonotozoma serratum (Fabricius, 1780) occur around Iceland and Acanthonotozoma magnum Just, 1978 and Acanthonotozoma dunbari Just, 1978 are known from along the east coast of Greenland and Spitsbergen and South Greenland respectively (Just, 1978). Acanthonotozoma serratum seems to be confined to depths less than 200 m, whereas A. cristatum has been recorded to 700 m (Just 1978). The colour patterns of species of Acanthonotozoma can be vivid, ranging from yellow with red stripes (A. serratum) to bright red or even purple (A. inflatum). Although Just (1978) provided details on the life history of acanthonotozomatids, further details of the biology, such as feeding preferences are not known.

# Amathillopsidae Pirlot, 1934

Figure 3b

In total, 50 amathillopsid individuals were reported from 12 stations, most from the two upper bathyal stations just South of Iceland. *Cleonardopsis* was found at stations west of



**Figure 3.** Distribution map for **a** Acanthonotozomatidae **b** Amathillopsidae **c** Ampeliscidae **d** Amphilochidae **e** Argissidae **f** Atylidae **g** Calliopiidae **h** Cressidae in sorted IceAGE EBS samples.

Iceland whereas *Amathillopsis* is reported from the eastern stations. Forty-six specimens of *Cleonardopsis* were recorded, distributed in the Iceland Basin (eight stations) and the Irminger Basin (one station). The Amathillopsidae consists of a few little known, but morphologically spectacular, large amphipods, which lead a pelagic or bentho-pelagic life. Amathillopsids are found from the Arctic to the Antarctic. In the North Atlantic, the most commonly reported species is *Amathillopsis spinigera* Heller, 1875, with the lesser cited *A. affinis* Miers, 1881 possibly also present. In the present study, four specimens of this genus were recorded at three deep stations in the Norwegian Sea. The genus *Cleonardopsis* was reassigned to the Amathillopsidae in the new subfamily Cleonardopsinae (Lowry 2006). The species *Cleonardopsis carinata* K.H. Barnard, 1916 shows a cosmopolitan distribution in the deep sea. Described from South Atlantic waters (Cape Peninsula area; Barnard 1916), it has also been reported from eastern Greenland (Stephensen 1944), Bay of Biscay (Elizalde et al. 1993, Dauvin and Sorbe 1995, Frutos and Sorbe 2014a) and eastern Indonesia (off the Moluccas; Pirlot 1934).

# Ampeliscidae Krøyer, 1842

### Figure 3c

Ampeliscidae were reported from 23 of the 40 stations studied, with a total of 492 specimens. The Ampeliscidae are a benthic, soft sediment, generally tube-dwelling family. This group has strong grain-size and depth constraints (Dauvin et al. 2012). The family is known from intertidal to abyssal depths and often have antenna and pereopod morphology adapted for different feeding strategies at depth (Barnard 1961). The four genera in the family have some delimitation with depth with Ampelisca, the most diverse genus with more than 200 species, being a generalist in both depth and habitat requirements. This genus most frequently occurs in shallower waters, and numerous species are recorded from the Atlantic Ocean (Dauvin et al. 2012). A number of papers have recorded and described species from this family from northern Atlantic waters, particularly Scandinavian, Faroe Island and Icelandic waters and consequently there is a wealth of information regarding the depth, sediment, and distributional patterns of the group (Sars 1890–1895, Bellan-Santini and Dauvin 1988, 1997, 2008, Dauvin 1996, Dauvin et al. 2012). Thirteen of the 20 species of Ampeliscidae previously documented from Icelandic waters (Dauvin et al. 2012), were recorded in the IceAGE samples. The majority of ampeliscid species collected are in the genus Ampelisca. There were six species from the samples reported as new to Icelandic waters, with three of these new to science (Peart 2018). Relatively low abundances were observed compared to the BIOICE study (Dauvin et al. 2012). The genera Byblis (with more than 90 species), Haploops (with more than 20 species) and Byblisoides (six species) have been more frequently reported from deeper waters (Dauvin et al. 2012). The distribution reported here (Figure 3c) is supported by published data, which reports a wide distribution of Ampeliscidae around Iceland with the majority of the species occurring between 500 and 1500 m.

# Amphilochidae Boeck, 1871

# Figure 3d

Amphilochids were reported from 33 of the 40 stations studied, with a total of 1110 specimens. The family Amphilochidae is cosmopolitan and interestingly includes one species (Gitanopsis alvina Bellan-Santini and Thurston, 1996) from hydrothermal vents at the Mid-Atlantic Ridge (Bellan-Santini and Thurston 1996). The general body shape of amphilochids is small (1-5 mm mostly) and slightly stout, and observations of living specimens from the Norwegian and Barents seas support the impression that they are not fast swimmers (Tandberg, Vader personal observation). Amphilochids occur at all depths and temperatures, and are quite abundant in the North Atlantic, as in other cold seas. A total of 1110 amphilochid specimens were recorded in the the study, distributed across the genera Amphilochus, Amphilochopsis, Amphilochoides, Gitana, Gitanopsis, and Paramphilochoides (for a discussion on the genus Amphilochopsis see Tandberg and Vader (2018)). These specimens constituted 13 of the 17 species of Amphilochidae previously reported from the eastern North-Atlantic and Arctic (Vader and Tandberg, personal communication about a manuscript in preparation). Amphilochidae were found at 33 of the 40 stations that have been processed, with three stations (two in the Norwegian Channel and one north east of Iceland) having more than 100 specimens each. The Amphilochidae were found across all depth and temperature ranges in the IceAGE station network. Previous studies of amphilochids around Iceland indicated that the highest abundance and diversity occurs in the north of Iceland (Weisshappel and Svavarsson 1998).

# Argissidae Walker, 1904

# Figure 3e

Argissids were collected at three of the 40 sampling stations, all located south of Iceland, at 686–2749 m, with a total of six specimens. The family Argissidae comprises the single species *Argissa hamatipes* (Norman, 1869), originally described from shallow water in St. Magnus Bay, Shetland Islands, Scotland. Another species, *A. stebbingi* Bonnier, 1896, described from bathyal muddy bottoms of the southern Bay of Biscay, is currently considered a junior synonym of *A. hamatipes*. However, Lowry and Myers (2017) note that the genus *Argissa* is in need of revision since the distribution, depth range and morphological variation attributed to *A. hamatipes* are implausible when attributed to a single species. In the southern Bay of Biscay, *A. hamatipes* was collected with a suprabenthic sledge on sandy and muddy sand bottoms of the continental shelf (31–179 m), with a decreasing frequency of occurrence with depth (Sorbe 1984) and also at bathyal depths (711–1098 m) on muddy bottoms (Dauvin and Sorbe 1995, Frutos and Sorbe 2014a, Sorbe and Elizalde 2014). *Argissa hamatipes* is known to oc-

cur from the northeastern Atlantic Ocean and Norwegian Arctic (Palerud and Vader 1991). According to Wildish and Peer (1981) *A. hamatipes* is a deposit feeder. Given the current monotypic status of the family, this material is assigned to *A. hamatipes* extending the bathymetric distribution of this species to 2749 m, and supporting the need for a revision of the genus *Argissa*.

# Atylidae Lilljeborg, 1865

Figure 3f

Atylidae occurred in samples from the Denmark Strait and the Faroe Channel at stations associated with strong bottom currents, in six of the 40 stations studied, with a total of 20 specimens. Palerud and Vader (1991) reported seven species of North-Atlantic Atylidae, currently ascribed to the genera *Atylus* and *Nototropis* (see Bousfield and Kendall 1994). Atylids are sometimes larger than 10 mm (Hendrycks, personal communication) and show particularly strong lateral compression along the dorsal pereonites with some species with middorsal carinae. Characteristic for this taxon is a notch in the dorsal keel of urosomite 1. The cuticle of atylids in most cases is thin and yellowish or unpigmented. Little is known of the ecology of atylids, though they appear to occur more commonly in soft bottom shallow-water habitats.

# Calliopiidae Sars, 1893

Figure 3g

The family was present at 24 of the 40 stations studied, with a total of 470 specimens indicating its relative importance in this cold-water area. The relatively speciose family Calliopiidae is represented in the north east Atlantic by 39 species from 12 genera (Vader and Tandberg, unpublished data) which accounts for almost 50% of the known Calliopiidae in the world (Horton et al. 2017). Calliopiidae appear to favour colder waters, although many species are known from more temperate waters, few (if any) are found in warm waters (Bousfield and Hendrycks 1997). Several calliopiid species are known to be associates of molluscs, crustaceans (Vader and Tandberg 2013, 2015) and sponges (Vader 1984, Amsler et al. 2009). Non-associate calliopid species are found on sandy or muddy seafloors and in macroalgae from littoral to bathyal depths (d'Udekem d'Acoz 2012). One species, Apherusa glacialis (Hansen, 1888) is associated exclusively with sea-ice habitat. Most species are carnivorous or detritivorous (Bousfield and Hendrycks 1997). Weisshappel (2001) showed a distinct difference in the species composition of the Calliopiidae on different sides of the Greenland-Iceland-Faroe ridge, with 72% of the species being restricted to one side of the ridge.

# Cressidae Stebbing, 1899

Figure 3h

The family Cressidae was reported from 14 of the 40 stations studied, with a total of 190 specimens. Cressids have a compact body, specialised mandible and an extremely lengthened mandibular palp (Krapp-Schickel 2005). The family Cressidae is found mainly in the northern regions of the Atlantic and is comprised of ten species in two genera, *Cressa* Boeck, 1871 and *Cressina* Stephensen, 1931 (Horton et al. 2017). Three species have been identified so far as part of the IceAGE program, the same species as were indicated by Stephensen (1931) namely: *Cressa carinata* Stephensen, 1931, *Cressa minuta* Boeck, 1871 and *Cressina monocuspis* Stephensen, 1931.

# Cyproideidae Barnard, 1974

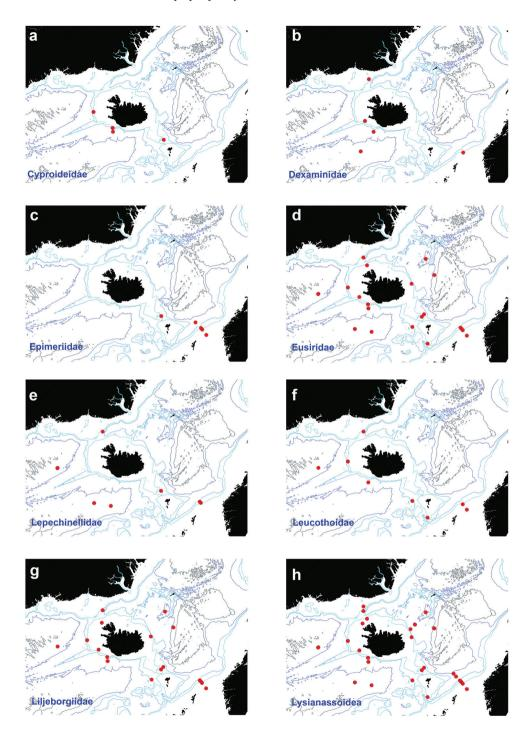
Figure 4a

Cyproideidae was reported from three of the 40 stations studied. Twenty-four cyproideid specimens were recorded in the IceAGE material, mainly on the upper slope in both Irminger and Iceland basins (13 and ten individuals, respectively). A single specimen was also recorded from a northern Faroe station (station 879). The Cyproideidae are characterised by immensely broadened coxae 3/4 with contiguous abutting margins and overlapping coxae 1/2. The Cyproideidae includes 20 genera with 46 species (Horton et al. 2017). Cyproideids are found in association with marine algae, intertidal rocks or coral debris (Barnard 1972b, Lowry and Stoddart 2003, Azman 2009). They are also known to have associations with live corals (Myers 1985, Thomas 1999), sponges (Ortiz et al. 2000) and crinoids (Lowry and Azman 2008). Cyproideids are most diverse in the littoral shallow marine waters of the Indo-West Pacific (Barnard and Karaman 1991, Lowry and Azman 2008, Ariyama 2016), with just two genera recorded in the north east Atlantic: Peltocoxa and Stegoplax. Peltocoxa comprises five species, two of which (P. brevirostris (Scott and Scott, 1893) and P. damnoniensis (Stebbing, 1885)) occur in the Atlantic (Lincoln 1979, Palerud and Vader 1991). Stegoplax comprises a single deep-sea species, Stegoplax longirostris Sars, 1882 with a boreal distribution (Sars 1883, 1890-1895, Stephensen 1925, 1938, Buhl-Jensen 1986, Palerud and Vader 1991).

#### Dexaminidae Leach, 1814

Figure 4b

Dexaminids were found at four of the 40 stations studied in shallow areas east of Faroe Islands, Iceland Basin and Denmark Strait and at one deep station (2749 m) in the



**Figure 4.** Distribution map for **a** Cyproideidae **b** Dexaminidae **c** Epimeriidae **d** Eusiridae **e** Lepechinellidae **f** Leucothoidae **g** Liljeborgiidae **h** Lysianassoidea, in sorted IceAGE EBS samples.

Iceland Basin, with a total of 14 specimens. Four species of the family Dexaminidae have been reported in the North-Atlantic (Palerud and Vader 1991). Dexaminids usually have carinate pleon segments, except for the genus *Guernea*, and their urosome segments 2 and 3 are fused. *Dexamine spinosa* (Montagu, 1813) and *Dexamine thea* Boeck, 1861 occur in shallow-water to 60 m (Lincoln 1979). *Tritaeta gibbosa* (Spence Bate, 1862) is associated with various invertebrates, living in sponges and ascidians (Lincoln 1979), and has also been shown to live in pouches in the integument of holothurians (Laetz et al. 2013). The Greenlandic *Guernea nordenskioldi* (Hansen, 1888), recently found both in Russia and in Svalbard waters, may well occur in the IceAGE samples. The short bodied *Guernea coalita* (Norman, 1868), a more southern species, is fossorial and occurs in fine sediments (Kim et al. 2011).

# Epimeriidae Boeck, 1871

Figure 4c

Epimeriidae were reported from five of the 40 stations studied, with a total of 55 specimens, in the area of Iceland-Faroe Ridge, at depths less than 1600 m. This family usually feature prominent teeth carinae (d'Udekem d'Acoz 2010, Krapp-Schickel 2011) and/or robustly elongated coxal plates (Moore 1981, Barnard and Karaman 1991). Members of the Epimeriidae are bottom-dwelling, epibenthic amphipods represented by two genera in the northern Atlantic, *Epimeria* and *Paramphithoe* (Palerud and Vader 1991, Horton et al. 2017). Although the species are not abundant, this readily recognisable family are frequently recorded from shallow to deep waters of northern Atlantic and Arctic waters as well as around Iceland. Epimeriids contain members of several feeding types, such as filter feeders and micro-predators (Dauby et al 2001).

# Eusiridae Stebbing, 1888

Figure 4d

Eusiridae were reported from 27 of the 40 stations studied with representatives in all sampling areas and depth zones. A total of 775 specimens of Eusiridae have so far been identified from the IceAGE samples. Eusirids are abundant members of the deep-sea fauna off Iceland (Weisshappel 2000), known to be predators (Enequist 1949) with good swimming capabilities (Bousfield and Hendrycks 1995). *Rhachotropis* Smith, 1883 was the dominant genus (see Lörz et al. 2018), with three other genera represented; namely *Eusirus*, *Cleonardo*, and *Eusirella*. About half of the specimens collected, 355 individuals, were from a single station at 169 m, which was also the shallowest sampled (station 866). This easternmost station is at the edge of the North Sea in contrast

to other stations containing eusirids, which are in the Arctic waters of the Norwegian Greenland Seas. This shallow station was dominated by a small *Rhachotropis* species with large eyes, *Rhachotropis northriana* d'Udekem d'Acoz, Vader & Legezynska, 2007.

# Lepechinellidae Schellenberg, 1926

### Figure 4e

Lepechinellids were reported from ten of the 40 stations studied, with a total of 103 specimens. The lepechinellids are well adapted to a demersal or epibenthic lifestyle on soft substrates in deeper waters (Barnard 1973). The family Lepechinellidae comprises five genera, three of which (*Lepechinella*; *Lepechinelloides*; *Lepesubchela*) have been reported in our study area (Thurston 1980, Palerud and Vader 1991, Johansen and Vader 2015). The genus *Lepechinella* was the most speciose and abundant taxon in the IceAGE samples. More than half of the lepechinellids collected, 60 individuals, were sampled from a single station at 500 m depth at the Iceland-Faroe Ridge (station 879). Owing to the fragility of the slender spines and thin elongate pereopods characteristic of the taxon, intact lepechinellids are difficult to obtain; however, the majority of specimens collected were considered to be in good condition. Morphological characters are known to vary strongly with growth and gender amongst lepechinellids (Barnard 1973, Thurston 1980). The present samples obtained a range of sizes of both genders of *Lepechinella arctica* Schellenberg, 1926, providing a promising opportunity for further studies on this species.

#### Leucothoidae Dana, 1852

### Figure 4f

Leucothoids were reported from nine of the 40 stations studied, with a total of 35 specimens. The Leucothoidae are well represented within the Atlantic Ocean, though mainly in warmer regions. The documented Atlantic Ocean leucothoids have broad shared distributions with eight species also known from South and West Africa, 13 from the Caribbean and Gulf of Mexico, five from Brazil, three species from the Azores, Biscay, and Mid-Atlantic Ridge near Santa Cruz das Flores, and seven species from United Kingdom waters to the central and northern Atlantic. A new species of leucothoid is described based on specimens collected during the IceAGE expedition (Krapp-Schickel 2018). Leucothoids are usually found near, with, or in sponges or tunicates, and thus specimens are often overlooked inquilines (White 2011). During processing of IceAGE material, only juvenile and male individuals attributable to three species were identified, namely to the *Leucothoe spinicarpa* complex, *L. lilljeborgi* Boeck, 1861 and *L. vaderotti* Krapp-Schickel, 2018 (Krapp-Schickel 2018).

# Liljeborgiidae Stebbing, 1899

Figure 4g

Three hundred eleven liljeborgiid specimens were collected from 20 of the 40 stations studied and covering a range of depths and distinct hydrological features. The Liljeborgiidae are micropredators, with some being known associates of other invertebrates, including hermit crabs (Vader 1995). Thirteen species of Liljeborgiidae have been reported from the North Atlantic (Vader and Tandberg, unpublished data). Liljeborgiids are primarily benthic species and can occasionally be quite abundant in benthic samples. A single station at 303 m depth in the Norwegian Trench (station 867) was characterised by an extremely high abundance of Liljeborgiidae (113 individuals).

# Lysianassoidea Dana, 1849

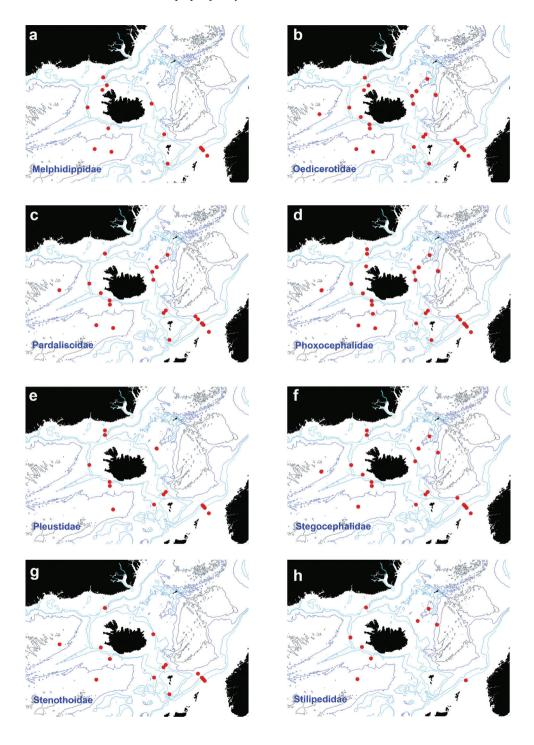
Figure 4h

A total of 2008 specimens of lysianassoids and allied taxa was reported from 38 of the 40 stations studied occurring at depths from 169 to 2743 m. This superfamily is an incredibly large, diverse group of amphipods, which includes scavengers, predators, ectoparasites, obligate associates, and inquilines (e.g., Lowry and Stoddart 1983). The recent revision of Lowry and Myers (2017) has greatly restricted the concept of the Lysianassoidea to 130 genera in 12 families, where formerly the superfamily was composed of 22 families, 173 genera, and 1042 species. Lysianassoids range from a few millimetres in body length to the largest known amphipod, the 34 cm plus Alicella gigantea (Chevreux, 1899) which occurs in the deep North Atlantic and Pacific. Lysianassoidea are distributed globally and are particularly abundant at depth, where they form a specialist necrophagous guild, feeding on large and small food-falls (Horton and Thurston 2013). Many lysianassoids are highly mobile, fast swimmers, detecting food-falls from long range through chemoreception (e.g., Premke et al. 2003). Vader and Tandberg (unpublished) list almost 200 species of lysianassoid and allied taxa (including the Alicellidae, Scopelocheiridae, Valettiopsidae, and Eurytheneidae) from the eastern North-Atlantic and Arctic. The great diversity and abundance of lysianassoid taxa identified in the IceAGE material precluded anything more than a cursorial observation during the workshops and a sample set of this size is certainly worthy of a more in-depth study.

# Melphidippidae Stebbing, 1899

Figure 5a

In total, 254 melphidippid specimens were recorded from 16 of the 40 stations. Melphidippids have elaborate spination and elongate slender legs and are, at least partially,



**Figure 5.** Distribution map for **a** Melphidippidae **b** Oedicerotidae **c** Pardaliscidae **d** Phoxocephalidae **e** Pleustidae **f** Stegocephalidae **g** Stenothoidae **h** Stilipedidae, in sorted IceAGE EBS samples.

epifaunal. Several studies have indicated that the normal orientation is upside down in a sling created by the elongate pereopods V to VII (Enequist 1949). Four species of the family Melphidippidae are known from the Nordic Seas, *Melphidippa borealis* Boeck, 1871, *M. goesi* Stebbing, 1899, *M. macrura* Sars, 1894 and *Melphidippa lorealis* Norman, 1869. The most common species is *Melphidippa borealis*, which has a wide depth distribution, from 50 to 2300 m. *Melphidippa goesi* is a more northerly species and is rarer on the Norwegian shelf, yet is frequently found off Iceland at 68 to 688 m. The closely aligned *Melphidipella macra* and *Melphidippa macrura* have more southerly distributions. *Melphidipella macra* has not been recorded from Iceland, is rarely recorded from Norwegian waters but is common in the Skagerrak (Miskov-Nodland et al. 1999). *Melphidippa macrura* is known only from Icelandic waters where water temperatures exceed 3 °C. Distribution of individuals appeared to indicate aggregations with numerous specimens at some stations, up to 83 individuals. Similar high-density records are also reported for *M. willemiana* d'Udekem d'Acoz, 2006, off Svalbard.

# Oedicerotidae Lilljeborg, 1865

Figure 5b

Oedicerotids were present and often the most abundant family at 35 of the 40 stations and occurred alongside other fossorial amphipod families including the Phoxocephalidae and Urothoidae. A total of 3569 specimens was reported; nine genera and 21 species were identified from the material. Among amphipods, the Oedicerotidae are a dominant part of the North Atlantic benthic fauna. Oedicerotids live within the surface sediment of the seafloor and are deposit feeders (Enequist 1949) or can be carnivorous (Oliver and Slattery 1985). Shallow-water species are known to migrate into the water column for reproduction around lunar cycles and with tidal rhythms (Alldredge and King 1977, Forward 1986).

#### Pardaliscidae Boeck, 1871

Figure 5c

Pardaliscids occurred at 26 of the 40 stations studied, with a total of 327 specimens, suggesting that the family is well represented in the North Atlantic. Pardaliscids contain approximately 80 species worldwide (Horton et al. 2017). The family Pardaliscidae have good swimming ability and are mostly found living in deep-sea habitats (Birstein and Vinogradov 1962, Karaman 1974). A few genera are considered benthic, e.g., *Epereopus*; however the majority are thought to range between demersal and epibenthic with the ability to move far up in the water column. Assessment of gnathopod and mouthpart morphology implies that pardaliscids are a predatory family (Hendrycks and Conlan 2003). Weisshappel and Svavarsson (1998) reported pardaliscids from both north and south of Iceland, but the diversity was greater in the southern sites.

# Phoxocephalidae Sars, 1891

# Figure 5d

Phoxocephalidae were reported from 39 of the 40 stations studied, with a total of 2134 specimens. The family Phoxocephalidae contains 375 species (Horton et al. 2017) recorded in all oceans from tropical to polar zones with very high diversity in Australian waters (Barnard and Karaman 1991). Phoxocephalids are fossorial and burrow within soft sediments (De Broyer et al. 2003) constituting an abundant part of the infaunal amphipod assemblages from the shallow sublittoral to the deep sea (Cummings et al. 1998, Lörz and Bamber 2010, Jażdżewska 2015). They are predators (Oliver et al. 1982, Oliver and Slattery 1985). In the North Atlantic, Palerud and Vader (1991) reported 21 phoxocephalid species ascribed to seven genera. Phoxocephalids are particularly abundant around Iceland (Brandt 1993, Brandt and Piepenburg 1994, Weisshappel and Svavarsson 1998) and the Norwegian Sea (Buhl-Jensen 1986, Buhl-Mortensen 1996).

### Pleustidae Buchholz, 1874

# Figure 5e

Pleustidae were reported from 16 of the 40 stations studied, with a total of 594 specimens. The family Pleustidae currently contains 241 species worldwide (Horton et al. 2017). Pleustid species are mostly small to medium-sized (range from 4–20 mm, but most are approx. 10 mm or less), benthic detritivores and carnivores (Bousfield and Hendrycks 1994). Many of the pleustid subfamilies have members which are closely associated with other invertebrates. Globally the distribution of pleustids is mainly Holarctic, North Atlantic and Arctic with only a small group recorded in southern hemisphere waters. The diversity of pleustids is most likely related to the abundance of other benthic invertebrates at the sites, as well as availability of algae for substrate. This potential inquiline association is supported by a patchy distribution, where two of the 15 IceAGE stations contained more than 200 individuals.

# Stegocephalidae Dana, 1852

# Figure 5f

In total, 1552 stegocephalids were found at 29 of 40 stations studied. Four of these stations reported more than 100 specimens, including one with 704 individuals (station 870). Stegocephalidae have been found at all depths and temperature ranges in the IceAGE material which aligns with the findings of the BIOICE expedition (Berge and Vader 1997). The family Stegocephalidae is common in the North Atlantic and

contains 26 genera and more than 100 species (Horton et al. 2017). Stegocephalids are quite variable in size, with the largest species found in the coldest waters. Most species are benthopelagic, while a few species (*Parandania* spp.) are truly pelagic. These latter are caught only irregularly, while some of the benthopelagic species such as *Andaniexis* and *Andaniopsis* may occur in large numbers over deep soft bottoms (Sars 1895, Vader pers. comm). Stegocephalids feed mainly as micro-predators on large invertebrates, quite often coelenterates, but some species are also predators, and a few live in loose associations with other invertebrates (Vader 1984). In the lower latitudes of the North Atlantic, 24 species have been reported (Vader, unpublished data).

#### Stenothoidae Boeck, 1871

Figure 5g

A total of 500 stenothoid specimens were recorded from 39 of the 40 stations. Stenothoids are well known associates of molluscs, sponges, or coelenterates (Krapp-Schickel and Vader 2015). While some probably profit from the water current created by the host, enabling them to filter-feed or graze their epiphytes, others are known to feed directly on tissues of the host's body or entire polyps. Thus, some species are found only by examination of the host, and not by sledge or trawl sampling methods. The diversity of Stenothoidae is high in the Atlantic Ocean with many species of *Stenothoe* (more species in shallower waters), *Metopa* (more species in deeper regions), and some *Stenula* species found in the study region. Thirty-five species of *Metopa* and ~ 20 species of *Stenothoe* occur in the Atlantic Ocean and Arctic. Two genera, *Metopa* and *Stenothoe* were found abundantly within the IceAGE collections. A third genus, *Stenula*, is rarely present.

# Stilipedidae Holmes, 1908

Figure 5h

A total of 30 stilipedids was sampled from ten of the 40 stations studied. The family Stilipedidae is divided into three subfamilies and comprises six genera (*Alexandrella*, *Astyra*, *Astyroides*, *Bathypanoploea*, *Eclysis* and *Stilipes*) (Horton et al. 2017). The Stilipedidae is a cosmopolitan family, and only the genera *Astyra* and *Stilipes* occur in the NE Atlantic. An undescribed bathyal *Stilipes* species has been recorded in temperate waters of the Bay of Biscay (Lagardère 1977, Sorbe and Weber 1995, Frutos and Sorbe 2014a); whereas two *Astyra* species (*A. abyssi* Boeck, 1871 and *A. longipes* Stephensen, 1933) have been reported in boreal waters of Greenland-Iceland-Faroe and Norwegian seas (Stephensen 1931, 1933, 1940, Palerud and Vader 1991, Brandt 1993, Brandt and Piepenburg 1994, Brandt et al. 1996). The genus *Stilipes* and some *Astyra* species are ap-

parently pelagic (Berge 2003). The sampling carried out with sledges in the near-bottom environment (Sorbe and Weber 1995, Frutos and Sorbe 2014b, present study) shows these species could also exhibit a suprabenthic behaviour. *Astyra abyssi* was the most frequently found species (24 specimens), sampled at five stations in the Irminger and Iceland basins and in the Norwegian Channel; whereas *A. longipes* occurred in deeper water in the Norwegian Sea. A different (possibly new) *Astyra* species, was recorded in the Iceland basin at the deepest station (>2700 m) of the expedition (station 967).

# Synopiidae Dana, 1853

Figure 6a

Synopiidae were sampled at 19 of the 40 stations studied, with a total of 676 specimens. The Synopiidae are a typical deep-sea family distributed worldwide (Barnard 1972a). Synopiids can be easily recognised by the large head and rostrum shape, feebly developed gnathopods, and very large telson. Currently, the Synopiidae comprises 108 species in 18 genera (Horton et al. 2017). Synopiids in NE Atlantic waters are represented by the genera: *Austrosyrrhoe*, *Bruzelia*, *Ileraustroe*, *Jeddo*, *Pseudotiron*, *Stephobruzelia*, *Syrrhoe*, *Syrrhoites*, and *Tiron* (Sars 1890–1895, Stephensen 1931, 1938, 1944, Buhl-Jensen 1986, Palerud and Vader 1991, Brandt et al. 1996, Brandt 1997b, Bachelet et al. 2003, Frutos and Sorbe 2014a). They occur in all the areas studied from the Icelandic shelf and slope to the deeper Norwegian, Irminger and Icelandic basins, the Denmark Strait, and the Faroe Channel. At least 13 species belonging to the genera *Austrosyrrhoe*, *Bruzelia*, *Syrrhoe*, *Syrrhoites*, and *Pseudotiron* have been identified so far. Preliminary identifications show that *Syrrhoites* appears to be the most speciose genus.

#### Urothoidae Bousfield, 1978

Figure 6b

A total of 138 individuals were present at 12 of the 40 stations examined, all situated south of Iceland (but were not found in the Norwegian Sea). This family comprises amphipods with small body size, 2 mm to 10 mm, which are highly adapted to a fossorial lifestyle (Bousfield 1982). Urothoidae currently comprises 61 species in six genera (Horton et al. 2017). The family has a cosmopolitan distribution and can be found from shallow waters to abyssal depths (Sittrop et al. 2015). Almost all North Atlantic urothoids are shallow water, sandy bottom species; only *Urothoe elegans* (Spence Bate, 1857) and *Carangolia barnardi* Jaume & Sorbe, 2001 occur in deep North Atlantic waters (Lincoln 1979, Jaume and Sorbe 2001). Urothoids are detritus feeders, and their association with soft bottom habitat supports this. The family is commonly encountered in North Atlantic samples where this habitat dominates.

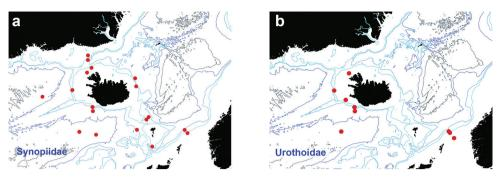


Figure 6. Distribution map for a Synopiidae b Urothoidae, in sorted IceAGE EBS samples.

# Corophiida

Taking into account frequent damage of fragile Amphipoda belonging to the infraorder Corophiida, individuals with uncertain family assignation, are presented in Figure 7.

# Aoridae Stebbing, 1899

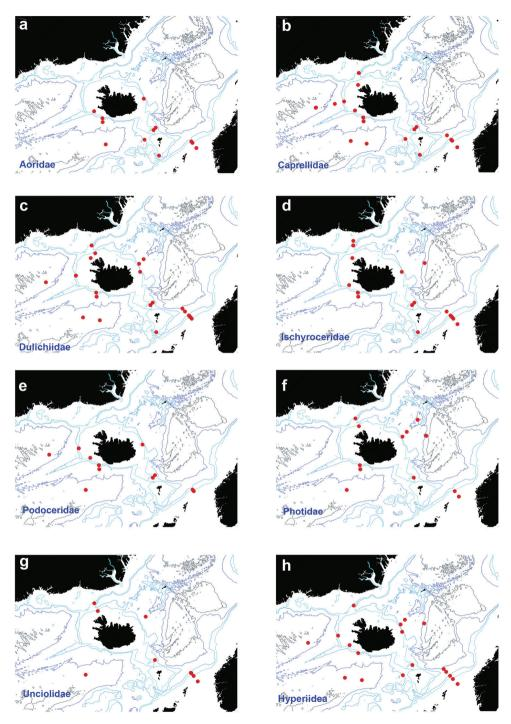
# Figure 7a

Aorids were collected at 12 of the 40 stations, located east, south and west of Iceland (apparently absent at the northern stations), at depths between 168 and 2750 m, with a total of 105 specimens. The family Aoridae contains 250 known species world-wide belonging to 25 genera. According to Palerud and Vader (1991) and Myers (1998), only 15 aorid species belonging to six genera were listed from the North Atlantic and Norwegian Arctic (including Icelandic waters). *Aora, Lembos*, and *Microdeutopus* are detritus-feeders and show tube-dwelling habits, whose construction involves secretions produced by glands located on the third and fourth pairs of pereopods (Enequist 1949).

# Caprellidae Leach, 1814

# Figure 7b

Caprellidae occurred at half of the stations sampled (18 of 40 stations), between 168 and 2747 m, with a total of 1052 specimens. The family Caprellidae is large with 91 genera and more than 400 species. Species are often epibionts, associated with other organisms such as algae, hydrozoans, bryozoans (Caine 1989), or even commensals of some marine invertebrates including echinoderms (Guerra-García 2001, Guerra-García et al. 2008) and decapods (Martin and Pettit 1998). As in most groups, knowledge



**Figure 7.** Distribution map for Corophiida **a** Aoridae **b** Caprellidae **c** Dulichiidae **d** Ischyroceridae **e** Podoceridae **f** Photidae **g** Unciolidae **h** Hyperiidea, in sorted IceAGE EBS samples.

of the biology and distribution is more extensive for shallow-water species; but they are also known to have a significant presence in deep-sea ecosystems, with numerous records from Pacific, Atlantic, Arctic, and circum-Antarctic waters (see Guerra-García 2003). In recent years, the number of species reported from the deep-sea has increased, through the revision of collections from different museums (Guerra-García 2003, 2004, Guerra-García and García-Gómez 2003) and new oceanographic expeditions (Laubitz and Sorbe 1996, Guerra-García et al. 2008).

### Dulichiidae Dana, 1849

# Figure 7c

Dulichiids were moderately abundant at more than half the stations in all areas studied and were found in very large numbers (thousands of individuals) at two stations in the Iceland Basin. They were reported from 24 of the 40 stations studied, with a total of 6547 specimens. In our material, Dulichiidae are represented by the genus Dulichiopsis, and mainly by the species Dulichiopsis macera (Sars, 1879). It is one of the most abundant groups, dominating at stations in the Iceland Basin. The Dulichiidae currently comprises six genera (Rauschert 1990, Horton et al. 2017) and a total of 26 known species. The genus *Dulichiopsis*, is one of the most speciose, with seven described species that are known mainly from the deep sea (183 to 3229 m) being widely distributed in the North Atlantic, North Pacific and Arctic Oceans as well as in the Indian Ocean (north Madagascar) (Laubitz 1977, 1979, Ledoyer 1986). The presence of glandular pereopods 3-4 and very long, slender pereopods 5-7 suggests that they are filter-feeders and stem-builders. Such behaviour, including self-constructed stems has been described in various coastal species including *Dulichia falcata* (Spence Bate, 1857), D. rhabdoplastis McCloskey, 1970, Dyopedos monacanthus (Metzger, 1875), D. porrectus Spence Bate, 1857 (see McCloskey 1970, Laubitz 1977, 1979, Moore and Earll 1985, Mattson and Cedhagen 1989, Meyer-Rochow et al. 1991, Thiel 1997, 1998), and *Dulichiopsis dianae* Corbari & Sorbe, 2017.

# Ischyroceridae Stebbing, 1899

# Figure 7d

Ischyrocerids were reported from 20 of the 40 stations studied, with a total of 731 specimens. The family Ischyroceridae is a diverse group with 269 described species worldwide (Horton et al. 2017). In the north east Atlantic the family is represented by 28 species (Palerud and Vader 1991, Brandt 1997b). Ischyroceridae are mostly suspension- and deposit-feeders and tube-dwellers occurring mainly on the shelf, although

some species occur also at bathyal and abyssal depths (Lincoln 1979, Brandt 1993, 1997b). Their key feature is the ability to construct tubes with 'amphipod silk'. Accordingly, hemi-sessile species may occur on soft- and hard-substrata of the northern Atlantic and the Arctic where they can be locally quite abundant (Sars 1893, Barnard and Karaman 1991, Buhl-Mortensen 1996). In the present study, the family was recorded from all areas except the Irminger Basin. Findings from the deeper waters around Iceland, however, were infrequent and restricted to few species (Raitt 1938, Stephensen 1940).

# Podoceridae Leach, 1814

# Figure 7e

In this study, 638 podocerids were identified from 11 of the 40 stations studied, with clusters in the waters south-west and south-east of Iceland. This diversity is almost certainly underrepresented, as some specimens were most likely identified as corophids. The Podoceridae have undergone major changes due to the work of Myers and Lowry (2003). The family presently includes eight accepted genera with ~ 100 species and subspecies, the vast majority belonging to the genus *Podocerus* (Horton et al. 2017). Most members of the Podoceridae inhabit temperate and warm waters and are bottom-living genera with depressed and cylindrical bodies; however, both *Xenodice* and *Neoxenodice* are primarily cold-water amphipods. Podocerids are often found as epifauna on macroalgae and large invertebrates such as sponges and ascidians. They are poor swimmers, with the main method of locomotion being crawling and climbing, with the abdomen flexed under the body (Laubitz 1979).

#### Photidae Boeck, 1871

#### Figure 7f

Photids were collected at 12 of the 40 stations studied located all around Iceland, excluding the Irminger Basin, at depths between 118 and 2749 m, with a total of 454 specimens. Worldwide, the Photidae contain 163 known species belonging to 17 genera (Horton et al. 2017). According to Stephensen (1933, 1940) and Palerud and Vader (1991), 13 photid species belonging to four genera were listed from the north eastern Atlantic and Norwegian Arctic (including Icelandic waters). With few exceptions, Photidae are known to live in littoral and sublittoral habitats reaching shallow to bathyal depths. In the North Atlantic, *Photis longicaudata* (Spence Bate, 1862) and *Photis reinhardi* Krøyer, 1842 construct short tubes of clay or detritus attached to a firm substratum forming dense aggregations along the seafloor (Enequist 1949).

# Unciolidae Myers & Lowry, 2003

Figure 7g

A total of 155 specimens of the family Unciolidae was recovered from ten of the 40 stations studied, in all areas and with a very wide depth range (118–2749 m). Unciolidae are comprised of 18 genera and are distributed worldwide in both cold and warm waters. There are two genera in the subfamily Unciolinae present in Nordic Seas, *Neohela* and *Unciola*. One of the largest and most conspicuous species is *Neohela monstrosa* (Boeck, 1861). It is common in the cold and deep waters of the Norwegian Sea from 300 to 2000 m, and is known to create burrows 10 cm deep and form dense populations on soft deep-sea sediments (Buhl-Mortensen et al. 2016). Another common unciolid, *Unciola planipes* Norman, 1867, is recorded from Skagerrak to north of Lofoten (Vader et al. 1997) and is found below 400 m on the outer parts of the Norwegian shelf (Buhl-Jensen 1986). Other *Unciola* species found in Nordic Seas include *U. crenatipalma* (Spence Bate, 1862) a southerly species not common in Norwegian waters, *U. leucopis* (Krøyer, 1845) and *U. petalocera* (Sars, 1876), which have a northern distribution, found rarely in the Barents Sea (Vader et al. 1997).

# Hyperiidea Milne Edwards, 1830

Figure 7h

Hyperiids were reported from 22 of the 40 stations studied, with a total of 134 specimens. The Hyperiidea is a diverse planktonic suborder of amphipods comprising almost 300 species in 76 genera (Horton et al. 2017). During the IceAGE sampling, specimens of the Hyperiidea were mostly found in low numbers (1–5 individuals per station). Specimens occurred in remarkably high numbers at two stations situated west of the Norwegian shelf break, in the Norwegian Channel, at around 1000 m. Hyperiids are often parasitic or commensal on gelatinous zooplankton (Laval 1980). The IceAGE sampling was carried out by means of an epibenthic sledge and the presence of high numbers of hyperiids caught above the seafloor, indicates their hyperbenthic feeding habits. These habits may be frequent and Vinogradov (1999b) has reported swarms of Arctic *Themisto* feeding on particles on the deep-sea floor. Hyperiids seem to be commonly occurring throughout the Norwegian Channel and were found in high numbers at around 2700 m depth in the Iceland Basin. All specimens were recovered from depths greater than 600 m.

# **Statistical Analysis**

Within the benthic deep-sea invertebrate assemblages, amphipods are an abundant and diverse group. Worldwide around 10,000 species are described, about 80% of

which are marine (Horton et al. 2017). As the most abundant and diverse crustacean order in the marine benthos, the determination of IceAGE amphipod specimens provided urgently needed baseline data to understand the scale of existing collections and for future studies in the North Atlantic and Nordic seas.

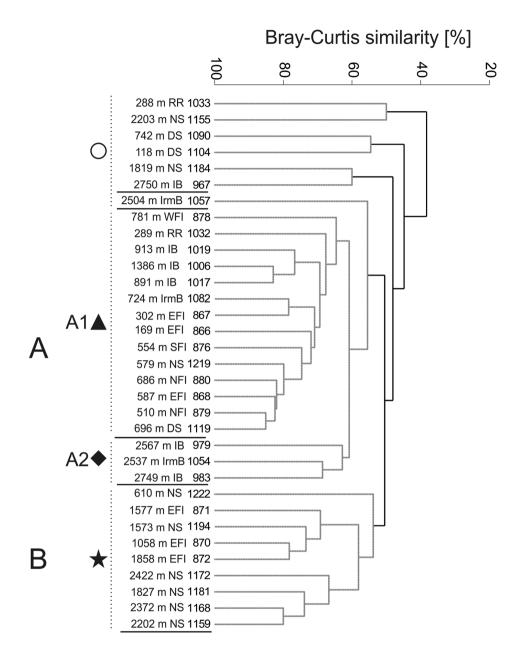
# Family level data

Similarity analysis yielded two larger groups of samples, of which one (A) is further divided into two subclusters (Figure 8). The subcluster A1 (65% similarity) contains mostly shallower samples, 169 to 913 m (and one deeper station from 1386 m), from Irminger Basin, Reykjanes Ridge, Iceland Basin and north of the Faroe Islands. These samples are characterised by a high diversity with all 37 amphipod groups recorded. The constant presence (71–100% frequency) of Ampeliscidae, Amphilochidae, Aoridae, Caprellidae, Dulichiidae, Ischyroceridae, Corophiida, Eusiridae, Liljeborgiidae, Lysianassoidea, Oedicerotidae, Pardaliscidae, Phoxocephalidae, Stegocephalidae, and Stenothoidae, is noted here. The shallower group is linked with a small cluster of three deep-water samples (2537–2567 m) collected in the Iceland and Irminger basins having 62% similarity. Compared to the shallower cluster, this group can be defined by the significant absence of two families, the Ischyroceridae and Liljeborgiidae, which were both a constant element in the shallower group.

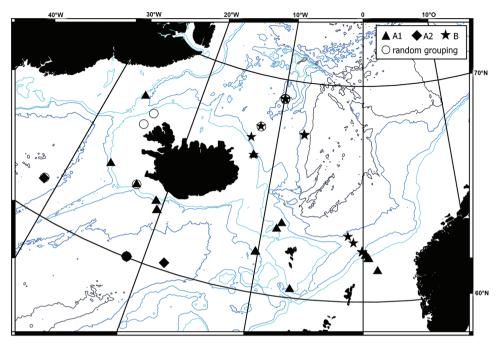
The second major group, cluster B (Figure 8), contains nine samples at 55% similarity from the Norwegian Sea and east of the Faroe Islands. It is a group of deep-sea samples, 1058 to 2422 m, again aligning with just one shallow sample from 600 m. Twenty-six taxa are found in cluster B, which is characterised by the presence of eight families: Amphilochidae, Calliopiidae, Hyperiopsidae, Lysianassoidea, Oedicerotidae, Pardaliscidae, Phoxocephalidae and Stegocephalidae. Compared to cluster A1, in cluster B, the Ampeliscidae, Dulichiidae, Ischyroceridae, Eusiridae, and Stenothoidae have much lower frequencies (between 11 and 44%).

Differences in family richness are also observed between cluster A1 and B. The mean number of families per sample is significantly higher in cluster A1 (Z = 3.951, p = 0.00007;  $21.4 \pm 3.6$ , min = 17, max = 30) compared to cluster B ( $11.2 \pm 1.8$ , min = 9, max = 14).

The spatial distribution of the clusters (Figure 9) can be associated with the hydrography of the region. The subcluster A1 consists of very widely distributed samples but their common factor is shallow depths (generally less than 1000 m). A similar pattern was observed for the anthuridean isopod *Calathura brachiata* (Stimpson, 1853) (Negoescu and Svavarsson 1997). This distribution can be linked to the warm surface current (North Atlantic Current) that comes from the south, in the Iceland Basin, divides, with one branch flowing around the Faroe islands, and the second branch encircling Iceland along its south and west coast (Ostmann et al. 2014). The subcluster A2 groups deeper stations from the Iceland and Irminger basins, separated by the Reykjanes Ridge. The lack of a barrier effect has already been observed for other peracarids, including Amphipoda (Svavarsson 1997, Negoescu and Svavarsson 1997, Brix et al. 2014b, Jażdżewska et al.



**Figure 8.** Dendrogram of samples for the family level data (Bray-Curtis similarity, group average grouping method and presence/absence transformed data). Abbreviations: RR - Reykjanes Ridge, NS - Norwegian Sea, DS - Denmark Strait, IB - Iceland Basin, IrmB - Irminger Basin, WFI - west off Faroe Islands, EFI - east off Faroe Islands, SFI - South of Faroe Islands, NFI - North of Faroe Islands. (Grey spotted lines indicate the samples that cannot be significantly differentiated by SIMPROF.) Regions are named based on the habitats defined by Meißner et al. (2014).



**Figure 9.** The spatial distribution of the clusters can be associated with the hydrography of the region. Symbols of the clusters from figure 8 are plotted on the station map.

2018). In the case of subcluster A2 (see Figure 9), the Iceland Scotland Overflow Water, which is a deep-water, cold current moving from north east into the Iceland Basin and later flowing along the Reykjanes Ridge into the Irminger Basin seems to be responsible for shaping the observed assemblage (Ostmann et al. 2014). Finally, the third group recognised consists of deep (middle and deep bathyal) samples from the Norwegian Sea and the east Faroe Islands and may be associated with cold Norwegian Sea deep water (Ostmann et al. 2014). The samples of cluster B have lower diversity in comparison to subcluster A1 and similar differences between Norwegian Sea and northernmost part of North Atlantic Ocean were observed previously for Isopoda (Svavarsson 1997).

# Species level data (Amphilochidae and Oedicerotidae)

# Figure 10-14

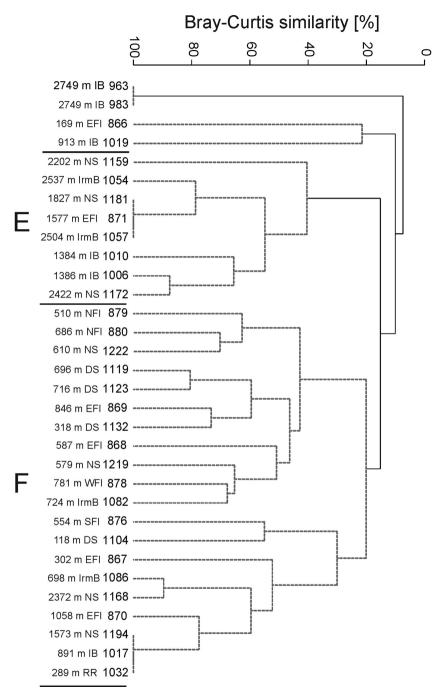
For the IceAGE Amphilochidae, similarity analysis demonstrated two larger groups of samples both at relatively low levels of similarity (Figure 10). Amphilochid cluster E, (40% similarity), groups deep-sea samples from different locations (Norwegian Sea, Irminger Basin, and Iceland Basin), and is characterised by a low diversity and dominated by *Amphilochus anoculus* Tandberg & Vader, 2018 (Tandberg and Vader 2018). Amphilochid cluster

F (21% similarity) contains mostly shallower samples, 118 to 891 m, in alignment with three deeper samples from 1058 to 2372 m, from various locations. Amphilochid cluster F is dominated by *Amphilochus tenuimanus* Boeck, 1871 and *Amphilochus manudens* Spence Bate, 1862. All 13 species of Amphilochidae were found in the samples forming this cluster.


In the analysis of Amphilochidae from BIOICE (Figure 11), the similarity analysis yielded two larger clusters at low levels of similarity (cluster H – 30% similarity and cluster I – 15% similarity), both containing samples from a similar depth range (from 63 to 772 m) and one smaller group of samples, amphilochid cluster G, collected in a deeper area 1048 to 1407 m and a single sample from 776 m. Amphilochid cluster G (100% similarity), is characterised by the consistent presence of one species *Amphilochopsis hamatus* Stephensen, 1925. Amphilochid cluster H is characterised by high abundance and frequency of *Amphilochus manudens* and *Amphilochus tenuimanus*, while amphilochid cluster I is dominated by *Gitanopsis arctica* Sars, 1892. BIOICE and IceAGE Amphilochidae were analysed in two different datasets due to different abiotic information between the two projects. Overall, the BIOICE amphilochid cluster H corresponds with the IceAGE amphilochid cluster F, while BIOICE amphilochid cluster G is consistent with IceAGE Amphilochidae cluster E (Figure 11), where the depth ranges and common species are the same. Thus, both datasets do show the same pattern.

Although *Gitana* was recorded as a deep and cold-water associated genus in the IceAGE samples, it is known to occur commonly at shallow depths in the North Sea (Beermann and Franke 2011) and the Mediterranean Sea (Krapp-Schickel 1982). However, an affinity with deep and cold water is recognised for the very widely distributed new species *Amphilochus anoculus* (Tandberg and Vader 2018) and *Amphilochopsis hamatus*. *Amphilochus manudens* seems to be limited to the upper 1000 m, with conspicuous abundance at all stations from both BIOICE and IceAGE samples from south-west of the Reykjanes Peninsula (Figure 13). The most abundant amphilochid species, *Amphilochus tenuimanus*, was sampled mainly from shallow waters to the shelf edge (139–905 m, with one record from 1384 m). It is worth highlighting, however, the distinct possibility that *Amphilochus manudens* might be a cryptic species complex (Jażdżewska et al. 2018, Tandberg and Vader 2018).


More detailed analysis of the family Oedicerotidae yields two weakly marked clusters at low levels of similarity (cluster C – 19%, cluster D – 4%; Figure 12). Overall, distribution patterns observed for the Oedicerotidae reflected those seen for the higher family-level analysis. In oedicerotid cluster C there is a subcluster of deep-sea samples collected in the Norwegian Sea (C1 - at 62% similarity). This oedicerotid cluster C1 largely corresponds with the family level cluster B. Samples from oedicerotid subcluster C1 are dominated by *Paroediceros curvirostris* (Hansen, 1888), *Deflexilodes tenuirostratus* (Boeck, 1871), *Arrhis phyllonyx* (Sars M, 1858) and *Paroediceros propinquus* (Göes, 1866). Shallower samples are grouped in the oedicerotid cluster D but are also spread across various other subclusters. Oedicerotid cluster D samples are consistently from the continental shelf depths, 118 to 587m, but notably from different regions (Iceland Basin, Reykjanes Ridge, Denmark Strait, north of Faroe Islands). Oedicerotid cluster D is dominated by *Synchelidium haplocheles* (Grube, 1864) and *Monoculodes pallidus* Sars,



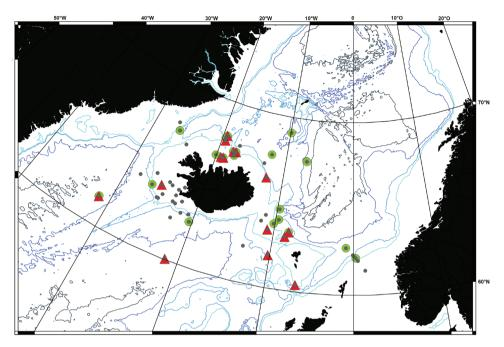
**Figure 10.** Dendrogram of samples for the Amphilochidae (Bray-Curtis similarity, group average grouping method standardised and square root transformed data). RR - Reykjanes Ridge, NS - Norwegian Sea, DS - Denmark Strait, IB - Iceland Basin, IrmB - Irminger Basin, WFI - west off Faroe Islands, EFI - east off Faroe Islands, SFI - South of Faroe Islands, NFI - North of Faroe Islands. Grey spotted lines indicate the samples that cannot be significantly differentiated by SIMPROF.



**Figure 11.** Amphilochidae BIOICE Dendrogram of samples for the Amphilochidae collected during BIOICE project (Bray-Curtis similarity, group average grouping method standardised and square root transformed data). Grey spotted lines indicate the samples that cannot be significantly differentiated by SIMPROF.



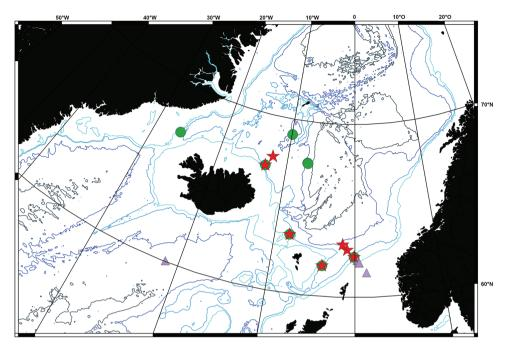
**Figure 12.** Dendrogram of samples for the Oedicerotidae (Bray-Curtis similarity, group average grouping method standardised and square root transformed data). Abbreviations: RR - Reykjanes Ridge, NS - Norwegian Sea, DS - Denmark Strait, IB - Iceland Basin, IrmB - Irminger Basin, WFI - west off Faroe Islands, EFI - east off Faroe Islands, SFI - South of Faroe Islands, NFI - North of Faroe Islands. Grey spotted lines indicate the samples that cannot be significantly differentiated by SIMPROF.



**Figure 13.** Amphilochidae found at BIOICE and IceAGE stations plotted together (grey circles) with the distribution of *Gitana abyssalis* (red triangle) and *Amphilochus tenuimanus* (green circle) at these stations.

1892. This cluster is also typified by the absence of four species which were dominant in oedicerotid cluster C, namely *Paroediceros curvirostris, Deflexilodes tenuirostratus, Arrhis phyllonyx*, and *Paroediceros propinquus*. Eleven of the 21 species of Oedicerotidae have abundances between one and five individuals in the samples.

In assessing the Oedicerotidae species distribution patterns within the IceAGE material (for examples see Figure 14), a more diverse species assemblage is apparent in the northern sampling localities. The two species of Westwoodilla, W. caecula (Spence Bate, 1857) and W. megalops (Sars, 1883) were present in Norwegian Channel only, as were both species of Synchelidium, although S. intermedium Sars, 1892 was represented by only eleven specimens across two sites. Deflexilodes subnudus (Norman, 1889) (Monoculodes falcatus) was present at a single Norwegian Channel site with 17 specimens. Monoculoides packardi Boeck, 1871 was recorded at three sites only in the Norwegian Channel, again with one sample represented by a single specimen. A total of 72 specimens were recorded across two regions, the Norwegian Channel and Denmark Strait, for Deflexilodes tenuirostratus (Boeck, 1871). A similar split between the Norwegian Channel and Denmark Strait was seen for 217 individuals of Paroediceros curvirostratus (Hansen, 1888), yet one of the two Norwegian Channel sites had the majority of individuals, with 110 specimens, while the second site had just three specimens. In the Denmark Strait sites, P. curvirostratus specimens were more evenly spread across sites. Paroediceros propinguus (Goës, 1866) and Arrhis phyllonyx (Sars M., 1858)



**Figure 14.** Distribution of selected Oedicerotidae species showing different distribution patterns: *Arrhis phyllonyx* (green circle), *Synchelidium haplocheles* (lilac triangle), *Paroediceros curvirostris* (red star).

were present across the Norwegian Channel and Iceland-Faroe Ridge, as well as the Denmark Strait to Norwegian Sea (Figure 14). *Arrhis phyllonyx* also showed high numbers of individuals (42 specimens) at a single Norwegian Channel station, considering a total of 74 specimens reported across all stations.

Oedicerotidae genera and species have the highest diversity in the North Atlantic. As the family has not received intensive study in other regions, with the exception of the north east Pacific, it is difficult to know if this is a biodiverse region for Oedicerotidae or an artefact of taxonomic treatment. Generic level review would be meaningful to address the taxonomic errors in the literature and to better understand relationships where few characters separate groups (Barnard and Karaman 1991). In most genera a full complement of subadult, male, and female specimens have not been assessed, and this is problematic for defining generic level characters, i.e., Bathymedon (Just 1980). The distinction between intra- and interspecific variation is not well studied. Some authors accept a 0.1 variation in ratios as an acceptable species-level character even when less than five individuals were available for study and large sample sizes show high degree of overlap and standard error (Jansen 2002). The position of the eye(s) and shape of the rostrum is cited as having high intraspecific variability, e.g., the widely reported Westwoodilla caecula, while rostrum shape and size is also used to separate species of Westwoodilla (Jansen 2002). The family would benefit from a holistic generic and species level review to more adequately represent evolutionary relationships.

# General findings

The shelf-edge, especially in the Norwegian Channel, is particularly diverse. One possibility for this might be that the two northbound water masses (deep and cold, shallow and warm) mix in this zone, making possible habitats and more abundant food sources for a larger and more diverse set of species. The diversity maximum for gastropod molluscs was found to be between 400 and 450 m (Høisæter 2010). Høisæter's data (2010) for gastropods showed a very similar pattern reported from the Faroe Channel, but with a maximum diversity 200 m deeper along the Norwegian slope close to the Norwegian Channel (North Sea Fan). This zone coincides with a high fluctuation in temperature, where both, positive and negative values, were observed, indicating a varying depth of thermocline. This diversity peak was previously interpreted as an overlap of the upper and lower assemblages (Gage 2004). The factors structuring bathymetric patterns in different ocean basins and slopes may differ from those affecting other taxa in the same area.

While substantial parts of Arctic waters north of Iceland, as well as the North Atlantic south of Iceland, belong to the deep sea, reaching below 3000 m on the abyssal plains, the BIOICE dataset includes only a few stations at these depths. The dataset used here contains several samples below 1000 m. The Icelandic shallow water fauna is well documented, particularly for crustaceans (Sars 1890–1895, Svavarsson 1997, Svavarsson et al. 1993) though information declines with depth. In the case of peracarid crustaceans, in the Arctic Ocean the numbers of individuals of each species is high, while overall diversity is low. Conversely, for the North Atlantic Isopoda, diversity is high, while the number of individuals per species is comparably low (Svavarsson et al. 1993). Svavarsson et al. (1993) demonstrated considerable differences in recent isopod faunal characteristics between the shallow and deep waters North of Iceland. Here, the number of species declines by 50% at 1000 m and to one third of species at depths greater than 2000 m. The degree of Arctic endemism is seen to increase with depth.

Other groups show similar depth patterns. In the case of deep-sea prosobranchs from the North Atlantic (Porcupine Seabight and Abyssal Plain) Olabarria (2006) found depth to be a significant predictor of diversity with rates of species succession increasing rapidly with increasing depth, indicating four possible depths of faunal turnover: 700; 1600; 2800 and 4100 m. The study of Olabarria (2006) was based on data from 71 epibenthic sledge samples between 150 and 4915 m. The turnover depths differed from other taxa in the Porcupine Basin and also from other areas which would indicate a lack of global consistency in such depth-related diversity patterns. The decrease in diversity observed by Olabarria (2006) correlates with the permanent thermocline from about 600 to 1400 m. Rex (1981) and Etter and Rex (1990) found diversity maxima at depths between 2000 to 3000 m for polychaetes, gastropods, protobranchs, and cumaceans. Paterson and Lambshead (1995) found diversity maxima at around 1800 m for polychaetes at the Hebridian Slope. Flach and Bruin (1999) observed increasing diversity with increasing depth in molluscs. On the Scottish Slope macrozoobenthos diversity is low at 400 m and highest at around 1400 m (Bett 2001).

The unimodal relationship between diversity and depth with a peak at intermediate depths (2000–3000 m) is not universal and particular abiotic processes can modify the trend (Ramirez-Llodra et al 2010). A recent global biogeography "Global Open Ocean and Deep Seabed" (GOODS) describes 37 benthic provinces divided into four depth ranges (Ramirez-Llodra et al. 2010).

#### **Conclusions**

The sorting effort of two workshops on IceAGE expedition material has enabled the identification of more than 20,000 amphipod specimens to the family level from Icelandic and adjacent waters. Several families were identified further to species level. Distribution maps of occurrences have been provided in a preliminary investigation of regional amphipod family distributions. Statistical analyses at the family level revealed a depth related pattern, which was supported by species level data for two abundant families in the samples, the Amphilochidae and Oedicerotidae. In all three datasets (family level, Oedicerotidae and Amphilochidae) diversity was highest at slope depths where due to upwelling effects, cold water mixes with warmer water and phytoplankton/zooplankton are more abundant, supporting previous hypotheses that thermoclines play an important role in shaping species diversity and distribution patterns in the Icelandic benthic ecosystem (Høisæter 2010).

# **Acknowledgements**

Financial support was given from the Volkswagenstiftung "Forschung in Museen" to organise the first sorting workshop in Wilhelmshaven July 2016. The second workshop in Spała (Poland) was organised with the support from the internal funds of the University of Lodz and the enthusiasm of all travelling experts. This paper would not be in this special Issue of ZooKeys without the support of the Volkswagenstiftung. Special thanks go to Antje Fischer, who always offered her technical support to solve all issues looking out for vials in the storage rooms and made specimens available to all experts involved at any time. Technical help was also provided by Karen Jeskulke solving all database issues and requests. Leon Kobe did his school practical days during the workshop in Wilhelmshaven and was a great help organizing the workshop as well as Charlotte Brenneken, who provided her student helper assistance in database entries of sorting protocols during this workshop. We thank all workshop participants who could not contribute to paper writing for their participation and sorting effort during the workshops, namely Stas Malavin, Paulina Debiec and Josh Hatton. Without the enthusiasm of Magda Błażewicz and her team the second workshop in Spała would not have been possible. Species level identification for Oedicerotidae and Amphilochidae was enabled by the Volkswagenstiftung allowing Anne-Nina Lörz, Bente Stransky, and Saskia Brix to invite the specialists for these groups to the DZMB Hamburg for research visits in April

2017 (Lauren Hughes and Ed Hendrycks) and June and August 2017 (Anne Helene S. Tandberg). Travel funds for Tammy Horton were provided by the EU ATLANTOS program. This project has received funding from the European Union's Horizon 2020 research and innovation programme under grant agreement no 633211. Alan Myers is thanked for his helpful and constructive review comments on our manuscript.

#### References

- Alldredge AL, King JM (1977) Distribution, abundance, and substrate preferences of demersal reef zooplankton at Lizard Island Lagoon, Great Barrier Reef. Marine Biology 41(4): 317–333. https://doi.org/10.1007/BF00389098
- Amsler MO, Mclintock JB, Amsler CD, Angus RA, Baker BJ (2009) An evaluation of sponge-associated amphipods from the Antarctic Peninsula. Antarctic Science 21(6): 579–589. https://doi.org/10.1017/S0954102009990356
- Ariyama H (2016) Five species of the family Cyproideidae (Crustacea: Amphipoda) from Japan, with the description of a new genus and two new species. Zootaxa 4097(3): 301–331. https://doi.org/10.11646/zootaxa.4097.3.1
- Azman BAR (2009) Cyproideidae. In: Lowry JK, Myers AA (Eds) Benthic Amphipoda (Crustacea: Peracarida) of the Great Barrier Reef, Australia. Zootaxa 2260: 380–392.
- Bachelet G, Dauvin JC, Sorbe JC (2003) An updated check-list of marine and brackish water Amphipoda (Crustacea, Peracarida) of the southern Bay of Biscay. Cahiers de Biologie Marine 44: 121–151.
- Barnard JL (1961) Gammaridean Amphipoda from depths of 400–6000 meters. Galathea Report 5: 23–128. [figs 1–83]
- Barnard JL (1972a) A review of the family Synopiidae (= Tironidae), mainly distributed in the deep-sea (Crustacea, Amphipoda). Smithsonian Contributions to Zoology 124: 1–94. https://doi.org/10.5479/si.00810282.124
- Barnard JL (1972b) Gammaridean Amphipoda of Australia, Part I. Smithsonian Contributions to Zoology 103: 1–333. https://doi.org/10.5479/si.00810282.103
- Barnard JL (1973) Deep-sea Amphipoda of the genus *Lepechinella* (Crustacea). Smithsonian Contributions to Zoology 133: 1–32. https://doi.org/10.5479/si.00810282.133
- Barnard JL (1974) Gammaridean Amphipoda of Australia. Part. II Smithsonian Contributions to Zoology 139: 1–148. https://doi.org/10.5479/si.00810282.139
- Barnard JL, Karaman G (1991) The families and genera of marine Gammaridean Amphipoda (except marine Gammaroids). Records of the Australian Museum 13(1–2): 1–866.
- Barnard KH (1916) Contributions to the crustacean fauna of South Africa (5) The Amphipoda. Annals of the South African Museum 15: 105–302. [pls 26–28]. https://doi.org/10.5962/bhl.title.10646
- Beermann J, Franke HD (2011) A supplement to the amphipod (Crustacea) species inventory of Helgoland (German Bight, North Sea): indication of rapid recent change. Marine Biodiversity Records 4(e41): 1–15. https://doi.org/10.1017/S1755267211000388

- Bellan-Santini D, Dauvin JC (1988) Elements de synthese sur les *Ampelisca* du Nord-Est Atlantique. Crustaceana supplement 13: 20–60.
- Bellan-Santini D, Dauvin JC (1997) Ampeliscidae (Amphipoda) from Iceland with a description of a new species (Contribution to the BIOICE Research Program. Journal of Natural History 31: 1157–1173. https://doi.org/10.1080/00222939700770621
- Bellan-Santini D, Dauvin JC (2008) Contribution to knowledge of the genus *Haploops*, a new location for *Haploops lodo* (Crustacea: Amphipoda: Ampeliscidae) from the bathyal North Atlantic Ocean with a complement to the description of the species. Journal of Natural History 42(13–14): 1064–1077.
- Bellan-Santini D, Thurston MH (1996) Amphipoda of the hydrothermal vent salong the mid-Atlantic Ridge. Journal of Natural History 30(8): 685–702. https://doi.org/10.1080/00222939600770381
- Berge J (2003) The taxonomy of the amphipod genus *Stilipes* (Crustacea: Amphipoda: Stilipedidae), with description of one new species. Organisms Diversity & Evolution 316: 1–10. [electronic supplement]
- Berge J, Vader W (1997) Stegocephalid (Crustacea, Amphipoda) species collected in the BIO-FAR and BIOICE programmes. Sarsia 82: 347–370. https://doi.org/10.1080/00364827. 1997.10413662
- Bett BJ (2001) UK Atlantic Margin Environmental Survey: introduction and overview of bathyal benthic ecology. Continental Shelf Research 21: 917–956. https://doi.org/10.1016/ S0278-4343(00)00119-9
- Birstein YA, Vinogradov ME (1962) Notes on the family Pardaliscidae (Amphipoda) with the description of a new genus. Crustaceana 3: 249–258. https://doi.org/10.1163/156854062X00490
- Błażewicz-Paszkowycz M, Jennings RM, Jesulke K, Brix S (2014) Discovery of swimming males of Paratanaoidea (Tanaidacea). Polish Polar Research 35(2):415–453. https://doi.org/10.2478/popore-2014-0022
- Boeck A (1861) Bemerkninger angaaende de ved de norske Kyster forekommende Amphipoder. Forhandlinger ved de Skandinaviske Naturforskeres. Mode Kiobenhavn 8–14 Juli 1860(8): 631–677.
- Boeck A (1871) Crustacea amphipoda borealia et arctica. Forhandlinger i Videnskabs-Selskabet i Christiania 1870: 83–280.
- Bonnier J (1896) Édriophthalmes. In: Koehler R (Ed.) Résultats scientifiques de la campagne du "Caudan" dans le Golfe de Gascogne. Edriophthalmes. Annales de l' Université de Lyon 26: 527–689. [pls 28–40]
- Bousfield EL (1978) A revised classification and phylogeny of amphipod crustaceans. Transactions of the Royal Society of Canada (Series 4) 16: 343–390.
- Bousfield EL (1982) Amphipoda. In: Parker SP (Ed.) Synopsis and classification of living organisms. MC Graw Hill Book Company, New York, 254–294.
- Bousfield EL, Hendrycks EA (1994) A revision of the family Pleustidae (Amphipoda: Gammaridea). Part 1. Systematics and biogeography of component subfamilies. Amphipacifica 1(1): 17–57.

- Bousfield EL, Hendrycks EA (1995) The amphipod superfamily Eusiroidea in the North American Pacific region. I. Family Eusiridae: systematics and distributional ecology. Amphipacifica 1(4): 3–59.
- Bousfield EL, Hendrycks EA (1997) The amphipod superfamily Eusiroidea in the North American Pacific Region. II. Family Calliopiidae. Systematics and distributional ecology. Amphipacifica 2(3): 3–66.
- Bousfield EL, Kendall JA (1994) The amphipod superfamily Dexaminoidea on the North American Pacific coast; families Atylidae and Dexaminidae: systematics and distributional ecology. Amphipacifica 1(3): 3–66.
- Bovallius C (1886) Amphipoda Synopidea. Acta Society Upsala, series 3, 13(9): 1–33. [3 pls]
- Brandt A (1993) Composition, abundance, and diversity of peracarid crustaceans on a transect of the Kolbeinsey Ridge, north of Iceland. Polar Biology 13: 565–576. https://doi.org/10.1007/BF00236399
- Brandt A (1997a) Abundance, diversity and community patterns of epibenthic- and benthic-boundary layer peracarid crustaceans at 75°N off East Greenland. Polar Biology 17: 159–174. https://doi.org/10.1007/s003000050118
- Brandt A (1997b) Biodiversity of peracarid crustaceans (Malacostraca) from the shelf down to the deep Arctic Ocean. Biodiversity and Conservation 6: 1533–1556. https://doi.org/10.1023/A:1018318604032
- Brandt A, Brenke N, Andres H-G, Brix S, Guerrero-Kommritz J, Mühlenhardt-Siegel U, Wägele J-W (2005) Diversity of peracarid crustaceans (Malacostraca) from the abyssal plain of the Angola Basin. Organisms, Diversity and Evolution 5: 105–112. https://doi.org/10.1016/j.ode.2004.10.007
- Brandt A, Elsner N, Brenke N, Golovan O, Malyutina MV, Riehl T, Schwabe E, Würzberg L (2013) Epifauna of the Sea of Japan collected via a new epibenthic sledge equipped with camera and environmental sensor systems. Deep Sea Research Part II: Topical Studies in Oceanography 86: 43–55. https://doi.org/10.1016/j.dsr2.2012.07.039
- Brandt A, Elsner N, Malyutina MV, Brenke N, Golovan OA, Lavrenteva A, Rhiel T (2015) Abyssal macrofauna of the Kuril-Kamchatka Trench area (Northwest Pacific) collected by means of a camera-epibenthic sledge. Deep-Sea Research II 111: 175–187. https://doi. org/10.1016/j.dsr2.2014.11.002
- Brandt A, Piepenburg D (1994) Peracarid crustacean assemblages of the Kolbeinsey Ridge, north of Iceland. Polar Biology 14: 97–105. https://doi.org/10.1007/BF00234971
- Brandt A, Vassilenko S, Piepenburg D, Thurston M (1996) The species composition of the Peracarida fauna (Crustacea, Malacostraca) of the NE water Polynya (Greenland). Meddelelser om Grönland. Bioscience 44: 1–31.
- Bray JR, Curtis JT (1957) An ordination of the upland forest communities of southern Wisconsin. Ecological Monographs 27: 325–349. https://doi.org/10.2307/1942268
- Brenke N (2005) An epibenthic sledge for operations on marine soft bottom and bedrock. Marine Technology Society Journal 39(2): 10–21. https://doi.org/10.4031/002533205787444015
- Brix S, Meißner K, Stransky B, Halanych KM, Jennings RM, Kocot K, Svavarsson J (2014a) The IceAGE project – a follow up of BIOICE. Polish Polar Research 35(2): 141–150.

- Brix S, Svavarsson J (2010) Distribution and diversity of desmosomatid and nannoniscid isopods (Crustacea) on the Greenland–Iceland–Faeroe Ridge. Polar Biology 33(4): 515–530. https://doi.org/10.1007/s00300-009-0729-8
- Brix S, Svavarsson J, Leese F (2014b) A multi-gene analysis reveals multiple highly divergent lineages of the isopod *Chelator insignis* (Hansen, 1916) south of Iceland. Polish Polar Research 35 (2): 225–242. https://doi.org/10.2478/popore-2014-0015
- Brix S, Stransky B, Malyutina M, Pabis K, Svavarsson J, Riehl T (in review) Distributional patterns of isopods (Crustacea) in Icelandic and adjacent waters. Marine Biodiversity.
- Buchholz R (1874) Die zweite deutsche Nordpolarfahrd in den Jahren 1869 und 1870 unter Führung des Kapitan Koldewey. Svenska Vetenskaps-akademiens Handlingar 2, 8: 262–270; 294–338.
- Buhl-Jensen L (1986) The benthic amphipod fauna of the west-Norwegian continental shelf compared with the fauna of five adjacent fjords. Sarsia 71: 193–208. https://doi.org/10.1 080/00364827.1986.10419690
- Buhl-Mortensen L (1996) Amphipod fauna along an offshore-fjord gradient. Journal of Natural History 30(1): 23–49. https://doi.org/10.1080/00222939600770031
- Buhl-Mortensen L, Olafsdottir SH, Buhl-Mortensen P, Burgos JM, Ragnarsson SA (2015a) Distribution of nine cold-water coral species (Scleractinia and Gorgonacea) in the cold temperate North Atlantic: effects of bathymetry and hydrography. Hydrobiologia 759: 39–61. https://doi.org/10.1007/s10750-014-2116-x
- Buhl-Mortensen L, Buhl-Mortensen P, Dolan MF, Holte B (2015b) The MAREANO programme—A full coverage mapping of the Norwegian off-shore benthic environment and fauna. Marine Biology Research 11(1): 4–17. https://doi.org/10.1080/17451000.2014.952312
- Buhl-Mortensen L, Tandberg AH, Buhl-Mortensen P, Gates AR (2016) Behaviour and habitat of *Neohela monstrosa* (Boeck 1861) (Amphipoda, Corophiida) in Norwegian Sea deep water, Journal of Natural History 50: 323–337. https://doi.org/10.1080/00222933.2015.1062152
- Caine EA (1989) Relationship between wave activity and robustness of caprellid amphipods. Journal of Crustacean Biology 9: 425–431. https://doi.org/10.2307/1548567
- Campean AJ, Coleman CO(2017) A new species of *Sicafodia* Just, 2004 (Crustacea, Amphipoda, Sicafodiidae) from the North Atlantic. Mar Biodiv. https://doi.org/10.1007/s12526-017-0635-1
- Chevreux E (1899) Sur deux espèces géantes d'amphipodes provenant des campagnes du yacht Princesse Alice. Bulletin de la Société Zoologique de France 24: 152–158. [figs 1–6] htt-ps://doi.org/10.5962/bhl.part.24435
- Chevreux E (1908) Diagnosiss d'Amphipodes nouveaux provenant des Campagnes de la Princesse-Alice dans l'Atlantique Nord. Bulletin de la Société Zoologique de France 121: 1–15.
- Clarke KR, Gorley RN (2015) Primer v7: User Manual/Tutorial. Primer-E Ltd, Plymouth, 296 pp.
- Coleman O (2015) Taxonomy in times of the taxonomic impediment Examples from the community of experts on amphipod crustaceans. Journal of Crustacean Biology 35(6): 729–740. https://doi.org/10.1163/1937240X-00002381
- Coleman CO, Barnard JL (1991) Revision of Iphimediidae and similar families (Amphipoda: Gammaridea). Proceedings of the Biological Society of Washington 104: 253–268.

- Corbari L, Sorbe J-C (2017) First observations of the behaviour of the deep-sea amphipod *Dulichiopsis dianae* sp. nov. (Senticaudata, Dulichiidae) in the vicinity of the hydrothermal vent site TAG (Mid-Atlantic Ridge). Marine Biodiversity. https://doi.org/10.1007/s12526-017-0788-y
- Cummings VJ, Thrush SF, Hewitt JE, Turner SJ (1998) The influence of the pinnid bivalve *Atrina zelandica* (Gray) on benthic macroinvertebrate communities in soft-sediment. Journal of Experimental Marine Biology and Ecology 228: 227–240. https://doi.org/10.1016/S0022-0981(98)00028-8
- d'Udekemd'AcozC(2006) On a new *Melphidippa* species from Svalbard (Amphipoda, Melphidippidae). Crustaceana 79 (4): 489–499. https://doi.org/10.1163/156854006777554839
- d'Udekem d'Acoz C (2010) Contribution to the knowledge of European Liljeborgiidae (Crustacea, Amphipoda), with considerations on the family and its affinities. Bulletin de l'Institut Royal des Sciences naturelles de Belgique, Biologie 80: 127–259.
- d'Udekem d'Acoz C (2012) On the genus *Halirages* (Crustacea, Amphipoda), with the description of two new species from Scandinavia and Arctic Europe. European Journal of Taxonomy. Muséum national d'Histoire naturelle: Paris 2012(7): 1–32. https://doi.org/10.5852/ejt.2012.7
- d'Udekem d'Acoz C, Vader W, Legezinska J (2007) On a new diminutive *Rhachotropis* species from the North Sea, with a key to European *Rhachotropis* (Crustacea, Amphipoda, Eusiridae). Bollettino del Museo Civico di Storia Naturale di Verona 31: 31–49.
- Dana JD (1849) Synopsis of the genera of Gammaracea. The American Journal of Science and Arts Series 2, 8(22): 135–140.
- Dana JD (1852) On the classification on the Crustacea Choristopoda or Tetradecapoda. American Journal of Science and Arts Series 2, 14(appendix): 297–316.
- Dana JD (1853) Crustacea. Part II. United States Exploring during years 1838–1842 under the command of Charles Wilkes, USN: 689–1618. [atlas of 1696 plates]
- Dauby P, Scailteur Y, De Broyer C (2001) Trophic diversity within the eastern Weddell Sea amphipod community. Hydrobiologia 443: 69–86. https://doi.org/10.1023/A:1017596120422
- Dauvin JC (1996) Ampeliscidae from the Faroe Islands. Contribution to the Biofar programme. Bolletino del Museo Civico di Storia Naturale di Verona 20(1): 47–60.
- Dauvin JC, Sorbe JC (1995) Suprabenthic amphipods from the southern margin of the Cap-Ferret canyon (Bay of Biscay, northeastern Atlantic Ocean): abundance and bathymetric distribution. Polskie Archiwum Hydrobiologii 42: 441–460.
- Dauvin JC, Sorbe JC, Weppe A, Guðmundsson G (2012) Diversity and zoogeography of Icelandic deep-sea Ampeliscidae (Crustacea: Amphipoda). Deep Sea Research Part I 68: 12–23. https://doi.org/10.1016/j.dsr.2012.04.013
- Dayrat B (2005) Towards integrative taxonomy. Biological Journal of the Linnean Society 85(3): 407–415. https://doi.org/10.1111/j.1095-8312.2005.00503.x
- De Broyer C, Chapelle G, Duchesne PA, Munn R, Nyssen F, Scailteur Y, van Roozendael F, Dauby P (2003) Structural and ecofunctional biodiversity of the amphipod crustacean benthic taxocenoses in the Southern Ocean. Belgian Scientific Research Programme on the Antarctic, phase 4: 1–58.

- Elizalde M, Sorbe JC, Dauvin JC (1993) Las comunidades suprabentónicas batiales del golfo de Vizcaya (margen sur del cañón de Cap-Ferret: composición faunística y estructura). Publicaciones especiales del Instituto Español de Oceanografía 11: 247–258.
- Enequist P (1949) Studies on the soft-bottom amphipods of the Skagerrak. PhD thesis, Zoologiska bidrag från Uppsala 28: 297–492.
- Etter R, Rex M (1990) Population differentiation decreases with depth in deep-sea gastro-pods. Deep Sea Research Part A 37(8): 1251–1261. https://doi.org/10.1016/0198-0149(90)90041-S
- Fabricius O (1780) Fauna Groenlandica: systematice sistens animalia Groenlandiae occidentalis hactenus indagata, quoad nomen specificum, triviale, vernaculumque: synonyma auctorum plurium, descriptionem, locum, victum, generationem, mores, usum, capturamque singuli, prout detegendi occasio fuit: maximaque parte secundum proprias observationes. Impensis Ioannis Gottlob Rothe.
- Flach E, de Bruin W (1999) Diversity patterns in macrobenthos across a continental slope in the NE Atlantic. Journal of Sea Research 42(4): 303–323. https://doi.org/10.1016/S1385-1101(99)00034-9
- Forward RB (1986) Behavioral responses of a sand-beach amphipod to light and pressure. Journal of Experimental Marine Biology and Ecology 102: 55–74. https://doi.org/10.1016/0022-0981(86)90126-7
- Frutos I, Sorbe JC (2014a) Bathyal suprabenthic assemblages from the southern margin of the Capbreton Canyon ("Kostarrenkala" area), SE Bay of Biscay. Deep-Sea Research II 104: 291–309. https://doi.org/10.1016/j.dsr2.2013.09.010
- Frutos I, Sorbe JC (2014b) A new bathyal suprabenthic *Stilipes* (Amphipoda: Stilipedidae: Stilipedinae) from the NE Atlantic Ocean. Fourteenth International Symposium on Oceanography of the Bay of Biscay, Bordeaux (France), June 2014, 54 pp.
- Gage JD (2004) Diversity in deep-sea benthic macrofauna: the importance of local ecology, the larger scale, history and the Antarctic. Deep Sea Research Part II 51(14): 1689–1708. https://doi.org/10.1016/j.dsr2.2004.07.013
- Goës A (1866) Crustacea Amphipoda maris Spetsbergiam alluentis, cum speciebus aliis arcticis enumerat. Ofversigt af Kongliga Vetenskaps-Akademiens Forhandlingar 8(1865): 517–536. [pls 36–41]
- Golovan OA, Błażewicz-Paszkowycz M, Brandt A, Budnikova LL, Elsner NO, Ivin VV, Lavrenteva AV, Malyutina MV, Petryashov VV (2013) Diversity and distribution of peracarid crustaceans (Malacostraca) from the continental slope and the deep-sea basin of the Sea of Japan. Deep-Sea Research II 86–87: 66–78. https://doi.org/10.1016/j.dsr2.2012.08.002
- Grube AE (1864) Die Insel Lussin und ihre Meeresfauna. Nach einem sechswochentlichen Aufenthalte. F. Hirt, Breslau, 116 pp. [1 pl.]
- Guerra-García JM (2001) Habitat use of the Caprellidea (Crustacea: Amphipoda) from Ceuta, North Africa. Ophelia 55: 27–38. https://doi.org/10.1080/00785236.2001.10409471
- Guerra-García JM (2003) Two new species of deep-water caprellids (Crustacea: Amophipoda) from northeastern Brazil. Cahiers de Biologie Marine 44: 171–184.

- Guerra-García JM (2004) Deep-sea Caprellidea (Crustacea, Amphipoda) from Azores with the description of three new species. Zoosystema 26(2): 235–362.
- Guerra-García JM, García-Gomez JC (2003) A new species of *Caprella* (Amphipoda, Caprellidea) from deep seawaters. Crustaceana 76: 581–590. https://doi.org/10.1163/156854003322316218
- Guerra-García JM, Sorbe JC, Frutos I (2008) A new species of *Liropus* (Crustacea, Amphipoda, Caprellidae) from the Le Danois bank (Southern Bay of Biscay). Organisms Diversity and Evolution 7: 1–12.
- Hansen HJ (1888) Malacostraca marina Groenlandiæ occidentalis. Oversigt over det vestlige Grønlands Fauna af malakostrake Havkrebsdyr. Videnskabelige Meddelelser fra den Naturhistoriske Forening i Kjøbenhavn, Aaret 1887 (series 4) 9: 5–226. [6 pls]
- Havermans C, Sonet G, d'Udekem d'Acoz C, Nagy ZT, Martin P, Brix S, Riehl T, Agrawal S, Held C (2013) Genetic and Morphological Divergences in the Cosmopolitan Deep-Sea Amphipod *Eurythenes gryllus* Reveal a Diverse Abyss and a Bipolar Species. PLoS ONE 8(9): e74218. https://doi.org/10.1371/journal.pone.0074218
- Heller C (1875) Die Crustaceen, Pycnogoniden und Tunicaten der k.k. österr.-ungar. Nordpol-Expedition. Denkschriften der Mathematisch-Naturwissenschaftlichen Classe der Kaiserlichen Akademie der Wissenschaften 35: 25–46. [pls 1–5]
- Hendrycks EA, Conlan KE (2003) New and unusual abyssal gammaridean Amphipoda from the north-east Pacific. Journal of Natural History 37(19): 2303–2368. https://doi.org/10.1080/00222930210138926
- Holman H, Watling L (1983) A revision of the Stilipedidae (Amphipoda). Crustaceana 44: 27–53. https://doi.org/10.1163/156854083X00037
- Holmes SJ (1908) The Amphipoda collected by the U.S. Bureau of Fisheries Steamer "Albatross" off the West Coast of North America, in 1903 and 1904, with descriptions of a new family and several new genera and species. Proceedings of the United States National Museum 35(1654): 489–543. [46 figs]
- Horton T, Thurston M (2013) *Hirondellea namarensis* (Crustacea: Amphipoda: Lysianassoidea: Hirondelleidae), a new deep-water scavenger species from the Mid-Atlantic Ridge. Marine Biology Research 9: 554–562. https://doi.org/10.1080/17451000.2012.749994
- Horton T, Lowry J, De Broyer C, Bellan-Santini D, Coleman CO, Daneliya M, Dauvin JC, Fišer C, Gasca R, Grabowski M, Guerra-García JM, Hendrycks E, Holsinger J, Hughes L, Jaume D, Jazdzewski K, Just J, Kamaltynov RM, Kim YH, King R, Krapp-Schickel T, LeCroy S, Lörz AN, Senna AR, Serejo C, Sket B, Tandberg AH, Thomas J, Thurston M, Vader W, Väinölä R, Vonk R, White K, Zeidler W (2017) World Amphipoda Database. http://www.marinespecies.org/amphipoda [2017-07-31]
- Høisæter T (2010) The shell-bearing, benthic gastropods on the southern part of the continental slope off Norway. Journal of Molluscan Studies 76(3): 234–244. https://doi.org/10.1093/mollus/eyq003
- Jamieson A (2015) The Hadal Zone. Life in the Deepest Oceans. Oxford University Press, 382 pp. https://doi.org/10.1017/CBO9781139061384
- Jansen T (2002) A taxonomic revision of *Westwoodilla Bate*, 1862 (Crustacea: Amphipoda) including descriptions of two new species. Steenstrupia 27(1): 83–136.

- Jaume D, Sorbe JC (2001) A new bathyal amphipod from the Bay of Biscay: *Carangolia barnardi* sp. nov. (Gammaridea: Urothoidae). Journal of Marine Biological Association United Kingdom 81: 49–59. https://doi.org/10.1017/S0025315401003393
- Jażdżewska AM, Corbari L, Driskell A, Frutos I, Havermans C, Hendrycks E, Hughes L, Lörz A-N, Stransky B, Tandberg AHS, Vader W, Brix S (2018) A genetic fingerprint of Amphipoda from Icelandic waters the baseline for further biodiversity and biogeography studies. In: Brix S, Lörz A-N, Stran-sky B, Svavarsson J (Eds) Icelandic marine Animals: Genetics and Ecology (IceAGE Amphipoda pro-ject). ZooKeys 731: 55–73. https://doi.org/10.3897/zookeys.731.19931.
- Jażdżewska A (2015) Kuril-Kamchatka deep sea revisited insights into the amphipod abyssal fauna. Deep-Sea Research II 111: 294–300. https://doi.org/10.1016/j.dsr2.2014.08.008
- Johansen PO, Vader W (2015) New and little known species of *Lepechinella* (Crustacea, Amphipoda, Lepechinellidae) and allied new genus *Lepesubchela* from the North Atlantic. European Journal of Taxonomy 127: 1–35. https://doi.org/10.5852/ejt.2015.127
- Just A (1978) Taxonomy, biology, and evolution of the circumarctic genus *Acanthonotozoma* (Amphipoda) with notes on *Panoploeopsis*. Acta Arctica 20: 1–140.
- Just J (1980) Amphipoda (Crustacea) of the Thule area, Nortwest Greenland: Faunistics and Taxonomy. Meddelelser om Gronland, Bioscience, 2: 1–63.
- Just J, Wilson GDF (2004) Revision of the *Paramunna* complex (Isopoda: Asellota: Paramunnidae). Invertebrate Systematics 18(4): 377–466. https://doi.org/10.1071/IS03027
- Karaman GS (1974) Revision of the family Pardaliscidae with diagnosis of genera, distribution of species and bibliography. Acta Adriatica, Institut za Oceanografiju I Ribarstvo 15(7): 3–46.
- Kim YH, Hendrycks EA, Lee KS (2011) The genus *Guernea* Chevreux, 1887 from Korean waters (Crustacea: Amphipoda: Dexaminidae). Zootaxa 3098: 1–25.
- Krapp-Schickel G (1982) Family Amphilochidae. In Ruffo S. (ed.) The Amphipoda of the Mediterranean. Monaco: Mémoires de l'Institut Océanographique 13: 70–93.
- Krapp-Schickel T (2005) Cressidae (Crustacea: Amphipoda) collected by the BIOFAR and BIOICE programmes near the Faroes and Iceland (N-Atlantic). Biofar proceedings, 150–166.
- Krapp-Schickel T (2011) New Antarctic stenothoids sensu lato (Amphipoda, Crustacea). European Journal of Taxonomy 2: 1–17
- Krapp-Schickel T (2018) *Leucothoe vaderotti*, a new Atlantic *Leucothoe* (Crustacea, Amphipoda) belonging to the "*spinicarpa*-clade" (Crustacea, Amphipoda). In: Brix S, Lörz A-N, Stransky B, Svavarsson J (Eds) Icelandic marine Animals: Genetics and Ecology (IceAGE Amphipoda project). ZooKeys 731: 135–144. https://doi.org/10.3897/zookeys.731.19813
- Krapp-Schickel T, Vader W (2015) Stenothoids living with or on other animals (Crustacea, Amphipoda). Zoosystematics and Evolution 91(2): 215–246. https://doi.org/10.3897/zse.91.5715
- Krøyer H (1842) Nye nordiske slaegter og arter af amfipodernes orden, henhorende til familien Gammarina. (Forelobigt uddrag af et storre arbejde). Naturhistorisk Tidsskrift 4: 141–166.
- Krøyer H (1845) Bidrag til Kundskab om Pycnogoniderne eller Søspindlerne. Naturhistorisk Tidsskrift, Kjøbenhavn (2) 1: 90–139.
- Laetz E, Coleman CO, Christa G, Wägele H (2013) Behavioural interactions between *Tritaeta gibbosa* (Crustacea, Amphipoda) and *Ocnus planci* (Echinodermata, Holothuroidea). Vie et Milieu Life and Environment 63: 105–117.

- Lagardère JP (1977) Recherches sur la distribution verticale et sur l'alimentation des Crustacés Décapodes benthiques de la pente continentale du golfe de Gascogne. Analyse des groupements carcinologiques. Bulletin du Centre d'Etudes et de Recherches Scientifiques, Biarritz 11: 367–440.
- Laubitz DR (1977) A revision of the genera *Dulichia* Krøyer and *Paradulichia* Boeck (Amphipoda, Podoceridae). Canadian Journal of Zoology 55(6): 942–982. https://doi.org/10.1139/z77-123
- Laubitz DR (1979) Phylogenetic relationships of the Podoceridae (Amphipoda, Gammaridea). Bulletin of the Biological Society of Washington 3: 144–152.
- Laubitz D, Sorbe JC (1996) Deep-water caprellids (Amphipoda: Caprellidea) from the Bay of Biscay: a new species and a new locality record. Journal of Crustacean Biology 16: 626–632. https://doi.org/10.2307/1548754
- Laval P (1980) Hyperiid amphipods as crustacean parasitoids associated with gelatinous plankton. Oceanography and Marine Biology, Annual Review 18: 11–56.
- Leach WE (1814) Crustaceology. Brewster's Edinburgh Encyclopaedia 7: 383–437.
- Leaché AD, Koo MS, Spencer CL, Papenfuss TJ, Fisher RN, McGuire JA (2009) Quantifying ecological, morphological, and genetic variation to delimit species in the coast horned lizard species complex (*Phrynosoma*). Proceedings of the National Academy of Sciences 106(30): 12418–12423. https://doi.org/10.1073/pnas.0906380106
- Ledoyer M (1986) Crustacés Amphipodes Gammariens. Familles des Haustoriidae à Vitjazianidae. Faune de Madagascar 59(2): 599–1112. [figs 227–415]
- Lilljeborg W (1865) Bidrag till kännedomen om underfamiljen Lysianassina inom underordningen Amphipoda bland kräftdjuren. Nova Acta Regiae Societatis Scientarum Upsaliensis, Ser. 3.
- Lincoln RJ (1979) British Marine Amphipoda: Gammaridea. British Museum (Natural History), London, No 818, 658 pp. [280 figs]
- Lörz AN, Bamber RN (2010) Peracarid assemblages of benthic soft sediments around Moreton Island, Queensland. In: Davie PJF, Phillips JA (Eds) Proceedings of the Thirteenth International Marine Biological Workshop, Nature 54(3): 385–399.
- Lörz A-N, Tandberg AHS, Willassen E, Driskell A (2018) *Rhachotropis* (Eusiroidea, Amphipoda) from the North East Atlantic. In: Brix S, Lörz A-N, Stransky B, Svavarsson J (Eds) Icelandic marine Animals: Genetics and Ecology (IceAGE Amphipoda project). ZooKeys 731: 75–101. https://doi.org/10.3897/zookeys.731.19814
- Lowry J (2006) New families and subfamilies of amphipod crustaceans. Zootaxa 1254: 1–28.
- Lowry JK, Azman BAR (2008) A new genus and species of cyproideid amphipod associated with unstalked crinoids on the Great Barrier Reef, Australia. Zootaxa 1760: 59–68.
- Lowry JK, Myers AA (2017) A phylogeny and classification of the Amphipoda with the establishment of the new order Ingolfiellida (Crustacean: Peracarida). Zootaxa 4265(1): 1–89. https://doi.org/10.11646/zootaxa.4265.1.1
- Lowry JK, Stoddart H (1983) The shallow-water gammaridean Amphipoda of the subantarctic islands of New Zealand and Australia: Lysianassoidea. Journal of the Royal Society of New Zealand 13: 279–394. https://doi.org/10.1080/03036758.1983.10420804
- Lowry JK, Stoddart HE (2003) Crustacea: Malacostraca: Peracarida: Amphipoda, Cumacea, Mysidacea. In: Beesley PL, Houston WWK (Eds) Zoological Catalogue of Australia (Vol 19.2B). CSIRO Publishing, Melbourne, 531 pp.

- Martin JW, Pettit G (1998) *Caprella bathytatos* new species (Crustacea, Amphipoda, Caprellidae), from the mouthparts of the crab *Macroregonia macrochira*, Sakai (Brachyura, Majidae) in the vicinity of deep-sea hydrothermal vents off British Columbia. Bulletin of Marine Science 63(1): 189–198.
- Mattson S, Cedhagen T (1989) Aspects of the behaviour and ecology of *Dyopedos monacanthus* (Metzger) and *D. porrectus* Bate, with comparative notes on *Dulichia tuberculata* Boeck (Crustacea: Amphipoda: Podoceridae). Journal of Experimental Marine Biology and Ecology 127: 253–272. https://doi.org/10.1016/0022-0981(89)90078-6
- McCloskey LR (1970) A new species of *Dulichia* (Amphipoda, Podoceridae) commensal with a sea urchin. Pacific Science 24: 90–98.
- Meißner K, Brenke N, Svavarsson J (2014) Benthic habitats around Iceland investigated during IceAGE expeditions. Polish Polar Research 35(2): 177–202. https://doi.org/10.2478/popore-2014-0016
- Metzger A (1875) Zoologische Ergebnisse der Nordseefahrt. 10. Crustaceen aus den Ordnungen Edriophthalmata und Podophthalmata. Jahresbericht der Commission zur Wissen schaftlichen Untersuchung der Deutschen Meere in Kiel 2(3): 277–310.
- Meyer-Rochow VB, Stephan H, Moro SD (1991) Morphological and anatomical observations on the hairy eyes of males and females of the marine amphipod *Dulichia porrecta* (Crustacea, Amphipoda, Podoceridae). Italian Journal of Zoology 58(1): 59–69.
- Miers EJ (1881) On a small collection of Crustacea and Pycnogonida from Franz-Josef Land, collected by B. Leigh Smith, Esq. Annals and Magazine of Natural History, (series 5) 7: 45–51.
- Milne Edwards H (1830). Extrait de recherches pour servir à l'histoire naturelle des crustacés amphipodes. 1–48.
- Miskov-Nodland K, Buhl-Mortensen L, Høisæter T (1999) Has there been a fauna change in the Skagerrak? A comparison of the present amphipod fauna with observations from 1933/37. Sarsia 84: 137–155. https://doi.org/10.1080/00364827.1999.10420441
- Montagu G (1813) Descriptions of several new or rare animals, principally marine, discovered on the south coast of Devonshire. Transactions of the Linnean Society of London 11: 1–26. [pls 21–25] https://doi.org/10.1111/j.1096-3642.1813.tb00035.x
- Moore PG (1981) A functional interpretation of coxal morphology in *Epimeria cornigera* (Crustacea: Amphipoda: Paramphithoidae) Journal of the Marine Biological Association of the United Kingdom 61(3): 749–757. https://doi.org/10.1017/S0025315400048189
- Moore PG, Earll R (1985) Sediment "whips": amphipod artefacts from the rocky sublittoral in Britain. Journal of Experimental Marine Biology and Ecology 90(2): 165–170. https://doi.org/10.1016/0022-0981(85)90117-0
- Myers AA (1985) Shallow water, coral reef and mangrove Amphipoda (Gammaridea) of Fiji. Records of the Australian Museum, Supplement 5: 1–143. https://doi.org/10.3853/j.0812-7387.5.1985.99
- Myers AA (1998) New and little known Corophioidea (Amphipoda: Gammaridea) from Faroese and Icelandic waters. Journal of the Marine Biological Association of the United Kingdom 78: 211–222. https://doi.org/10.1017/S0025315400040030
- Myers AA, Lowry JK (2003) A phylogeny and a new classification of the Corophiidea Leach, 1814 (Amphipoda). Journal of Crustacean Biology 23: 443–485. https://doi.org/10.1163/20021975-99990353

- Negoescu I, Svavarsson J (1997) Anthurideans (Crustacea, Isopoda) from the North Atlanticand the Arctic Ocean. Sarsia 82: 159–202. https://doi.org/10.1080/00364827.1997.10413650
- Norman AM (1867) Report on the Crustacea. Natural History Transactions of Northumberland and Durham 1: 12–29.
- Norman AM (1868) On Crustacea Amphipoda new to science or to Britain. Annals and Magazine of Natural History 4(2): 411–421. https://doi.org/10.1080/00222936808695843
- Norman AM (1869) Shetland final dredging report.- Part II. On the Crustacea, Tunicata, Polyzoa, Echinodermata, Actinozoa, Hydrozoa, and Porifera. Report of the thirty-eighth meeting of the British Association for the advancement of Science 1868: 247–336.
- Norman AM (1889) Notes on British Amphipoda I *Megaluropus*, n. g., and some Oediceridae. Annals and Magazine of Natural History (ser 6) 3: 445–460. [pls. 18–20]
- Olabarria C (2006) Faunal change and bathymetric diversity gradient in deep-sea prosobranchs from northeastern Atlantic. Biodiversity and Conservation 15: 3685–3702. https://doi.org/10.1007/s10531-005-1344-9
- Oliver JS, Oakden JM, Slattery PN (1982) Phoxocephalid amphipod crustaceans as predators on larvae and juveniles in marine soft-bottom communities. Marine Ecology Progress Series 7: 179–184. https://doi.org/10.3354/meps007179
- Oliver JS, Slattery PN (1985) Effects of crustacean predators on species composition and population structure of soft-bodied infauna from McMurdo Sound, Antarctica. Ophelia 24: 155–175. https://doi.org/10.1080/00785326.1985.10429725
- Ortiz M, Lalana R, Sánchez-Díaz A (2000) Una nueva especie de anfípodo espongícola del género *Hoplopheonoides* Shoemaker, 1956 (Gammaridea, Cyproideidae) de Cuba. Avicennia 12(13): 63–68.
- Ostmann A, Schnurr S, Martínez Arbizu P (2014) Marine environment around Iceland: hydrography, sediments and first predictive models of Icelandic deep-sea sediment characteristics. Polish Polar Research 35(2): 151–176. https://doi.org/10.2478/popore-2014-0021
- Padial JM, Miralles A, De La Riva I, Vences M (2010) The integrative future of taxonomy. Frontiers in Zoology 7: 1–16. https://doi.org/10.1186/1742-9994-7-16
- Palerud R, Vader W (1991) Marine Amphipoda Gammaridea in North-East Atlantic and Norwegian Arctic. TROMURA, Naturvitenskap 68: 1–97.
- Paterson GLJ, Lambshead PJD (1995) Bathymetric patterns of polychaete diversity in the Rockall Trough, northeast Atlantic. Deep Sea Research Part I 42(7): 1199–1214. https://doi.org/10.1016/0967-0637(95)00041-4
- Peart RA (2018) Ampeliscidae (Crustacea, Amphipoda) from the IceAGE expeditions. In: Brix S, Lörz A-N, Stransky B, Svavarsson J (Eds) Icelandic marine Animals: Genetics and Ecology (IceAGE Am-phipoda project). ZooKeys 731: 145–173. https://doi.org/10.3897/ zookeys.731.19948
- Pirlot JM (1934) Les amphipodes de l'expédition du Siboga. Deuxième partie. Les amphipodes gammarides II. Les amphipodes de la mer profonde 2. (Hyperiopsidae, Pardaliscidae, Astyridae nov. fam., Tironidae, Calliopiidae, Paramphithoidae, Amathillopsidae nov. fam., Eusiridae, Gammaridae, Aoridae, Photidae, Ampithoidae, Jassidae). Siboga-Expeditie, Monographie 33d: 167–235.

- Premke K, Muyakshin S, Klages M, Wegner J (2003) Evidence for long-range chemoreceptive tracking of food odour in deep-sea scavengers by scanning sonar data. Journal of Experimental Marine Biology and Ecology: 285–286, 283–284. https://doi.org/10.1016/S0022-0981(02)00533-6
- Raitt DS (1938) A collection of benthic Amphipoda from Icelandic waters and its relation to similar material from the North Sea. Proceedings of the Linnean Society of London 150: 95–98. https://doi.org/10.1111/j.1095-8312.1938.tb00155.x
- Ramirez-Llodra EZ, Brandt A, Danovaro R, De Mol B, Escobar E, German CR, Levin LA, Martinez Arbizu P, Menot L, Buhl-Mortensen P, Narayanaswamy BE, Smith CR, Tittensor DP, Tyler PA, Vanreusel A, Vecchione M (2010) Deep, diverse and definitely different: unique attributes of the world's largest ecosystem. Biogeosciences 7: 2851–2899. https://doi.org/10.5194/bg-7-2851-2010
- Rauschert M (1990) *Pseudodulichia*, eine neue Gattung der Podoceridae aus der Antarktis (Crustacea: Amphipoda: Gammaridea). Mitteilungen aus dem Zoologischen Museum in Berlin 66(2): 371–374. https://doi.org/10.1002/mmnz.19900660210
- Rex M (1981) Community structure in the deep-sea benthos. Annual Review of Ecology and Systematics 12(1): 331–53. https://doi.org/10.1146/annurev.es.12.110181.001555
- Riehl T, Brenke N, Brix S, Driskella A, Kaiser S, Brandt A (2014) Field and laboratory methods for DNA studies on deep-sea isopod crustaceans. Polish Polar Research 35(2): 203–224. https://doi.org/10.2478/popore-2014-0018
- Ross JC (1835) Marine invertebrate animals. In: Appendix to the narrative of a second voyage in search of a north-west passage and of residence in the arctic regions during the years 1829–1833 (Sir John Ross, captain). A.W. Webster, London, 81–150. [2 pls]
- Rothlisberg PC, Pearcy WG (1977) An epibenthic sampler used to study the ontogeny of vertical migration of *Pandalus jordani* (Decapoda, Caridea). Fisheries Bulletin 74(4): 994–997.
- Sars GO (1876) Prodromus descriptionis crustaceorum et pycnogonidarum, quae in expeditione Norvegica anno 1876, observavit. Archiv for Mathematik og Naturvidenskab 2: 227–271.
- Sars GO (1879) Crustacea et Pycnogonida nova in itinere 2do et 3tio expeditionis Norvegicae anno 1877 & 78 collecta (prodromus descriptionis). Archiv for Mathematik og Naturvidenskab 4: 427–476.
- Sars GO (1883) Oversigt af Norges Crustaceer med forelobige Bemaerkninger over de nye eller Mindre bekjendte Arter. I. (Podophthalmata-Cumacea-Isopoda-Amphipoda). Forhandlinger Vidensk absselskabs I Christiania 18: 124 pp. [6 pls]
- Sars GO (1890–95) Amphipoda. An Account of the Crustacea of Norway With Short Descriptions and Figures of All the Species 1: 1–711. [240 pls, 8 supplementary pls]
- Sars M (1858) Oversigt over de i den norsk-arctiske Region forekommende Krebsdyr. Christiana Videnskabs-Selskabs Forhandlinger 1858: 122–163.
- Schellenberg A (1926) Die Gammariden der Deutschen Sudpolar-Expedition 1901–1903. Deutsche Sudpolar-Expedition 1901–1903 18(10): 235–414.
- Scott T, Scott A (1893) On some new or rare Crustacea from Scotland. Annals and Magazine of Natural History, series 6(12): 237–246. [pls 11–13] https://doi.org/10.5962/bhl. title.38107

- Sites JW, Marshall JC (2004) Operational Criteria for Delimiting Species. Annual Review of Ecology, Evolution and Systematics 35: 199–227. https://doi.org/10.1146/annurev.ecolsys.35.112202.130128
- Sittrop DJ, Serejo CS, Souza-Filho JF, Senna AR (2015) New genera and species of Urothoidae (Amphipoda) from the Brazilian deep sea, with the re-assignment of *Pseudurothoe* and *Urothopsis* to Phoxocephalopsidae. Journal of Natural History 49(9–10): 527–552. https://doi.org/10.1080/00222933.2014.953227
- Smith SI (1883) Review of the marine Crustacea of Labrador. Proceedings of the United States National Museum 6: 223–232. https://doi.org/10.5479/si.00963801.375.223
- Sorbe JC (1984) Contribution à la connaissance des peuplements suprabenthiques néritiques sud-Gascogne. Thèse Doctorat d'Etat, Université de Bordeaux 1, n° 798, 225 pp.
- Sorbe JC, Elizalde M (2014) Temporal changes in the structure of a slope suprabenthic community from the Bay of Biscay (NE Atlantic Ocean). Deep-Sea Research II 106: 179–191.
- Sorbe JC, Weber O (1995) Influence de la profondeur et des sédiments superficiels sur la structure des communautés suprabenthiques bathyales sud-Gascogne. Actas del IV Coloquio Internacional sobre Oceanografía del Golfo de Vizcaya, 183–194.
- Spence Bate CS (1857) British Amphipoda. Annals and Magazine of Natural History, series 2, 19: 271.
- Spence Bate CS (1862) Catalogue of the specimens of amphipodous Crustacea in the collections of the British Museum. Taylor & Francis, London, 399 pp.
- Stebbing TR (1885) VIII.—Description of a new English Amphipodous Crustacean. Journal of Natural History 15(85): 59–62. https://doi.org/10.1080/00222938509459296
- Stebbing TRR (1888) Report on the amphipoda collected by H.M.S. Challenger during the years 1873–1876. Report on the Scientific results of the Voyage of H.M.S. Challenger during the years 1873–76. Zoology 29: 1–1737.
- Stebbing TRR (1899) Revision of Amphipoda (continued). Annals and Magazine of Natural History (series 7) 4: 205–211.
- Stebbing TRR (1906) Amphipoda I: Gammaridea. Das Tierreich 21: 1–806.
- Stebbing TRR (1908) On two new species of northern Amphipoda. Journal of the Linnean Society of London, Zoology 30: 191–197, pls 27–28. https://doi.org/10.1111/j.1096-3642.1908.tb02133.x
- Stephensen K (1925) Crustacea Malacostraca. VI. The order Amphipoda, part 2. Gammaridea. The Danish Ingolf Expedition 3(9): 101–178.
- Stephensen K (1931) Crustacea Malacostraca. VII. (Amphipoda III). Danish Ingolf Expedition 3(11): 179–290. [figs. 54–81]
- Stephensen K (1933) The Godthaab Expedition, 1928. Amphipoda. Meddelelser om Grönland 79(7): 1–88. [figs. 1–33]
- Stephensen K (1938) The Amphipoda of N Norway and Spitsbergen with adjacent waters. Tromso Museums Skrifter 3(2): 141–278.
- Stephensen K (1940) Marine Amphipoda. The Zoology of Iceland 3(36): 1–111.
- Stephensen K (1944) Crustacea Malacostraca VIII: Amphipoda IV. Danish Ingolf Expedition 3(13): 1–51.

- Stimpson W (1853) Synopsis of the marine Invertebrata of Grand Manan: or the region about the mouth of the Bay of Fundy, New Brunswick (Vol. 50). Smithsonian Contributions to Knowledge 6: 1–66. [pls 1–3]
- Svavarsson J (1997) Diversity of isopods (Crustacea): new data from the Arctic and Atlantic Oceans. Biodiversity and Conservation 6: 1571–1579. https://doi.org/10.1023/A:1018322704940
- Svavarsson J, Stromberg JO, Brattegard T (1993) The deep-sea asellote (Isopoda, Crustacea) fauna of the Northern Seas: species composition, distributional patterns and origin. Journal of Biogeography 20(5): 537–555. https://doi.org/10.2307/2845725
- Tandberg AHS, Vader W (2018) On a new species of Amphilochus from deep and cold Atlantic wa-ters, with a note on the genus *Amphilochopsis* (Amphipoda, Gammaridea, Amphilochidae). In: Brix S, Lörz A-N, Stransky B, Svavarsson J (Eds) Icelandic marine Animals: Genetics and Ecology (IceAGE Amphipoda project). ZooKeys 731: 103–134. https://doi.org/10.3897/zookeys.731.19899.
- Thiel M (1997) Reproductive biology of an epibenthic amphipod (*Dyopedos monacanthus*) with extended parental care. Journal of the Marine Biological Association of the United Kingdom 77: 1059–1072. https://doi.org/10.1017/S0025315400038625
- Thiel M (1998) Population biology of *Dyopedos monacanthus* (Crustacea: Amphipoda) on estuarine soft-bottoms: importance of extended parental care and pelagic movements. Marine Biology 132: 209–221. https://doi.org/10.1007/s002270050387
- Thomas JD (1999) *Moolapheonoides utmas*, new species, from Coral Reefs in the Madang Lagoon, Papua New Guinea (Amphipoda, Cyproideidae). Bulletin of Marine Science 65(2): 515–521.
- Thurston MH (1980) Abyssal benthic Amphipoda (Crustacea) from the East Iceland Basin 2. Lepechinella and an allied new genus. Bulletin of the British Museum of Natural History (Zoology) 38(1): 69–87.
- Vader W (1984) Notes on Norwegian marine Amphipoda. 8. Amphipods found in association with sponges and tunicates. Fauna Norvegica, Series A 5: 16–21.
- Vader W (1995) *Liljeborgia* species (Amphipoda, Liljeborgiidae) as associates of hermit crabs. Polskie Archiwum Hydrobiologii 42(4): 517–525.
- Vader W, Brattegard T, Buhl-Mortensen L, Larsen KM (1997) Order Amphipoda, suborder Gammaridea (phylum Crustacea) – gammaridean amphipods. In: Brattegard T, Holthe T (Eds) Distribution of marine, benthic macro-organisms in Norway. Directorate of nature management report no. 1997–1: 191–213.
- Vader W, Tandberg AHS (2013) A survey of amphipods associated with molluscs. Crustaceana 86(7–8): 1038–1049. https://doi.org/10.1163/15685403-00003210
- Vader W, Tandberg AHS (2015) Amphipods as Associates of other Crustacea: A Survey. Journal of Crustacean Biology 35(4): 522–532. https://doi.org/10.1163/1937240X-00002343
- Vinogradov GM (1999a) Amphipoda. In: Boltovskoy D (Ed.) South Atlantic Zooplankton. Backhuys Publishers, Leiden, 1141–1240.
- Vinogradov GM (1999b) Deep-sea near-bottom swarms of pelagic amphipods Themisto: observations from submersibles. Sarsia 84: 465–467. https://doi.org/10.1080/00364827.19 99.10807352

- Walker AO (1904) Report on the Amphipoda collected by Professor Herdman, at Ceylon, in 1902. Report to the Government of Ceylon on the Pearl Oyster Fisheries of the Gulf of Manaar, with supplementary reports upon the marine biology of Ceylon. The Royal Society, London, Part II: 229–300. [8 pls]
- Weisshappel JBF (2000) Distribution and diversity of the hyperbenthic amphipod family Eusiridae in the different seas around the Greenland-Iceland-Faeroe-Ridge. Sarsia 85: 227–236. https://doi.org/10.1080/00364827.2000.10414575
- Weisshappel JBF (2001) Distribution and diversity of the hyperbenthic amphipod family Calliopiidae in the different seas around the Greenland-Iceland-Faeroe-Ridge. Sarsia 86: 143–151. https://doi.org/10.1080/00364827.2001.10420469
- Weisshappel JBF, Svavarsson J (1998) Benthic amphipods (Crustacea: Malacostraca) in Icelandic waters: diversity in relation to faunal patterns from shallow to intermediate deep Arctic and North Atlantic Oceans. Marine Biology 131: 133–143. https://doi.org/10.1007/s002270050304
- White KN (2011) A taxonomic review of the Leucothoidae (Crustacea: Amphipoda). Zootaxa 3078: 1–113.
- Wildish DJ, Peer D (1981) Tidal current speed and production of benthic macrofauna in the lower Bay of Fundy. Canadian Journal of Fisheries and Aquatic Sciences 40 (suppl. 1): 309–321. https://doi.org/10.1139/f83-292

## Supplementary material I

# Table 1. Samples used for present study.

Authors: Saskia Brix, Anne-Nina Lörz, Anna M. Jażdżewska, Lauren Hughes, Anne Helene S. Tandberg, Krzysztof Pabis, Bente Stransky, Traudl Krapp-Schickel, Jean-Claude Sorbe, Edward Hendrycks, Wim Vader, Inmaculada Frutos, Tammy Horton, Krzysztof Jażdżewski, Rachael Peart, Jan Beermann, Charles Oliver Coleman, Lene Buhl-Mortensen, Laure Corbari, Charlotte Havermans, Ramiro Tato, Anali Jimenez Campean Data type: occurence

Explanation note: Stations are organised according to the percentage of amphipods identified to the family level. Only the stations marked in green were used for primer analysis, while all were the basis for map preparation. Amphipod taxa are presented from the most to the least abundant in all samples.

Copyright notice: This dataset is made available under the Open Database License (http://opendatacommons.org/licenses/odbl/1.0/). The Open Database License (ODbL) is a license agreement intended to allow users to freely share, modify, and use this Dataset while maintaining this same freedom for others, provided that the original source and author(s) are credited.

Link: https://doi.org/10.3897/zookeys.731.19854.suppl1

### Supplementary material 2

# Table 2. BIOICE and IceAGE stations used for Primer analysis of Amphilochidae including information about species distribution/number of specimens per station.

Authors: Saskia Brix, Anne-Nina Lörz, Anna M. Jażdżewska, Lauren Hughes, Anne Helene S. Tandberg, Krzysztof Pabis, Bente Stransky, Traudl Krapp-Schickel, Jean-Claude Sorbe, Edward Hendrycks, Wim Vader, Inmaculada Frutos, Tammy Horton, Krzysztof Jażdżewski, Rachael Peart, Jan Beermann, Charles Oliver Coleman, Lene Buhl-Mortensen, Laure Corbari, Charlotte Havermans, Ramiro Tato, Anali Jimenez Campean Data type: occurence

Copyright notice: This dataset is made available under the Open Database License (http://opendatacommons.org/licenses/odbl/1.0/). The Open Database License (ODbL) is a license agreement intended to allow users to freely share, modify, and use this Dataset while maintaining this same freedom for others, provided that the original source and author(s) are credited.

Link: https://doi.org/10.3897/zookeys.731.19854.suppl2

## Supplementary material 3

# Table 3. IceAGE stations used for Primer analysis of Oedicerotidae including information about species distribution/number of specimens per station.

Authors: Saskia Brix, Anne-Nina Lörz, Anna M. Jażdżewska, Lauren Hughes, Anne Helene S. Tandberg, Krzysztof Pabis, Bente Stransky, Traudl Krapp-Schickel, Jean-Claude Sorbe, Edward Hendrycks, Wim Vader, Inmaculada Frutos, Tammy Horton, Krzysztof Jażdżewski, Rachael Peart, Jan Beermann, Charles Oliver Coleman, Lene Buhl-Mortensen, Laure Corbari, Charlotte Havermans, Ramiro Tato, Anali Jimenez Campean

Data type: occurence

Copyright notice: This dataset is made available under the Open Database License (http://opendatacommons.org/licenses/odbl/1.0/). The Open Database License (ODbL) is a license agreement intended to allow users to freely share, modify, and use this Dataset while maintaining this same freedom for others, provided that the original source and author(s) are credited.

Link: https://doi.org/10.3897/zookeys.731.19854.suppl3