
#### Platelet Ice under Arctic Pack Ice in Winter



<sup>1</sup>Christian Katlein<sup>1\*</sup>, Volker Mohrholz<sup>2</sup>, Igor Sheikin<sup>3</sup>, Polona Itkin<sup>4</sup>, Dmitry V. Divine<sup>5</sup>, Julienne Stroeve<sup>6</sup>,<sup>7</sup>, Arttu Jutila<sup>1</sup>, Daniela Krampe<sup>1</sup>, Egor Shimanchuk<sup>3</sup>, Ian Raphael<sup>8</sup>, Benjamin Rabe<sup>1</sup>, Ivan Kuznetov<sup>1</sup>, Maria Mallet<sup>1</sup>, Hailong Liu<sup>9</sup>, Mario Hoppmann<sup>1</sup>, Ying-Chih Fang<sup>1</sup>, Adela Dumitrascu<sup>10</sup>, Stefanie Arndt<sup>1</sup>, Philipp Anhaus<sup>1</sup>, Marcel Nicolaus<sup>1</sup>, Ilkka Matero<sup>1</sup>, Marc Oggier<sup>11</sup>, Hajo Eicken<sup>11</sup>, Christian Haas<sup>1</sup>

<sup>1</sup>Alfred-Wegener-Institut Helmholtz-Zentrum für Polar- und Meeresforschung, Bremerhaven, Germany, for other affiliations see author info



PRESENTED AT:



#### **SUMMARY**

- First comprehensive observation of wintertime sub-ice platelet layers in the Arctic
- Substantial supercooling in the surface mixed layer
- Widespread, yet overlooked feature of winter sea ice growth

For details check out the pre-recorded talk (https://www.youtube.com/watch?v=eVkCCe-uenk&feature=youtu.be&fs=1&modestbranding=1&rel=0&showinfo=0&fs=1&modestbranding=1&rel=0&showinfo=0) or our publication:

Katlein, C., Mohrholz, V., Sheikin, I., Itkin, P., Divine, D. V., Stroeve, J., et al. (2020). Platelet ice under Arctic pack ice in winter. Geophysical Researc Letters, 47, e2020GL088898. https://doi.org/10.1029/2020GL088898 (https://agupubs.onlinelibrary.wiley.com/doi/full/10.1029/2020GL088898)

# SPATIAL DISTRIBUTION

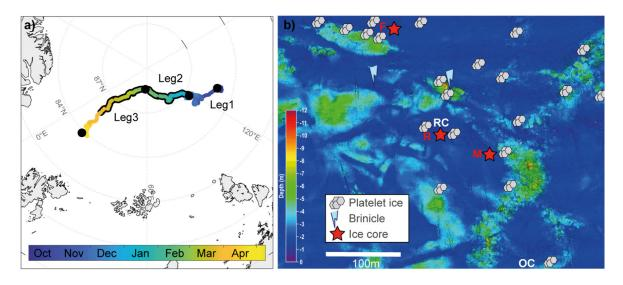


Fig. 1, left: A sub-ice platelet layer was observed between December 2019 and April 2020 in the central Arctic (black line); right: it was observed unde parts of the surveyed ice floe, both under level ice and at pressure ridges.

# **SUPERCOOLING**

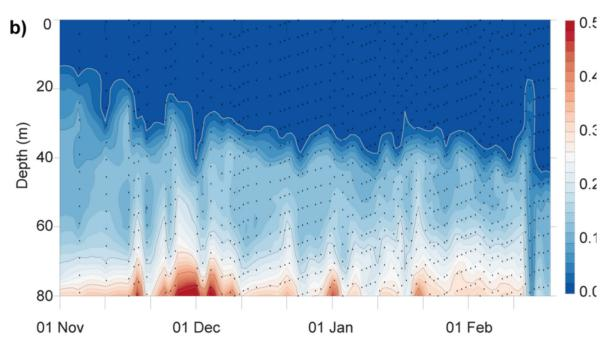


Fig. 2: From mid december onwards, the mixed layer was supercooled below the surface freezing point down to depths over 20m.

The exact process for supercooling remains unclear, but it is likely caused by excessive atmospheric cooling. Ice pump mechanisms and keel melting or be other possibile explanations.

# **TEMPORAL EVOLUTION**

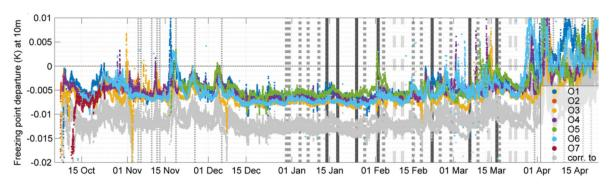


Fig. 3: Temporal evolution of freezing point departure in the vicinity (~50km) around the MOSAiC site. Vertical grey lines indicate the strength of Plat ice growth increasing from dotted to solid

- Formation due to consistently supercooled mixed layer
- Widespread feature detected over >50km distance

# HOW COULD IT BE OVERLOOKED?

No extensive regular under-ice investigations had been conducted in the Central Arctic during winters before MOSAiC. Only novel ROV technology deployed from the winter drift station allowed for this discovery.

In addition, the impact of platelet ice on the columnar texture can be very subtle and hard to detect. Thus it was likely often missed in ice core texture analysis.






Fig. 4: Horizontal and vertical thin sections of the ice core bottoms in four locations with confirmed platelet growth.







#### WHAT IS IT IMPORTANT FOR?

- Likely no big effect on sea ice mass balance (local effect)
- Process for pressure ridge consolidation
- Improved habitat for ice associated fauna




Fig. 5: Upward growing platelet ice in a cavity.



 $\textbf{Fig. 6} : Amphipod \ (white \ arrow) \ roaming \ the \ porous \ mesh \ of \ the \ sub-ice \ platelet \ layer.$ 

#### **AUTHOR INFORMATION**

Christian Katlein1\*, Volker Mohrholz2, Igor Sheikin3, Polona Itkin4, Dmitry V. Divine5, Julienne Stroeve6,7, Arttu Jutila1, Daniela Krampe1, Egor Shimanchuk3, Ian Raphael8, Benjamin Rabe1, Ivan Kuznetov1, Maria Mallet1, Hailong Liu9, Mario Hoppmann1, Ying-Chih Fang1, Adela Dumitrascu10, Stefanie Arndt1, Philipp Anhaus1, Marcel Nicolaus1, Ilkka Matero1, Marc Oggier11, Hajo Eicken11, Christian Haas1

- 1 Alfred-Wegener-Institut Helmholtz-Zentrum für Polar- und Meeresforschung, Bremerhaven, Germany,
- 2 Leibniz Institute for Baltic Sea Research, Rostock-Warnemünde, Germany,
- 3 Arctic and Antarctic Research Institute, St.Petersburg, Russia,
- 4 UiT University of Tromsø, Tromsø, Norway,
- 5 Norwegian Polar Institute, Tromsø, Norway,
- 6 University College of London, London, United Kingdom,
- 7 Center for Earth Observation Science, Department of Environment & Geography, University of Manitoba, Winnipeg, MB, Canada,
- 8 Thayer School of Engineering, Dartmouth College, Hanover NH, United States of America,
- 9 Shanghai Jiao Tong University, Shanghai, China,
- 10 University of Gothenburg, Gothenburg, Sweden,
- 11 International Arctic Research Center, University of Alaska Fairbanks, Fairbanks AK, United States of America

#### **ABSTRACT**

Platelet ice is a unique type of sea ice; its occurrence has numerous implications for physical and ecological systems. Mostly, platelet ice has been reported from the Antarctic where ice crystals grow in supercooled ice shelf water and accumulate below sea ice to form sub-ice platelet layers. In the Arctic however, platelet ice formation has only been sparsely documented so far. The associated formation processes and morphology differ significantly from the Antarctic, but currently remain poorly understood. Here, we present the first comprehensive, repeat in-situ observations of a decimeter thick sub-ice platelet layer under drifting pack ice of the Central Arctic in winter. Observations carried out with a remotely operated underwater vehicle (ROV) during the midwinter leg of the MOSAiC drift expedition provided clear evidence of the growth of platelet layers from supercooled water present in the ocean mixed layer. This process was observed under all ice types present during the surveys. Oceanographic data from autonomous observing platforms leads us to the conclusion that platelet ice formation is a widespread yet overlooked feature of Arctic winter sea ice growth.

# **REFERENCES**

Platelet Ice Under Arctic Pack Ice in Winter

agupubs.onlinelibrary.wiley.com