



Paradise melting away

Understanding the functioning of sea-ice ecosystems in times of rapid climate change

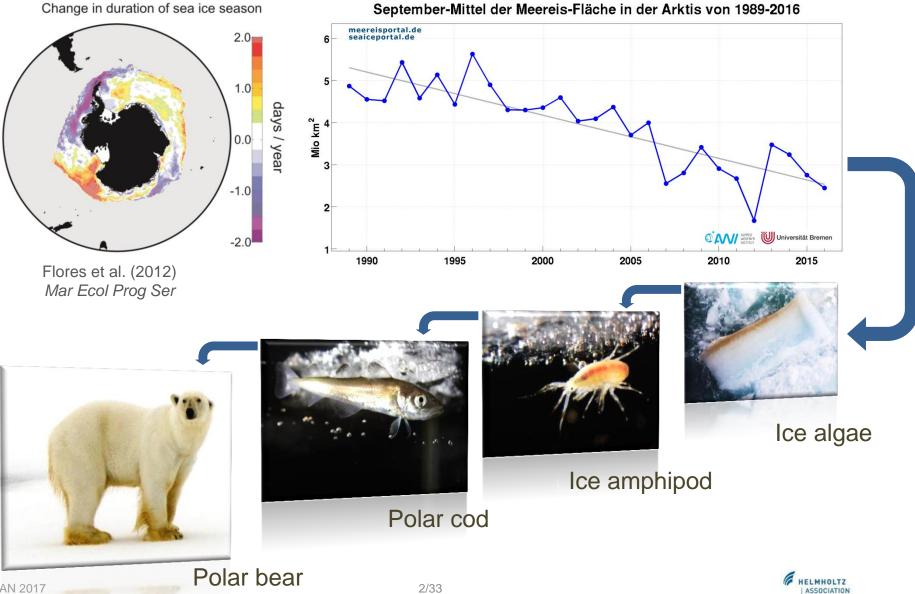
H. Flores, C. David, B. Lange, D. Kohlbach, J. Ehrlich, G. Castellani, M. Vortkamp,F. Schaafsma, J.A. van Franeker, M. Nicolaus, C. Katlein, M. Graeve, I. Peeken,K. Metfies, B. Rabe, B. Niehoff, M. Losch, T. Krumpen, C. Haas a.m.o.

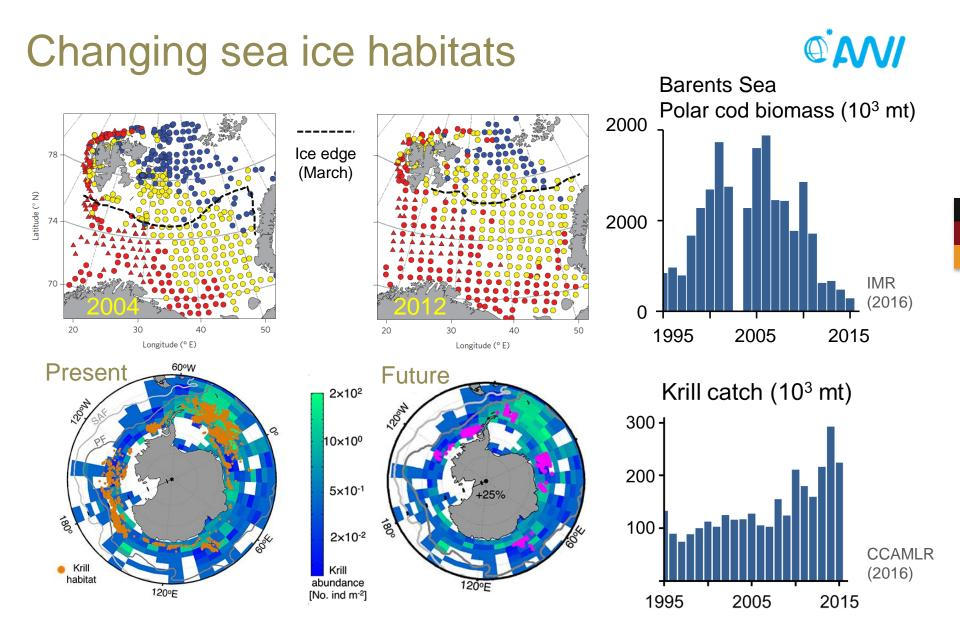




Changing sea ice habitats







Changing sea ice habitats













To provide (...) understanding of the (...) consequences of variation in sea ice cover for the hydro-, bio- and geosphere of the Arctic Ocean and beyond

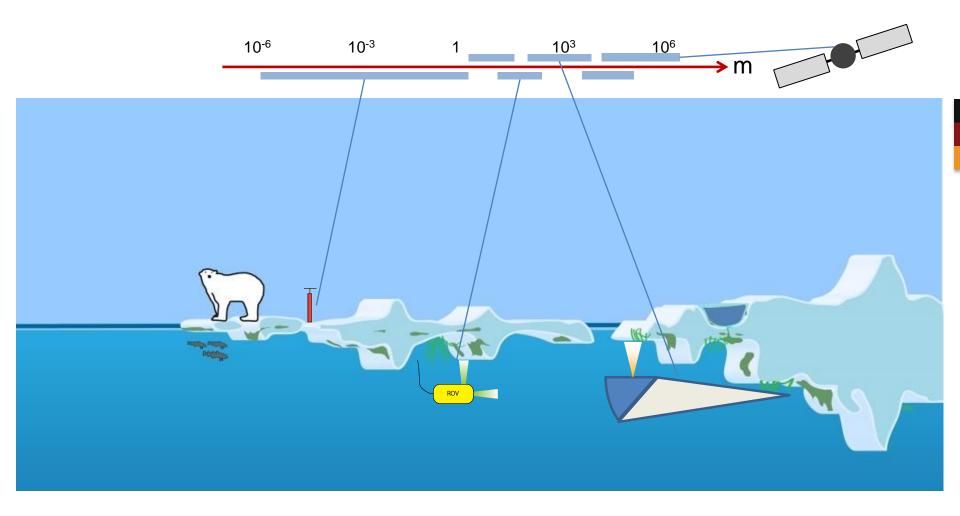
PACES II, WP 1.4 Mission statement





Scales of variability

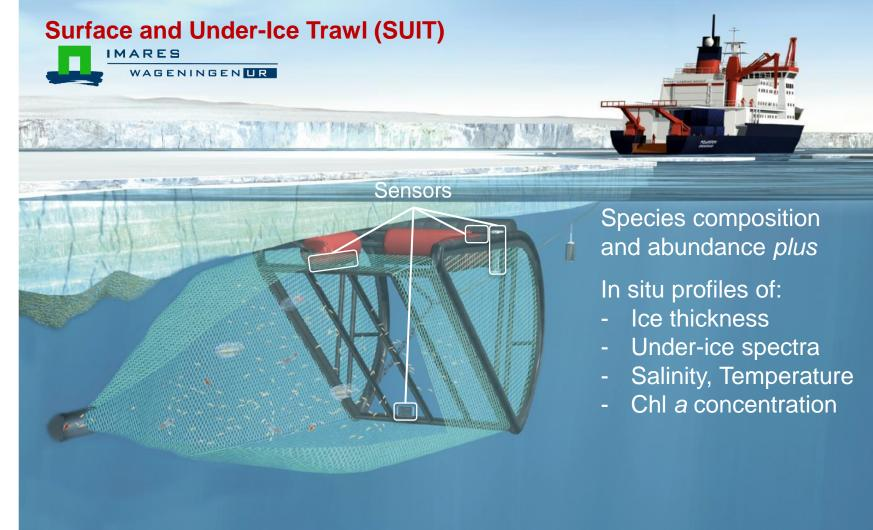






Bio-environmental sampling





Flores et al. (2012) PLoS ONE 7(2) e31775

Background graphic: GEO / Illuteam43

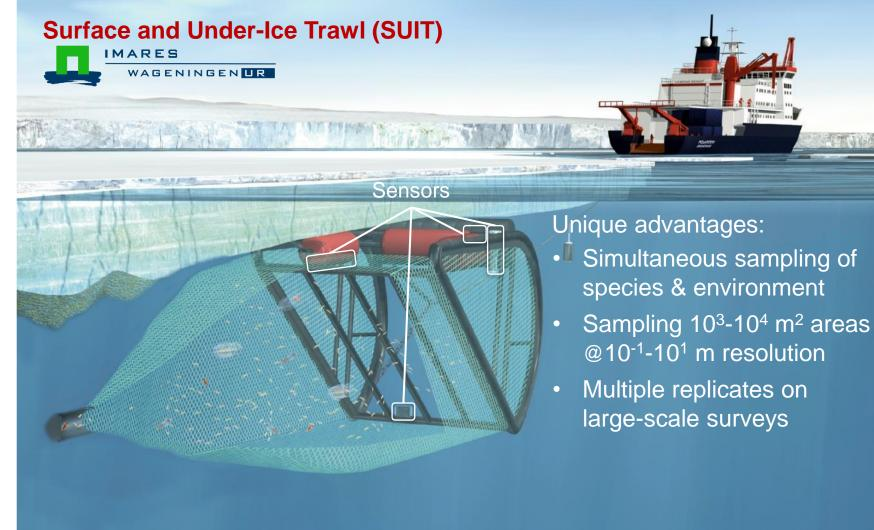
ELMHOLTZ

ASSOCIATION



Bio-environmental sampling





Flores et al. (2012) PLoS ONE 7(2) e31775

Background graphic: GEO / Illuteam43

ELMHOLTZ

ASSOCIATION

Under-ice fauna





Beroe sp.



Boreogadus saida





Eusirus microps



Calanus glacialis Clione limacina







Clione limacina antarctica







Aethotaxis mitopteryx







Salpa thompsoni

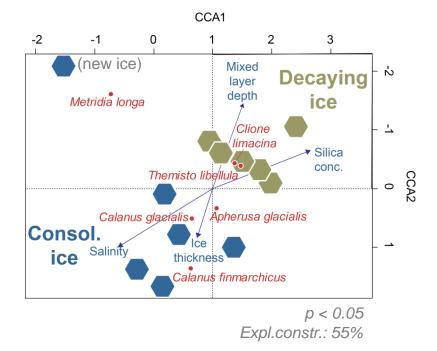
Tomopteris sp.

Photos: Carmen David, Christian Katlein, Jan Andries van Franeker, Julia Ehrlich, Hauke Flores

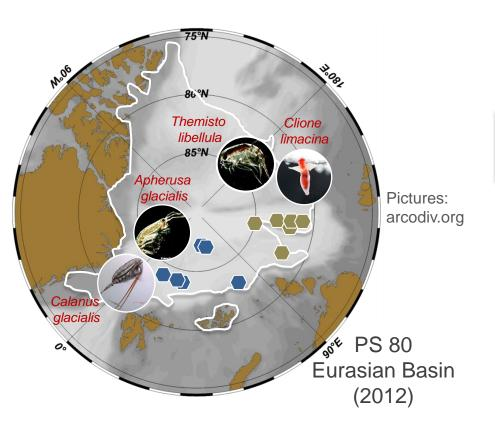
ARCTIC AND ANTARCTIC UNDER-ICE FAUNA

Community structure





Canonical Correspondence Analysis of under-ice community structure

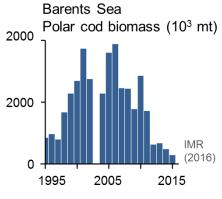


Flores et al. (in prep.) David et al. (2015) *Mar Ecol Prog Ser*



Arcodiv.org





 Stock size

 (Barents Sea)

 Mean:
 766,000 mt


 2015:
 148,000 mt





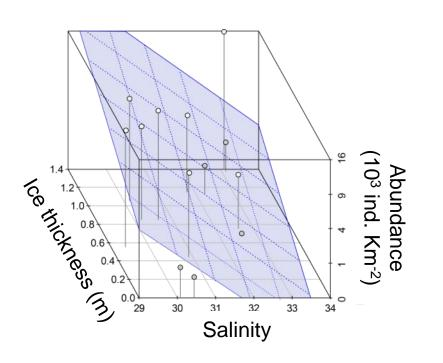
Prey Copepods amphipods Predators Seals seabirds

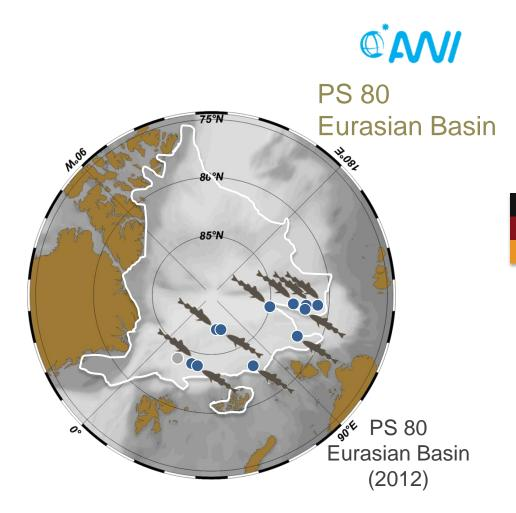
Human value Minor fishery Artisanal hunting



1st-year Polar cod Boreogadus saida







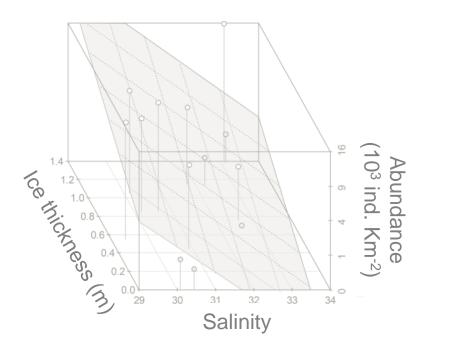
Generalized Linear Model

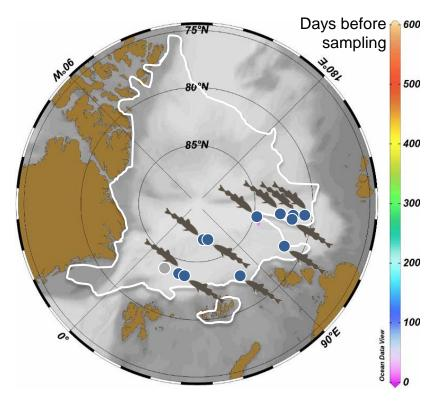
Polar cod abundance as a function of ice thickness and surface salinity

David et al. (2016) Polar Biol









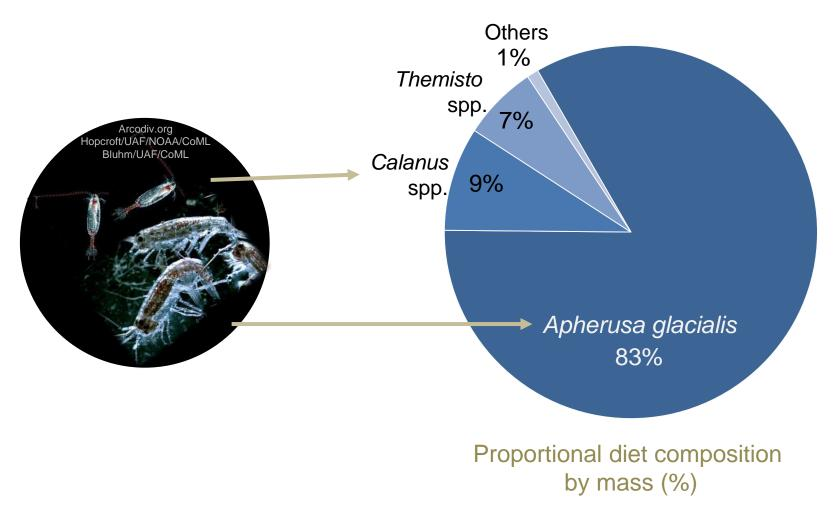
Generalized Linear Model Polar cod abundance as a function of ice thickness and surface salinity

Sea ice back-tracking

David et al. (2016) Polar Biol



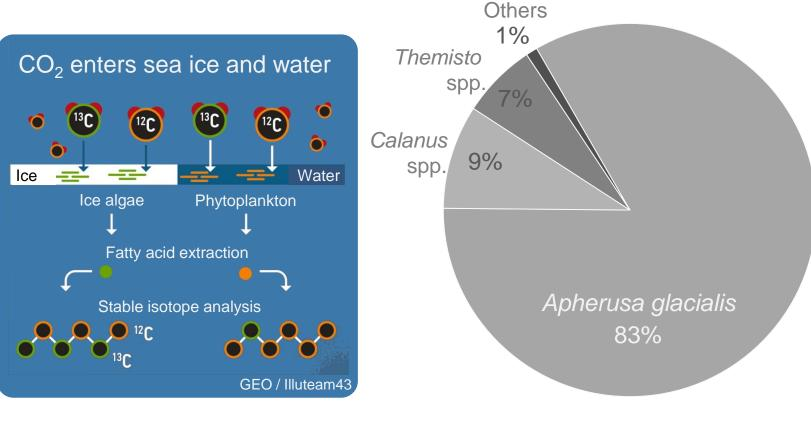
© NI



Kohlbach et al. (in review) Progr Oceanogr





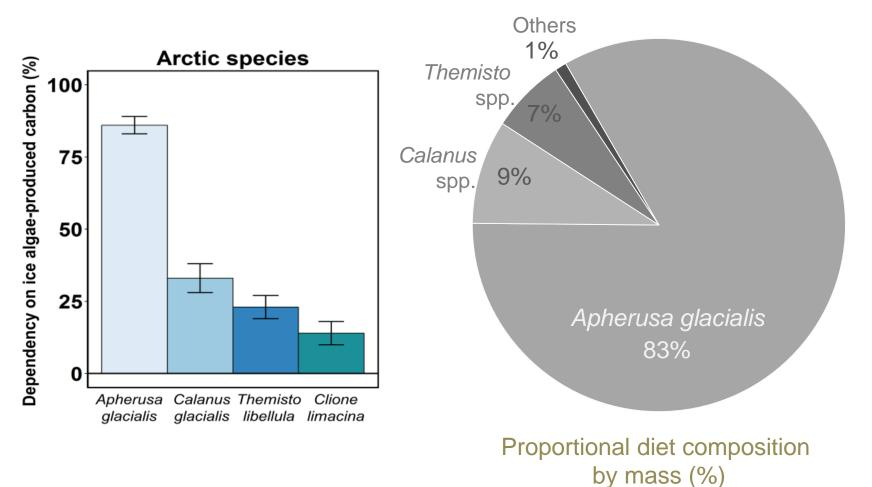


Proportional diet composition by mass (%)

Kohlbach et al. (in review) Progr Oceanogr



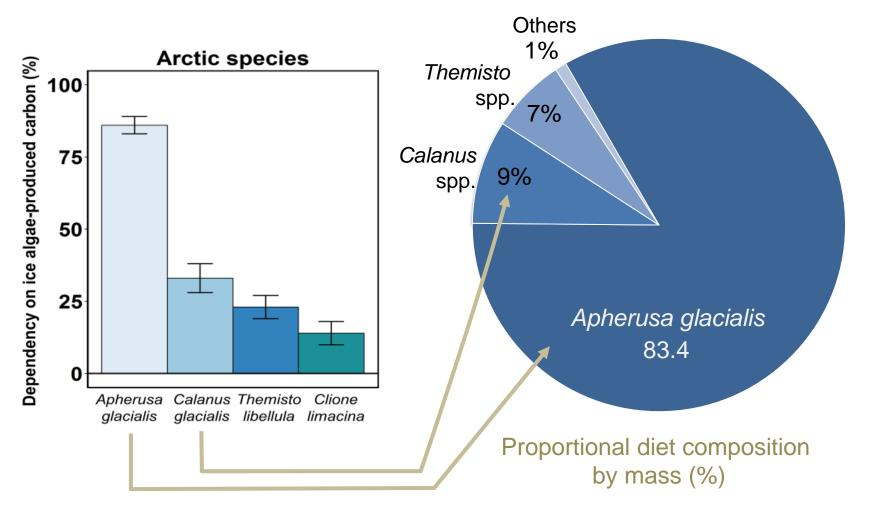




Kohlbach et al. (in review) *Progr Oceanogr* Kohlbach et al. (2016) *Limn Oceanogr*



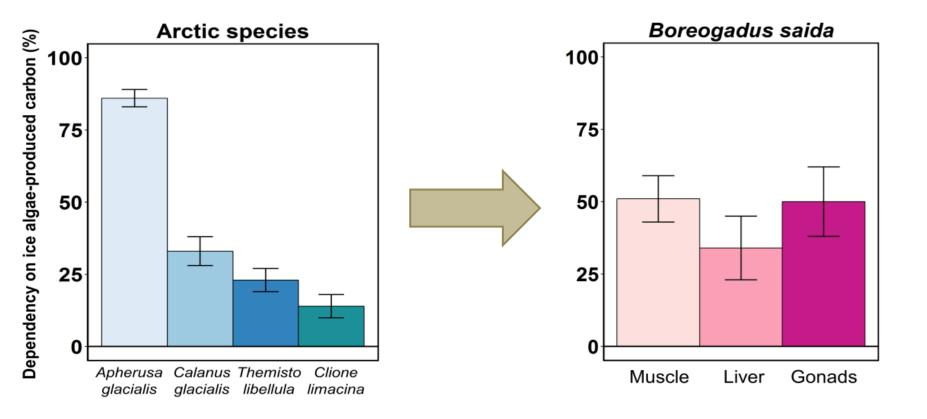




Kohlbach et al. (in review) *Progr Oceanogr* Kohlbach et al. (2016) *Limn Oceanogr*



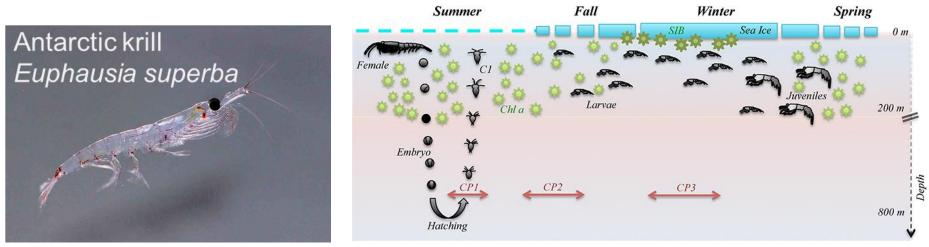




Kohlbach et al. (in review) *Progr Oceanogr* Kohlbach et al. (2016) *Limn Oceanogr*

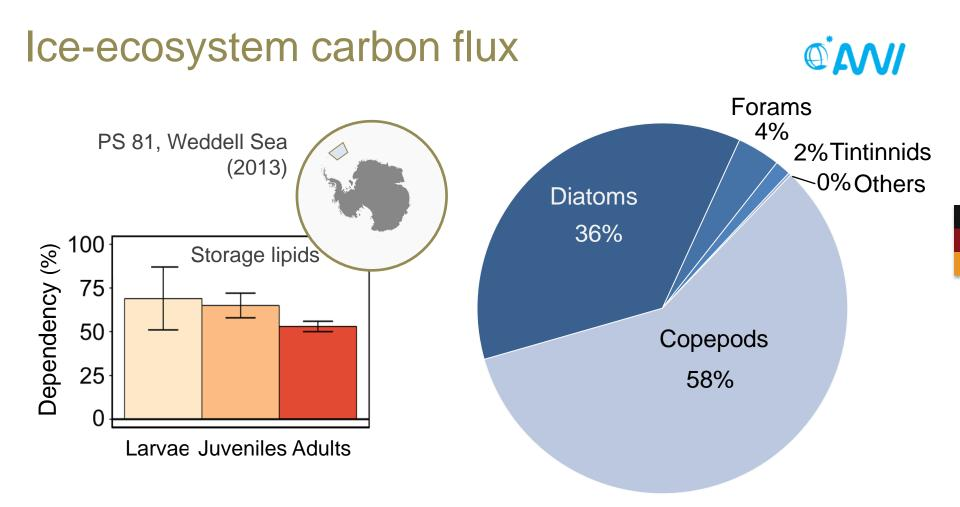






Pinones et al. (2017) Geoph Res Let

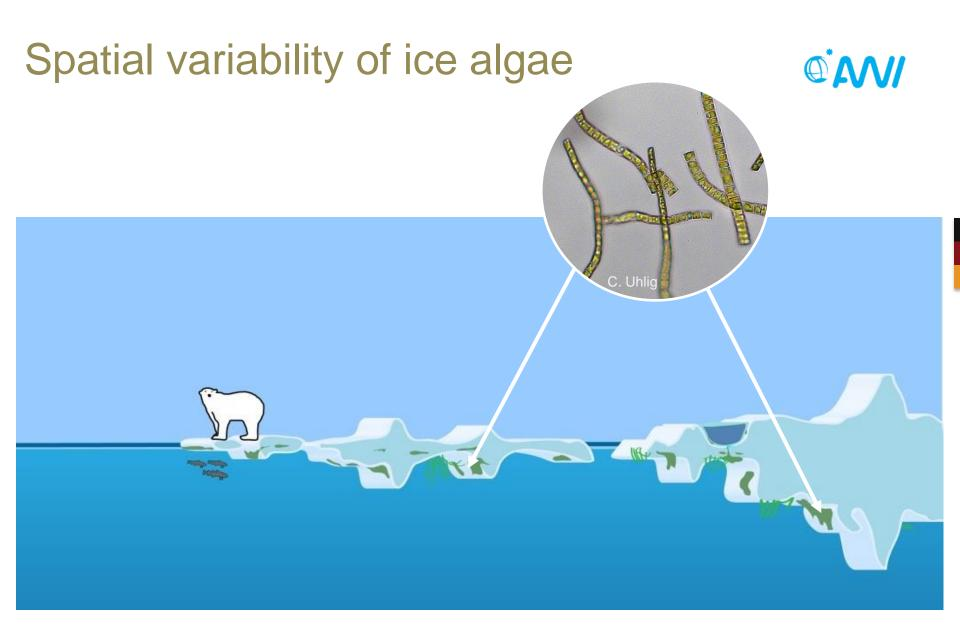




Dependency on ice algae-produced carbon in overwintering krill Proportional diet composition of Age-class 0 krill by volume (%)

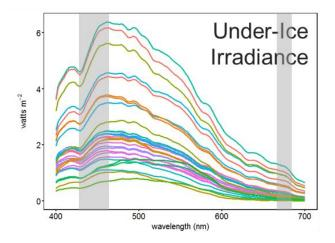
> Kohlbach et al. (in prep.) Schaafsma et al. (in prep)



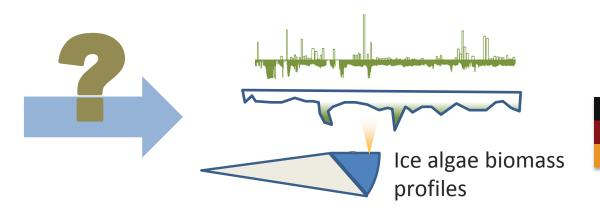












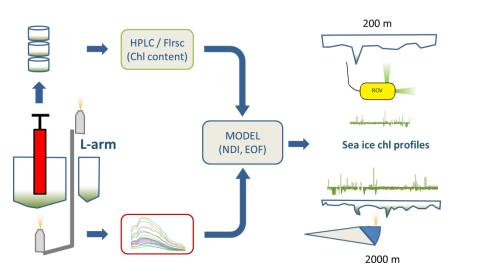
In our dataset:

High variability of environmental conditions, e.g.

- Snow
- Meltponds
- Weather
- Latitudinal &
- Seasonal change in light intensity







Bio-optical determination of chl *a* concentration in sea ice



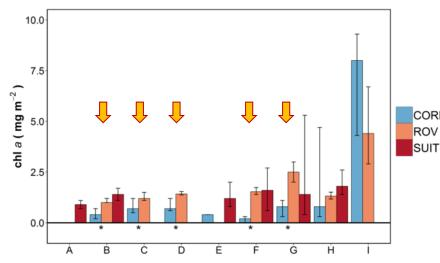
Lange et al. (2016) J Geoph Res Oc

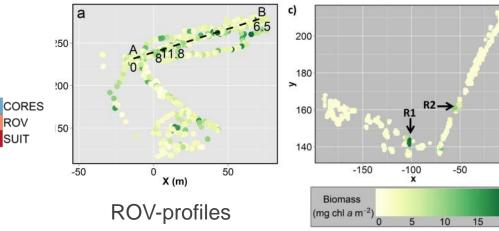


OM

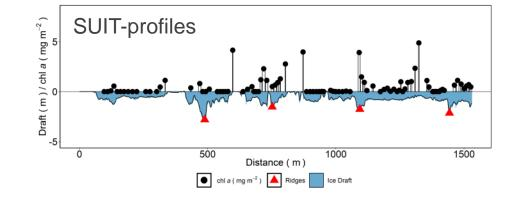


0







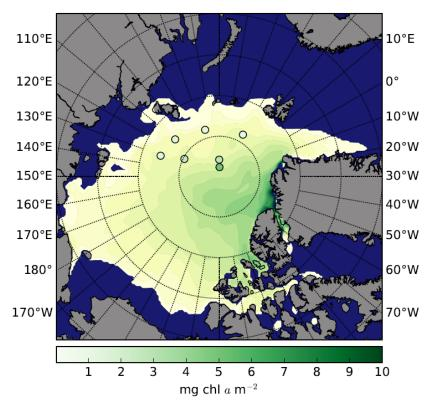


Lange et al. (2016) *J Geoph Res Oc* Lange et al. (in prep) Fernandez-Mendez et al. (2015) *Biogeosci*

Ice algae modeling



September 2012



MITgcm dynamic-thermodynamic sea ice model

Modelled processes:

- Nutrient supply
- algal growth
- Mortality
- melting

Ice algae biomass

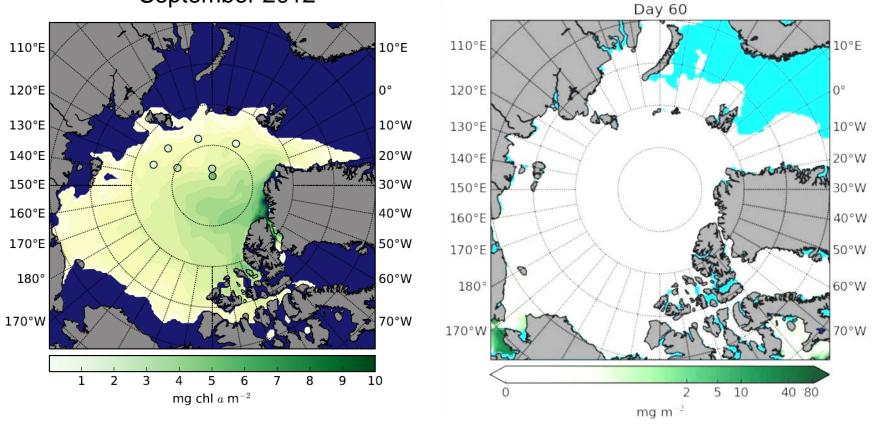
Castellani et al. (in prep.)



Ice algae modeling



September 2012



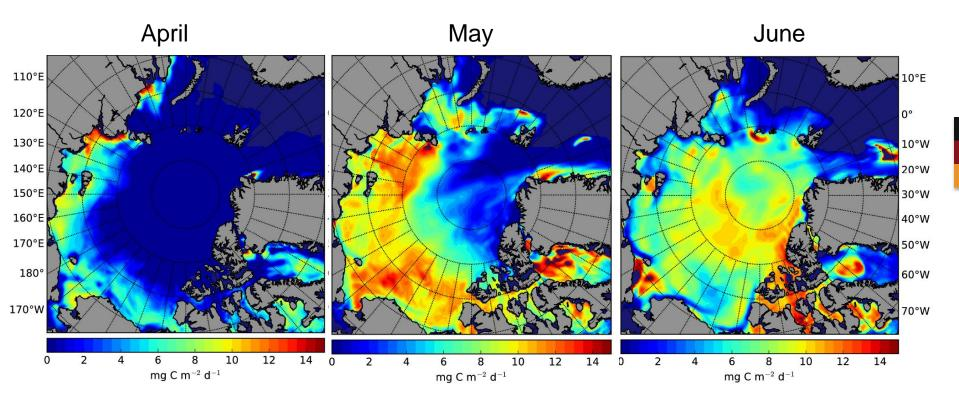
Ice algae biomass

Castellani et al. (in prep.)



Ice algae modeling





Net primary production

Castellani et al. (in prep.)



Achievements (Highlights)



First basin-scale survey of underice fauna and polar cod in the Arctic Ocean A new approach to estimate ice algae biomass from under-ice light spectra *Multi-scale comparisons of ice algae biomass* highlight importance of spatial variability

Large-scale quantification of the *dependency of Arctic underice fauna on ice algae-produced carbon*

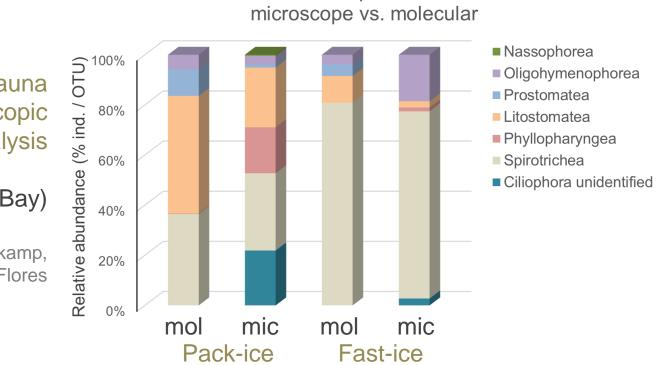
First quantification of the **dependency of Antarctic krill** on ice algaeproduced carbon A mechanistic, coupled **biophysical model of ice algae** growth and decay for the Arctic Ocean



AWI strategic goals:

- Arctic-wide estimate of primary production (PACES II)
- Drivers and impacts of change in Arctic and Antarctic sea ice
- Identify the contribution of ice algae to higher trophic levels
- Understanding sea ice as a habitat (AWI long-term strategy)



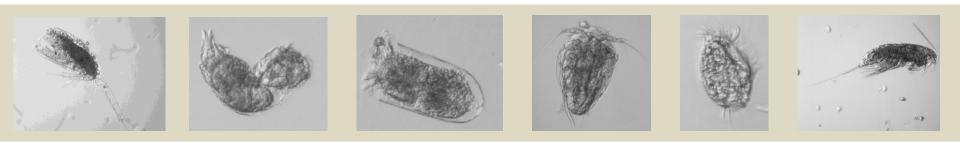


Ciliophora



(Weddell Sea & Atka Bay)

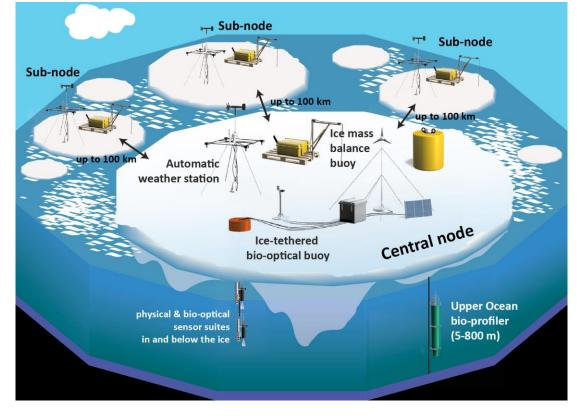
J. Ehrlich, S. Wietkamp, K. Metfies, A. Cornils, H. Flores







Multidisciplinary Ice-based Distributed Observatory



B. Rabe, M. Nicolaus, M. Hoppmann



TopAWI

S. Krägefsky, H. Flores, V. Strass, B. Niehoff, W.-J. van Apen a.m.o.







HELMHOLTZ

ASSOCIATION





An unsettling realization many of us came to at the end of 2016 is that (...) facts don't always matter (...)

We must speak for them (...) in a way in which they can be heard, questioned, understood, and accepted.

ASLO Public Policy Committee





The living ice



Thank you

Communicating Science



Education

- Thesis supervision
- Academic lectures
- Public lectures, workshops,...









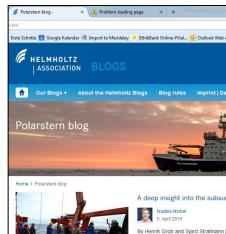
Outreach

- Magazines
- Newspapers
- Radio, TV
- (Expedition) blogs
- Books, exhibitions,
- arts, ...



n many of us came to at the end of 2016 is that (...) facts don't always matter (...) m (...) in a way in which they can be heard, questioned, understood, and accepted.

y Committee



Thank you





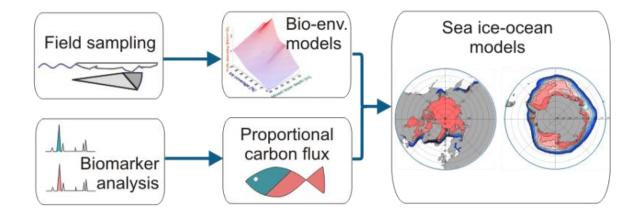






Iceflux in a nutshell















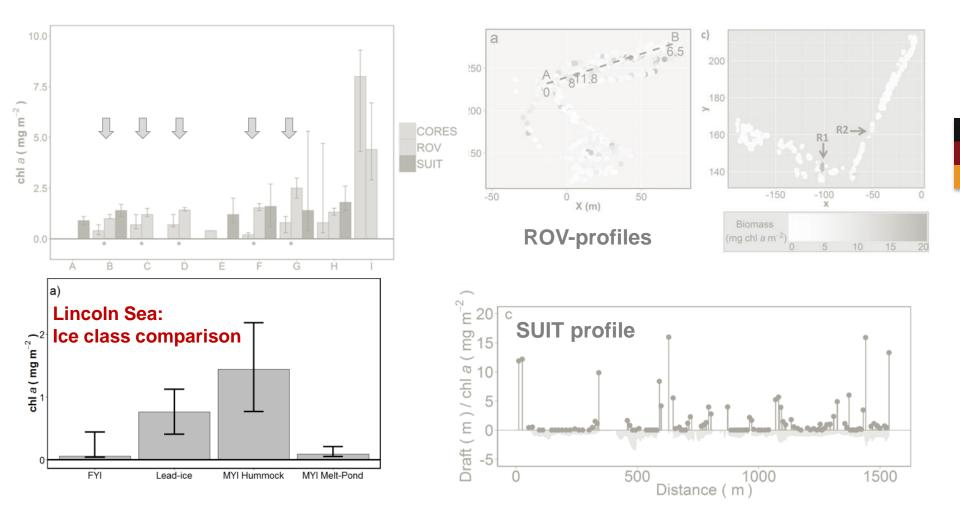




Long-term aim:

Extend AWI's legacy as a worldwide leading centre of sea ice biology and ecoloy





Lange et al. (2015) *PLoS ONE* Lange et al. (in review)





